

Published: March 20, 2020 3:29 pm

| Most | Impa | cted | Counties |
|------|------|------|-----------------|
| | | | |

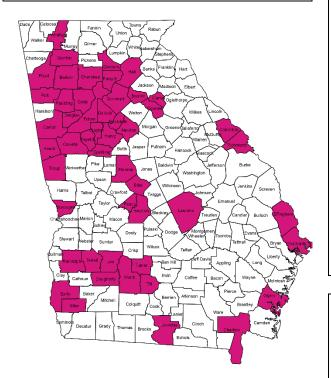
| Most Impacted Counties | | | |
|------------------------|-------|---------|------------|
| Counties | Cases | *Change | Fatalities |
| Fulton | 79 | +13 | 2 |
| Cobb | 45 | +8 | 1 |
| Bartow | 40 | +14 | 0 |
| Dougherty | 38 | +18 | 4 |
| DeKalb | 35 | +13 | 0 |
| Gwinnett | 20 | +8 | 0 |
| Cherokee | 13 | -4 | 0 |
| Fayette | 10 | +1 | 1 |
| Clarke | 9 | +1 | 0 |
| Clayton | 9 | +3 | 0 |
| Lee | 8 | +5 | 0 |
| Richmond | 7 | +5 | 0 |
| Carroll | 7 | +7 | 0 |
| Lowndes | 6 | 0 | 0 |
| Henry | 6 | +3 | 0 |
| Floyd | 6 | 0 | 2 |
| Hall | 5 | 0 | 0 |
| Coweta | 5 | +2 | 0 |
| Newton | 4 | +1 | 0 |
| Paulding | 3 | 0 | 0 |
| Gordon | 3 | -1 | 0 |
| Forsyth | 3 | 0 | 0 |
| Troup | 2 | 0 | 0 |
| Terrell | 2 | +2 | 0 |
| Glynn | 2 | 0 | 0 |
| Worth | 2 | +2 | 0 |
| Unknown | 24 | | |

Fatality numbers unavailable at the time of this report. Updated numbers will be reflected on tomorrow's report.

- * Change within the past 24 hours
- * Number in red indicates increase in cases

Changes in RED

Cumulative Cases Positives Fatalities Georgia 420 13 U.S. 14,631 210 World 266,082 11,153



COVID-19 cases positive counties: 50

Unknown counties have not yet been confirmed by DPH.

Situation Report # 005

Hot Topic

Relief Supplies Ordered

- 1. 1,450 Ventilators
- 2. 520,000 Surgical masks
- 3. 510,000 Pairs of surgical gloves
- 4. 295,000 Medical face shields
- 5. 260,000 Isolation gowns
- 6. 260,000 N95 masks
- 7. 25,000 Clean room bouffant (hair covers)
- 8. 25,000 Pairs of shoe covers
- 9. 25,000 Surgical gowns
- 10. 10,000 gallons of hand sanitizer from Old Fourth Distillery
- 11. 2,000 Tyvek suits
- 12. 1,000 Pairs of medical goggles
- 13. 13 Trailers for isolation site (with the 7 DPH bought we have 20 total)
- 14. 8 Tents for drive thru testing sites
- 15. 2 Aeroclave sanitizers These are used to disinfect and sanitize buildings the large unit can sanitize a high school gym in 15 minutes.
- 16. 1 Federal medical station

Reference

www.dph.georgia.gov www.gema.ga.gov www.cdc.gov www.coronavirus.gov www.gadoe.org

COVID-19 Hotline



Published: March 21, 2020 12:40 pm

Most Impacted Counties

| Most Impacted Counties | | | |
|------------------------|-------|---------|------------|
| Counties | Cases | *Change | Fatalities |
| Fulton | 92 | +13 | 2 |
| Bartow | 56 | +16 | 0 |
| Cobb | 49 | +4 | 1 |
| Dougherty | 46 | +8 | 6 |
| DeKalb | 37 | +2 | 0 |
| Gwinnett | 23 | +3 | 0 |
| Cherokee | 17 | +4 | 0 |
| Lee | 14 | +6 | 0 |
| Clayton | 11 | +2 | 0 |
| Clarke | 10 | +1 | 0 |
| Fayette | 9 | -1 | 1 |
| Richmond | 9 | +2 | 0 |
| Floyd | 8 | +2 | 2 |
| Carroll | 7 | 0 | 0 |
| Coweta | 7 | +2 | 0 |
| Lowndes | 7 | +1 | 0 |
| Hall | 6 | +1 | 0 |
| Henry | 6 | 0 | 0 |
| Newton | 4 | 0 | 0 |
| Forsyth | 3 | 0 | 0 |
| Gordon | 3 | 0 | 0 |
| Paulding | 3 | 0 | 0 |
| Polk | 3 | +1 | 0 |
| Troup | 3 | +1 | 0 |
| Baldwin | 2 | +2 | |
| Chatham | 2 | +1 | 0 |
| Unknown | 31 | +7 | |

Fatality numbers unavailable at the time of this report. Updated numbers will be reflected on tomorrow's report.

- * Change within the past 24 hours
- * Number in red indicates increase in cases

Changes in RED

Cumulative Cases Positives Fatalities Georgia 507 14 U.S. 19,931 275 World 287,239 11,921



COVID-19 cases positive counties: 55

Unknown counties have not yet been confirmed by DPH.

Situation Report # 006

Hot Topic?

Relief Supplies Ordered

- 1. 1,450 Ventilators
- 2. 520,000 Surgical masks
- 3. 510,000 Pairs of surgical gloves
- 4. 295,000 Medical face shields
- 5. 260,000 Isolation gowns
- 6. 260,000 N95 masks
- 7. 25,000 Clean room bouffant (hair covers)
- 8. 25,000 Pairs of shoe covers
- 9. 25,000 Surgical gowns
- 10. 10,000 gallons of hand sanitizer from Old Fourth Distillery
- 11. 2,000 Tyvek suits
- 12. 1,000 Pairs of medical goggles
- 13. 13 Trailers for isolation site (with the 7 DPH bought we have 20 total)
- 14. 8 Tents for drive thru testing sites
- 15. 2 Aeroclave sanitizers These are used to disinfect and sanitize buildings the large unit can sanitize a high school gym in 15 minutes.
- 16. 1 Federal medical station

Reference

www.dph.georgia.gov www.gema.ga.gov www.cdc.gov www.coronavirus.gov www.gadoe.org

COVID-19 Hotline

(844) 442-2681

COVID2019 SITREP-V4



Published:

Most Impacted Counties

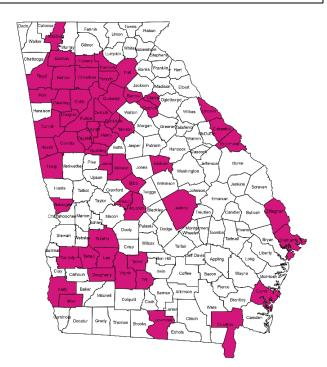
| | i impacted | | • |
|----------|------------|---------|------------|
| Counties | Cases | *Change | Fatalities |
| | | | |
| | | | |
| | | | |
| | | | |
| | | | |
| | | | |
| | | | |
| | | | |
| | | | |
| | | | |
| | | | |
| | | | |
| | | | |
| | | | |
| | | | |
| | | | · |
| | | | |
| | | | |
| | | | |
| | | | |
| | | | |
| | | | |
| | | | |

*Change within the past 24 hours Number in red indicates increase in cases

Changes in RED

Cumulative Cases

| | Positives | Fatalities |
|---------|-----------|------------|
| Georgia | | |
| U.S. | | |
| World | | |



COVID-19 cases positive counties:

*Based on patient county of residence when known

Situation Report #

Hot Topic

Access for Deaf and Hard of Hearing

GEMA/HS is working closely with the group All Hands On to provide critical information to the Deaf and Hard of Hearing Community in Georgia. A team of American Sign Language interpreters is embedded at the State Operations Center and is producing informational videos regarding COVID-19 in ASL that are broadcast across our social media platforms. They are also providing interpreting services for Governor's press conferences. Presidential Executive Order 13166 - "Improving Access to Services for Persons with Limited English Proficiency" requires meaningful access consistent with the fundamental mission of the agency. Georgia is in full compliance with this EO.

Fatality Statistics

Median age: 67

Median Age Range: **42-85 years**Sex: Male **11** Female **12**

Cases with pre-existing condition: 19 (3 unknown)

Reference

www.dph.georgia.gov www.gema.ga.gov www.cdc.gov www.coronavirus.gov

COVID-19 Hotline

(844) 442-2681

COVID2019 SITREP-V4



Published: March 23, 2020 1:01 pm

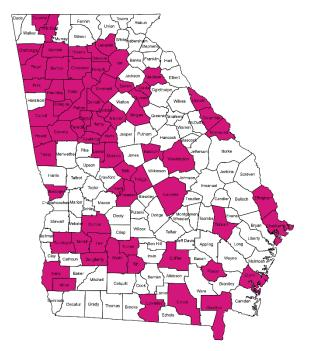
| Most Impacted Counties | | | |
|-------------------------------|-------|---------|------------|
| Counties | Cases | *Change | Fatalities |
| Fulton | 145 | +37 | 2 |
| Cobb | 79 | +18 | 5 |
| DeKalb | 75 | +30 | |
| Dougherty | 64 | +16 | 6 |
| Bartow | 61 | +4 | 1 |
| Gwinnett | 34 | +7 | 1 |
| Carroll | 21 | +7 | |
| Cherokee | 20 | +2 | |
| Clayton | 18 | +5 | 1 |
| Lee | 16 | 0 | |
| Clarke | 14 | +5 | |
| Richmond | 11 | +1 | |
| Fayette | 10 | +1 | 2 |
| Floyd | 10 | +1 | 1 |
| Hall | 10 | +1 | |
| Coweta | 9 | +1 | 2 |
| Henry | 9 | +2 | 1 |
| Lowndes | 8 | 0 | |
| Douglas | 7 | +3 | |
| Forsyth | 7 | +3 | |
| Gordon | 5 | +1 | |
| Paulding | 5 | +1 | |
| Chatham | 4 | 0 | |
| Glynn | 4 | +1 | |
| Unknown | 45 | +7 | |

^{*} Change within the past 24 hours

Number in red indicates increase in cases

Changes in RED

| Cumulative Cases | | | | |
|-------------------------|--------|-----|--|--|
| Positives Fatalities | | | | |
| Georgia | 772 | 25 | | |
| U.S. | 35,530 | 473 | | |
| World 354,677 15,436 | | | | |



COVID-19 cases positive counties: 67

Situation Report # 008

Hot Topic

Why are reporting numbers different?

In order for DPH to report a COVID-19 case or death, the case must be confirmed by the department through testing or postmortem examination. It is a necessary step in ensuring that the information released is accurate. The biggest current lag in reporting is providers receiving results and reporting them to the state, as the state does not directly receive many of the test results. Any private provider who orders a test receives the results and then must report them to the Department of Public Health since COVID-19 is now a reportable disease.

Fatality Statistics

Median age: 69

Age Range: **42-85 years**Sex: Male **12** Female: **13**

Cases with pre-existing condition: 20 (4 unknown)

Reference

www.dph.georgia.gov www.gema.ga.gov www.cdc.gov www.coronavirus.gov www.gadoe.org

COVID-19 Hotline

^{*}Based on patient county of residence when known



Published: March 24, 2020 1:06 pm

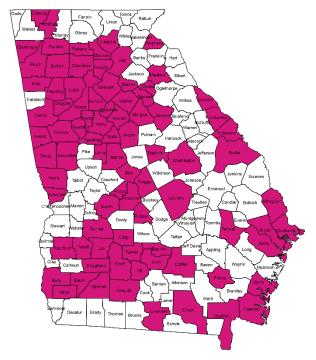
| Most Impacted Counties | | | |
|------------------------|-------|---------|------------|
| Counties | Cases | *Change | Fatalities |
| Fulton | 184 | +39 | 4 |
| DeKalb | 94 | +19 | |
| Dougherty | 90 | +26 | 5 |
| Cobb | 86 | +7 | 5 |
| Bartow | 75 | +14 | 1 |
| Gwinnett | 45 | +11 | 1 |
| Cherokee | 28 | +8 | |
| Carroll | 26 | +5 | |
| Clayton | 21 | +3 | 1 |
| Lee | 20 | +4 | 1 |
| Clarke | 16 | +2 | |
| Hall | 14 | +4 | |
| Henry | 13 | +4 | 1 |
| Fayette | 12 | +2 | 2 |
| Douglas | 11 | +4 | |
| Floyd | 11 | +1 | 1 |
| Lowndes | 11 | +3 | |
| Richmond | 11 | 0 | |
| Coweta | 10 | +1 | 2 |
| Forsyth | 8 | +1 | 1 |
| Polk | 8 | +4 | |
| Chatham | 7 | +3 | |
| Gordon | 7 | +2 | 1 |
| Rockdale | 7 | +3 | |
| Unknown | 81 | +36 | |

^{*} Change within the past 24 hours

Number in red indicates increase in cases

Changes in RED

| Cumulative Cases | | | | |
|-------------------------|---------|--------|--|--|
| Positives Fatalities | | | | |
| Georgia | 1,026 | 32 | | |
| U.S. 46,805 593 | | | | |
| World | 398,107 | 17,454 | | |



COVID-19 cases positive counties: 85

*Based on patient county of residence when known

Situation Report # 009

Hot Topic

Suspension of Service Cutoff by Utility Companies

In response to the loss of jobs and income during the COVID-19 pandemic, a number of Georgia utility companies, (light, gas, water, phone, etc.) have suspended disconnecting service due to nonpayment. To see if this applies to your provider, you may download a listing of companies currently providing this service on our website, https://gema.georgia.gov/ under Coronavirus Information.

Fatality Statistics

Median age: 68

Age Range: **33-95 years**Sex: Male **18** Female: **14**

Cases with pre-existing condition: 24 (7 unknown)

Reference

www.dph.georgia.gov www.gema.ga.gov www.cdc.gov www.coronavirus.gov www.gadoe.org

COVID-19 Hotline



Published: March 25, 2020 12:57 pm

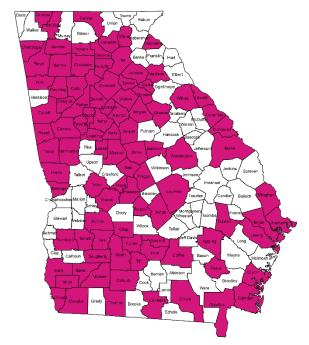
| Most Impacted Counties | | | |
|-------------------------------|-------|---------|------------|
| Counties | Cases | *Change | Fatalities |
| Fulton | 198 | +14 | 4 |
| DeKalb | 116 | +22 | |
| Dougherty | 109 | +19 | 7 |
| Cobb | 101 | +15 | 5 |
| Bartow | 78 | +3 | 1 |
| Gwinnett | 48 | +3 | 1 |
| Cherokee | 31 | +3 | |
| Carroll | 27 | +1 | |
| Lee | 25 | +5 | 3 |
| Clayton | 22 | +1 | 1 |
| Clarke | 19 | +3 | |
| Hall | 19 | +5 | |
| Douglas | 17 | +6 | 1 |
| Floyd | 14 | +3 | 1 |
| Fayette | 12 | 0 | 2 |
| Henry | 12 | -1 | 1 |
| Lowndes | 11 | 0 | |
| Coweta | 10 | 0 | 2 |
| Richmond | 10 | -1 | |
| Forsyth | 9 | +1 | 1 |
| Rockdale | 9 | +2 | 1 |
| Gordon | 8 | +1 | 1 |
| Polk | 8 | 0 | |
| Chatham | 7 | 0 | |
| Unknown | 153 | +72 | |

^{*} Change within the past 24 hours

Number in red indicates increase in cases

Changes in RED

| Cumulative Cases | | | | | |
|-------------------------|----------------------|--|--|--|--|
| Positives Fatalities | | | | | |
| Georgia 1,247 40 | | | | | |
| U.S. 55,568 809 | | | | | |
| World | World 441,187 19,784 | | | | |



COVID-19 cases positive counties: 96

Hospitalized: 394

Situation Report # 010

Hot Topic

Quarantine vs Isolation

While you may have heard these terms used interchangeably, they mean very different things. Quarantine is what happens when a person is not sick, who has **NOT** tested positive for the virus, separates hin/herself by staying home or sheltering in place.

When a person has tested positive for COVID-19, whether they are well or sick, but do not need to be hospitalized, is placed in isolation, or should isolate from other household members and not go out into the public for any reason.

Fatality Statistics

Median age: 67

Age Range: 33-99 years

Sex: Male 23 Female: 17

Cases with pre-existing condition: 27

(12 unknown)

Reference

www.dph.georgia.gov www.gema.ga.gov www.cdc.gov www.coronavirus.gov www.gadoe.org

COVID-19 Hotline

^{*}Based on patient county of residence when known



Published: March 26, 2020 1:24 pm

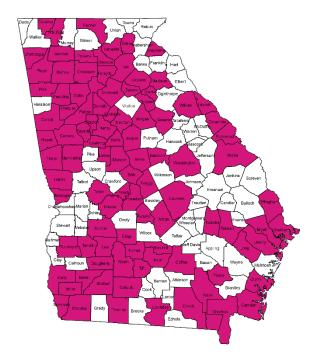
| Most Impacted Counties | | | |
|------------------------|-------|---------|------------|
| Counties | Cases | *Change | Fatalities |
| Fulton | 211 | +13 | 7 |
| Dougherty | 156 | +47 | 9 |
| DeKalb | 129 | +13 | 1 |
| Cobb | 115 | +14 | 5 |
| Bartow | 86 | +8 | 1 |
| Gwinnett | 75 | +27 | 1 |
| Carroll | 50 | +23 | |
| Cherokee | 38 | +7 | |
| Clayton | 32 | +10 | 1 |
| Lee | 30 | +5 | 3 |
| Henry | 25 | +13 | 1 |
| Clarke | 24 | +5 | 1 |
| Hall | 21 | +2 | |
| Douglas | 18 | +1 | 1 |
| Floyd | 16 | +2 | 1 |
| Forsyth | 15 | +6 | 1 |
| Fayette | 14 | +2 | 2 |
| Coweta | 12 | +2 | 2 |
| Lowndes | 12 | +1 | |
| Rockdale | 12 | +3 | 1 |
| Spalding | 11 | +5 | |
| Columbia | 10 | +4 | |
| Mitchell | 10 | +6 | |
| Newton | 10 | +3 | |
| Unknown | 166 | +13 | |

^{*} Change within the past 24 hours

Number in red indicates increase in cases

Changes in RED

| <u>Cumulative Cases</u> | | |
|-------------------------|-----------|------------|
| | Positives | Fatalities |
| Georgia | 1,525 | 48 |
| U.S. | 69,684 | 1,049 |
| World | 495,086 | 22,295 |



COVID-19 cases positive counties: 97

Hospitalized: 473

Situation Report # 011

Hot Topic

Calling 911

In this era of COVID-19 pandemic, our Emergency Response Services, police, fire, and paramedic are having to respond to non emergencies. Do Not call 911 if you do not have a critical emergency. Businesses or individuals not adhering to social distancing nor shelter in place orders is NOT a critical emergency.

Some examples of critical emergency are:

- Heart Attacks
 - CrimesStrokes
- Car Accidents
- ShootingsFires
- Seizures
- Break-insDrownings

Fatality Statistics

Median age: 67

Age Range: 33-95 years
Sex: Male 25 Female: 23

Cases with pre-existing condition: 32

(15 unknown)

Reference

www.dph.georgia.gov www.gema.ga.gov www.cdc.gov www.coronavirus.gov www.gadoe.org

COVID-19 Hotline

^{*}Based on patient county of residence when known



Published: March 27, 2020 1:40 pm

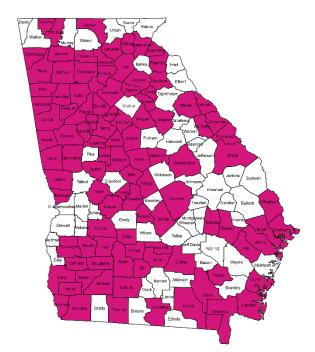
| Mo | Most Impacted Counties | | | |
|-----------|-------------------------------|---------|------------|--|
| Counties | Cases | *Change | Fatalities | |
| Fulton | 307 | +96 | 12 | |
| Dougherty | 193 | +37 | 12 | |
| DeKalb | 181 | +52 | 2 | |
| Cobb | 144 | +29 | 5 | |
| Gwinnett | 102 | +27 | 1 | |
| Bartow | 98 | +12 | 1 | |
| Carroll | 55 | +5 | | |
| Cherokee | 46 | +8 | | |
| Clayton | 46 | +14 | 1 | |
| Henry | 40 | +15 | 1 | |
| Lee | 35 | +5 | 5 | |
| Clarke | 32 | +8 | 2 | |
| Douglas | 27 | +9 | 1 | |
| Hall | 24 | +3 | | |
| Floyd | 20 | +4 | 1 | |
| Coweta | 19 | +7 | 2 | |
| Fayette | 19 | +5 | 2 | |
| Forsyth | 19 | +4 | 1 | |
| Lowndes | 16 | +4 | 1 | |
| Rockdale | 16 | +4 | 1 | |
| Newton | 15 | +5 | | |
| Mitchell | 14 | +4 | | |
| Gordon | 12 | +3 | 1 | |
| Paulding | 12 | +5 | | |
| Unknown | 217 | +51 | 2 | |

^{*} Change within the past 24 hours

Number in red indicates increase in cases

Changes in RED

| <u>Cumulative Cases</u> | | |
|-------------------------|-----------|------------|
| | Positives | Fatalities |
| Georgia | 2,001 | 64 |
| U.S. | 92,932 | 1,380 |
| World | 566,269 | 25,423 |



COVID-19 cases positive counties: 103

Hospitalized: 566

Situation Report # 012

Hot Topic

Working Together

GEMA/HS along with our state partners,
Department of Natural Resources (DNR), Georgia
Forestry Commission, Technical College System
of Georgia, Georgia National Guard, and many
others, are working together to collect and
distribute much needed medical resources to
combat COVID-19.

Trucks loaded with critical items are dispatched to medical facilities to ensure medical providers have what they need in our fight against COVID-19.

Fatality Statistics

Median age: 68

Age Range: **31-95 years**Sex: Male **31** Female: **31**

Cases with pre-existing condition: 44

(19 unknown)

Reference

www.dph.georgia.gov www.gema.ga.gov www.cdc.gov www.coronavirus.gov www.gadoe.org

COVID-19 Hotline

^{*}Based on patient county of residence when known



Published: March 28, 2020 4:08 pm

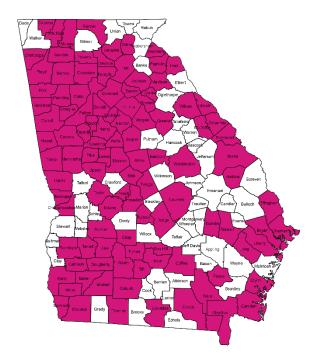
| Me | Most Impacted Counties | | | |
|-----------|------------------------|---------|------------|--|
| Counties | Cases | *Change | Fatalities | |
| Fulton | 373 | +66 | 12 | |
| DeKalb | 240 | +59 | 2 | |
| Dougherty | 205 | +12 | 13 | |
| Cobb | 181 | +37 | 8 | |
| Gwinnett | 129 | +27 | 1 | |
| Bartow | 116 | +18 | 1 | |
| Carroll | 64 | +9 | | |
| Clayton | 57 | +11 | 1 | |
| Cherokee | 52 | +6 | 1 | |
| Henry | 50 | +10 | 1 | |
| Lee | 37 | +2 | 5 | |
| Clarke | 35 | +3 | 2 | |
| Douglas | 35 | +8 | 1 | |
| Hall | 31 | +7 | | |
| Floyd | 27 | +7 | 1 | |
| Fayette | 25 | +6 | 2 | |
| Forsyth | 21 | +2 | 1 | |
| Lowndes | 20 | +4 | 1 | |
| Coweta | 19 | 0 | 2 | |
| Paulding | 19 | +7 | | |
| Rockdale | 17 | +1 | 1 | |
| Chatham | 15 | +5 | | |
| Early | 15 | +5 | 1 | |
| Newton | 15 | 0 | | |
| Unknown | 230 | +13 | 2 | |

^{*} Change within the past 24 hours

Number in red indicates increase in cases

Changes in RED

| <u>Cumulative Cases</u> | | |
|-------------------------|-----------|------------|
| | Positives | Fatalities |
| Georgia | 2,366 | 69 |
| U.S. | 116,505 | 1,925 |
| World | 652,079 | 30,313 |



COVID-19 cases positive counties: 103

Hospitalized: 617

*Based on patient county of residence when known

Situation Report # 013

Hot Topic

Coronavirus Risk to Pets

CDC has not received any reports of pets or other animals becoming sick with COVID-19. Currently, in the United States, there is no evidence to suggest that any animals, including pets, livestock, or wildlife, might be a source of COVID-19 infection. However, because all animals can carry germs that may make people sick, it's always a good idea to practice healthy habits around pets and other animals.

- Wash your hands after handling animals, their food, waste, or supplies.
- Practice good pet hygiene and clean up after your pets properly.
- Take pets to the veterinarian regularly and ask if you have questions about your pet's health.

For more information, visit CDC's Healthy Pets, Healthy People website.

Fatality Statistics

Median age: 68

Age Range: 31-95 years Sex: Male 35 Female: 32

Reference

www.dph.georgia.gov www.gema.ga.gov www.cdc.gov

www.coronavirus.gov

www.gadoe.org

COVID-19 Hotline



Published: March 29, 2020 2:12 pm

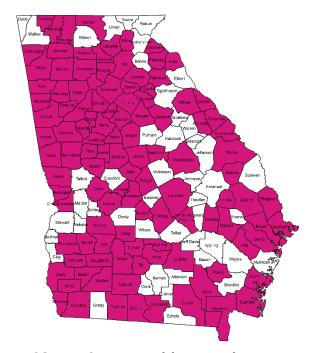
| Me | Most Impacted Counties | | | | |
|-----------|-----------------------------------|----|----|--|--|
| Counties | Counties Cases *Change Fatalities | | | | |
| Fulton | 407 | 34 | 12 | | |
| DeKalb | 272 | 32 | 3 | | |
| Dougherty | 239 | 34 | 17 | | |
| Cobb | 222 | 41 | 9 | | |
| Gwinnett | 143 | 14 | 1 | | |
| Bartow | 119 | 3 | 1 | | |
| Carroll | 64 | 0 | 0 | | |
| Clayton | 59 | 2 | 1 | | |
| Cherokee | 56 | 4 | 1 | | |
| Henry | 55 | 5 | 1 | | |
| Lee | 43 | 6 | 6 | | |
| Douglas | 37 | 2 | 1 | | |
| Clarke | 35 | 0 | 2 | | |
| Hall | 32 | 1 | | | |
| Floyd | 27 | 0 | 2 | | |
| Fayette | 26 | 1 | 3 | | |
| Forsyth | 25 | 4 | 1 | | |
| Paulding | 23 | 4 | | | |
| Coweta | 22 | 3 | 2 | | |
| Lowndes | 20 | 0 | 1 | | |
| Rockdale | 18 | 1 | 1 | | |
| Newton | 17 | 2 | | | |
| Early | 16 | 1 | 1 | | |
| Chatham | 15 | 0 | | | |
| Unknown | 262 | 32 | 2 | | |

^{*} Change within the past 24 hours

Number in red indicates increase in cases

Changes in RED

| <u>Cumulative Cases</u> | | | |
|-------------------------|---------|--------|--|
| Positives Fatalities | | | |
| Georgia | 2,651 | 80 | |
| U.S. | 132,637 | 2,197 | |
| World | 704,095 | 32,137 | |



COVID-19 cases positive counties: 114

Hospitalized: 666

Situation Report # 014

Hot Topic

How to protect pets if you are sick

If you are sick with COVID-19 (either suspected or confirmed), you should restrict contact with pets and other animals, just like you would around other people. Although there have not been reports of pets or other animals becoming sick with COVID-19, it is still recommended that people sick with COVID-19 limit contact with animals until more information is known about the virus. When possible, have another member of your household care for your animals while you are sick. Avoid contact with your pet including, petting, snuggling, being kissed or licked, and sharing food. If you must care for your pet or be around animals while you are sick, wash your hands before and after you interact with them.

Fatality Statistics

Median age: 68

Age Range: **29-95 years**Sex: Male **43** Female: **36**

<u>Reference</u>

www.dph.georgia.gov www.gema.ga.gov www.cdc.gov

www.coronavirus.gov

www.gadoe.org

COVID-19 Hotline

(844) 442-2681

COVID2019 SITREP-V4

^{*}Based on patient county of residence when known



Published: March 30, 2020 4:50 pm

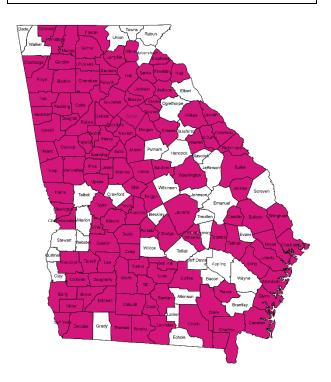
| Me | Most Impacted Counties | | | |
|-----------|-------------------------------|---------|------------|--|
| Counties | Cases | *Change | Fatalities | |
| Fulton | 463 | 56 | 14 | |
| DeKalb | 281 | 9 | 3 | |
| Dougherty | 267 | 28 | 17 | |
| Cobb | 245 | 23 | 9 | |
| Gwinnett | 158 | 15 | 1 | |
| Bartow | 121 | 2 | 1 | |
| Carroll | 81 | 17 | 0 | |
| Cherokee | 61 | 5 | 1 | |
| Clayton | 61 | 2 | 1 | |
| Henry | 58 | 3 | 1 | |
| Lee | 44 | 1 | 6 | |
| Clarke | 41 | 6 | 5 | |
| Douglas | 39 | 2 | 1 | |
| Hall | 34 | 2 | | |
| Forsyth | 33 | 8 | 1 | |
| Fayette | 32 | 5 | 3 | |
| Coweta | 28 | 6 | 2 | |
| Floyd | 28 | 1 | 2 | |
| Paulding | 24 | 1 | | |
| Lowndes | 20 | 0 | 1 | |
| Tift | 19 | 6 | | |
| Newton | 18 | 1 | | |
| Rockdale | 18 | 0 | 1 | |
| Chatham | 16 | 1 | | |
| Unknown | 175 | | 0 | |

^{*} Change within the past 24 hours

Number in red indicates increase in cases

Changes in RED

Cumulative Cases Positives Fatalities Georgia 2,809 87 U.S. 153,246 2,828 World 766,336 36,873



COVID-19 cases positive counties: 121

Hospitalized: 707

Situation Report # 015

Hot Topic

Emotional Health

The outbreak of coronavirus disease 2019 (COVID-19) may be stressful for people. Fear and anxiety about a disease can be overwhelming and cause strong emotions in adults and children. Coping with stress will make you, the people you care about, and your community stronger.

Everyone reacts differently to stressful situations. How you respond to the outbreak can depend on your background, the things that make you different from other people, and the community you live in.

Learn more about taking care of your emotional health here:

https://emergency.cdc.gov/coping/selfcare.asp

Fatality Statistics

Median age: 68

Age Range: **29-95 years**Sex: Male **48** Female: **38**

Reference

www.dph.georgia.gov www.gema.ga.gov www.cdc.gov www.coronavirus.gov

www.coronavirus.gov

www.gadoe.org

COVID-19 Hotline

(844) 442-2681

COVID2019 SITREP-V4

^{*}Based on patient county of residence when known



Published: March 31, 2020 3:50 pm

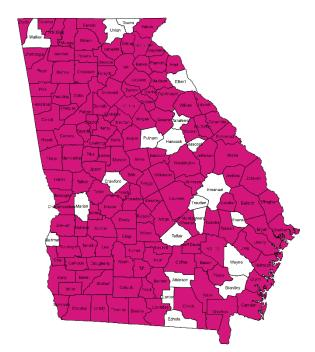
| Me | Most Impacted Counties | | | |
|-----------|-------------------------------|---------|------------|--|
| Counties | Cases | *Change | Fatalities | |
| Fulton | 547 | +84 | 17 | |
| Dougherty | 455 | +188 | 18 | |
| DeKalb | 325 | +44 | 3 | |
| Cobb | 272 | +27 | 11 | |
| Gwinnett | 233 | +75 | 2 | |
| Bartow | 129 | +8 | 2 | |
| Carroll | 122 | +41 | 1 | |
| Clayton | 96 | +35 | 3 | |
| Lee | 85 | +41 | 6 | |
| Henry | 76 | +18 | 2 | |
| Cherokee | 74 | +13 | 2 | |
| Hall | 65 | +31 | 0 | |
| Clarke | 50 | +9 | 5 | |
| Douglas | 48 | +9 | 1 | |
| Fayette | 44 | +12 | 4 | |
| Forsyth | 43 | +10 | 1 | |
| Coweta | 40 | +12 | 2 | |
| Richmond | 40 | +23 | 0 | |
| Terrell | 39 | +19 | 2 | |
| Rockdale | 34 | +16 | 2 | |
| Floyd | 33 | +5 | 2 | |
| Sumter | 32 | +15 | 2 | |
| Mitchell | 31 | +15 | 1 | |
| Newton | 29 | +7 | 0 | |
| Unknown | 159 | | 0 | |

^{*} Change within the past 24 hours

Number in red indicates increase in cases

Changes in RED

| Cumulative Cases | | | |
|---------------------------|-------|-----|--|
| Positives Fatalities | | | |
| Georgia | 3,817 | 108 | |
| U.S. 177,452 3,440 | | | |
| World 838,061 41,261 | | | |



COVID-19 cases positive counties: 139

Hospitalized: 818

Situation Report # 016

Hot Topic

Caring for Someone at Home with COVID-19

Most people who get sick with COVID-19 will have only mild illness and should recover at home. Care at home can help stop the spread of COVID-19. If you are caring for someone at home, monitor for emergency signs, prevent the spread of germs, treat symptoms, and carefully consider when to end home isolation.

If you develop emergency warning signs, get medical attention immediately. Emergency warning signs include*:

- Trouble breathing
- Persistent pain or pressure in the chest
- New confusion or inability to arouse
- Bluish lips or face

Fatality Statistics

Median age: 69

Age Range: **29-95 years**Sex: Male **60** Female: **48**

<u>Reference</u>

www.dph.georgia.gov www.gema.ga.gov www.cdc.gov www.coronavirus.gov www.gadoe.org

COVID-19 Hotline

^{*}Based on patient county of residence when known

^{*}This list is not all inclusive. Please consult your medical provider for any other symptoms that are severe or concerning.



Published: April 1, 2020 1:45 pm

| Me | Most Impacted Counties | | | |
|-----------|------------------------|---------|------------|--|
| Counties | Cases | *Change | Fatalities | |
| Fulton | 624 | +77 | 19 | |
| Dougherty | 480 | +25 | 27 | |
| DeKalb | 365 | +40 | 4 | |
| Cobb | 293 | +21 | 15 | |
| Gwinnett | 250 | +17 | 4 | |
| Bartow | 144 | +15 | 4 | |
| Carroll | 131 | +9 | 1 | |
| Clayton | 122 | +26 | 3 | |
| Lee | 94 | +9 | 7 | |
| Henry | 90 | +14 | 2 | |
| Cherokee | 83 | +9 | 4 | |
| Hall | 69 | +4 | 0 | |
| Floyd | 60 | +27 | 2 | |
| Douglas | 55 | +7 | 2 | |
| Clarke | 51 | +1 | 5 | |
| Fayette | 48 | +4 | 4 | |
| Forsyth | 48 | +5 | 1 | |
| Terrell | 46 | +7 | 2 | |
| Rockdale | 45 | +11 | 2 | |
| Coweta | 42 | +2 | 2 | |
| Richmond | 41 | +1 | 0 | |
| Mitchell | 38 | +7 | 1 | |
| Sumter | 37 | +5 | 2 | |
| Chatham | 36 | +11 | 2 | |
| Unknown | 516 | +357 | 0 | |

^{*} Change within the past 24 hours

Number in red indicates increase in cases

Changes in RED

| <u>Cumulative Cases</u> | | |
|-----------------------------|-------|-----|
| Positives Fatalities | | |
| Georgia | 4,638 | 139 |
| U.S. 199,092 4,127 | | |
| World 905,279 45,371 | | |



COVID-19 cases positive counties: 139

Hospitalized: 952

Situation Report # 017

Hot Topic

CDC's COVID-19 Apple App

Apple Inc., in partnership with the White House Coronavirus Task Force and the U.S. Department of Health and Human Services, including the Centers for Disease Control and Prevention (CDC), released an app and website that guides Americans through a series of questions about their health and exposure, to determine if they should seek care for COVID-19 symptoms.

The tool provides CDC recommendations on next steps including guidance on social distancing and self-isolating, how to closely monitor symptoms, recommendations on testing, and when to contact a medical provider.

Users can download the free app from Apple's App Store or access the tool online at **www.apple.com/covid19**. Everyone has a role to play as we work together to stop the spread of COVID-19.

Fatality Statistics

Median age: 71

Age Range: **29-95 years**Sex: Male **76** Female: **57**

Reference

www.dph.georgia.gov www.gema.ga.gov www.cdc.gov www.coronavirus.gov www.gadoe.org

COVID-19 Hotline

^{*}Based on patient county of residence when known



Published: April 2, 2020 3:30 pm

| Most Impacted Counties | | | | |
|-------------------------------|-----------------------------------|------|----|--|
| Counties | Counties Cases *Change Fatalities | | | |
| Fulton | 712 | +88 | 22 | |
| Dougherty | 507 | +27 | 29 | |
| DeKalb | 396 | +31 | 6 | |
| Cobb | 329 | +36 | 17 | |
| Gwinnett | 282 | +32 | 6 | |
| Clayton | 148 | +26 | 5 | |
| Bartow | 147 | +3 | 4 | |
| Carroll | 133 | +2 | 2 | |
| Henry | 108 | +18 | 2 | |
| Lee | 100 | +6 | 7 | |
| Cherokee | 92 | +9 | 4 | |
| Hall | 72 | +3 | 0 | |
| Floyd | 71 | +11 | 2 | |
| Douglas | 60 | +5 | 3 | |
| Clarke | 54 | +3 | 7 | |
| Rockdale | 54 | +9 | 2 | |
| Fayette | 52 | +4 | 4 | |
| Forsyth | 51 | +3 | 1 | |
| Houston | 47 | +12 | 5 | |
| Terrell | 46 | 0 | 2 | |
| Sumter | 45 | +8 | 3 | |
| Chatham | 44 | +8 | 2 | |
| Coweta | 44 | +2 | 2 | |
| Early | 41 | +7 | 1 | |
| Unknown | 778 | +262 | 1 | |

^{*} Change within the past 24 hours

Number in red indicates increase in cases

Changes in RED

| <u>Cumulative Cases</u> | | |
|---------------------------|---------|--------|
| Positives Fatalities | | |
| Georgia | 5,348 | 163 |
| U.S. 234,462 5,607 | | |
| World | 998,047 | 51,335 |



COVID-19 cases positive counties: 142

Hospitalized: 1,056

*Based on patient county of residence when known

Situation Report # 018

Hot Topic

Domestic Violence resources during COVID-19

People who are surviving violence in their relationships and families may be experiencing increased isolation and danger caused by social distancing measures during the Coronavirus pandemic. Survivors often have specific needs around safety, health and confidentiality. Remember that you are not alone and support remains available to you.

- The National Domestic Violence Hotline is 24/7, confidential and free: 1-800-799-7233 and through chat.
- The National Sexual Assault Hotline is 24/7, confidential and free: 800.656.HOPE (4673) and through chat.

Fatality Statistics

Median age: 73

Age Range: **29-96 years** Sex: Male **94** Female: **67**

Reference

www.dph.georgia.gov www.gema.ga.gov www.cdc.gov

www.coronavirus.gov www.gadoe.org

COVID-19 Hotline



Published: April 3, 2020 3:05 pm

| Mo | Most Impacted Counties | | | |
|-----------|------------------------|---------|------------|--|
| Counties | Cases | *Change | Fatalities | |
| Fulton | 882 | +170 | 23 | |
| Dougherty | 560 | +53 | 30 | |
| DeKalb | 448 | +52 | 8 | |
| Cobb | 381 | +52 | 18 | |
| Gwinnett | 329 | +47 | 8 | |
| Clayton | 195 | +47 | 6 | |
| Bartow | 154 | +7 | 3 | |
| Carroll | 143 | +10 | 2 | |
| Henry | 125 | +17 | 3 | |
| Lee | 115 | +15 | 8 | |
| Cherokee | 104 | +12 | 5 | |
| Hall | 79 | +7 | 0 | |
| Floyd | 77 | +6 | 2 | |
| Douglas | 71 | +11 | 4 | |
| Rockdale | 63 | +9 | 2 | |
| Forsyth | 60 | +9 | 1 | |
| Sumter | 59 | +14 | 3 | |
| Chatham | 58 | +14 | 3 | |
| Fayette | 58 | +6 | 4 | |
| Clarke | 57 | +3 | 8 | |
| Coweta | 53 | +9 | 2 | |
| Houston | 53 | +6 | 5 | |
| Richmond | 50 | +9 | 1 | |
| Terrell | 50 | +4 | 2 | |
| Unknown | 507 | | 4 | |

^{*} Change within the past 24 hours

Number in red indicates increase in cases

Changes in RED

| Cumulative Cases | | | |
|---------------------------|--|--|--|
| Positives Fatalities | | | |
| Georgia 5,831 184 | | | |
| U.S. 261,438 6,699 | | | |
| World 1,076,017 58,004 | | | |



COVID-19 cases positive counties: 147

Hospitalized: 1,158

*Based on patient county of residence when known

Situation Report # 019

Hot Topic

Executive Order and Essential Businesses

Do I need a letter to prove that I can keep working?

You do not need a letter from your company or the government to prove that you fall into one of the exceptions for Essential Services, Necessary Travel, Critical Infrastructure, or Minimum Basic Operations businesses.

If you have questions about Critical Infrastructure, please contact the Department of Economic Development. You can email **covidcomments@georgia.org** for assistance or visit **georgia.org** for more information.

Fatality Statistics

Median age: 75

Age Range: 29-98 years

Sex: Male 111 Female: 72

Reference

www.dph.georgia.gov www.gema.ga.gov

www.cdc.gov

www.coronavirus.gov

www.gadoe.org

COVID-19 Hotline



Published: April 4, 2020 2:30 pm

| Most Impacted Counties | | | |
|-------------------------------|-------|---------|------------|
| Counties | Cases | *Change | Fatalities |
| Fulton | 941 | +59 | 26 |
| Dougherty | 636 | +76 | 30 |
| DeKalb | 500 | +52 | 8 |
| Cobb | 428 | +47 | 20 |
| Gwinnett | 364 | +35 | 8 |
| Clayton | 224 | +29 | 9 |
| Bartow | 160 | +6 | 7 |
| Henry | 150 | +25 | 3 |
| Carroll | 149 | +6 | 2 |
| Lee | 128 | +13 | 8 |
| Cherokee | 114 | +10 | 5 |
| Hall | 84 | +5 | 0 |
| Douglas | 80 | +9 | 4 |
| Sumter | 80 | +21 | 4 |
| Floyd | 79 | +2 | 3 |
| Rockdale | 70 | +7 | 2 |
| Chatham | 64 | +6 | 3 |
| Forsyth | 63 | +3 | 1 |
| Early | 62 | +14 | 1 |
| Fayette | 62 | +4 | 4 |
| Clarke | 60 | +3 | 8 |
| Coweta | 58 | +5 | 2 |
| Houston | 58 | +5 | 5 |
| Mitchell | 52 | +9 | 1 |
| Unknown | 245 | | 4 |

^{*} Change within the past 24 hours

Number in red indicates increase in cases

Changes in RED

| <u>Cumulative Cases</u> | | | |
|---------------------------|--|--|--|
| Positives Fatalities | | | |
| Georgia 6,160 201 | | | |
| U.S. 290,606 8,098 | | | |
| World 1,159,515 62,376 | | | |



COVID-19 cases positive counties: 147

Hospitalized: 1,239

*Based on patient county of residence when known

Situation Report # 020

Hot Topic

Shelter In Place Issues?

To report observations or complaints related to the Shelter In Place Order, contact **Your Local Sheriff's Department**.

Department of Public Safety Communications Centers:

- Troop A Cartersville 770-387-3702
- Troop B Gainesville 770-535-6922
- Troop C Atlanta 404-624-6077
- Troop D Newnan 770-254-7201
- Troop E Grovetown 706-210-2050
- Troop F Statesboro 912-688-6999
- Troop G Americus 229-931-7000
- Troop H Tifton 229-386-3333
- Troop I Brunswick 912-262-2380

Department of Natural Resources

800-241-4113

Fatality Statistics

Median age: 73

Age Range: 29-98 years
Sex: Male 121 Female: 79

Reference

www.dph.georgia.gov www.gema.ga.gov www.cdc.gov

www.coronavirus.gov www.gadoe.org

COVID-19 Hotline



Published: April 5, 2020 2:45 pm

| Mo | Most Impacted Counties | | | | |
|-----------|-----------------------------------|----|----|--|--|
| Counties | Counties Cases *Change Fatalities | | | | |
| Fulton | 962 | 21 | 27 | | |
| Dougherty | 686 | 50 | 30 | | |
| DeKalb | 543 | 43 | 9 | | |
| Cobb | 456 | 28 | 23 | | |
| Gwinnett | 408 | 44 | 7 | | |
| Clayton | 238 | 14 | 9 | | |
| Henry | 167 | 17 | 3 | | |
| Bartow | 160 | 0 | 7 | | |
| Carroll | 158 | 9 | 2 | | |
| Lee | 136 | 8 | 8 | | |
| Cherokee | 122 | 8 | 5 | | |
| Hall | 117 | 33 | 0 | | |
| Douglas | 86 | 6 | 5 | | |
| Chatham | 83 | 19 | 3 | | |
| Sumter | 83 | 3 | 4 | | |
| Floyd | 81 | 2 | 3 | | |
| Rockdale | 76 | 6 | 2 | | |
| Forsyth | 72 | 9 | 1 | | |
| Coweta | 67 | 9 | 2 | | |
| Fayette | 67 | 5 | 4 | | |
| Early | 64 | 2 | 1 | | |
| Clarke | 62 | 2 | 8 | | |
| Houston | 62 | 4 | 6 | | |
| Terrell | 58 | 6 | 2 | | |
| Unknown | 278 | | 5 | | |

^{*} Change within the past 24 hours

Number in red indicates increase in cases

Changes in RED

| Cumulative Cases | | |
|-------------------------|-----------|--------|
| Positives Fatalities | | |
| Georgia | 6,647 | 211 |
| U.S. | 321,762 | 9,132 |
| World | 1,249,107 | 67,260 |



COVID-19 cases positive counties: 147

Hospitalized: 1,283

*Based on patient county of residence when known

Situation Report # 021

Hot Topic

Price Gouging

On March 14, Governor Kemp issued an Executive Order and declared a Public Health State of Emergency in the State of Georgia. He further ordered that during preparation, response and recovery activities for this Public Health Emergency, price gouging of goods and services necessary to support Public Health would be detrimental to the social and economic welfare of the citizens of this State. Accordingly, he enacted price gouging controls for the State of Georgia.

For more information, visit
http://consumer.ga.gov/form/price-gouging-form?fbclid=lwAR2jdtKj2p0blasI2OPQd-FI5VLQjQYNBFnRjI-WlcRruEsJshqbKOeTQE

Fatality Statistics

Median age: 73

Age Range: **29-98 years** Sex: Male **127** Female: **82**

Reference

www.dph.georgia.gov www.gema.ga.gov www.cdc.gov www.coronavirus.gov www.gadoe.org

COVID-19 Hotline



Published: April 6, 2020 2:15 pm

| Most Impacted Counties | | | | | |
|------------------------|-----------------------------------|----|----|--|--|
| Counties | Counties Cases *Change Fatalities | | | | |
| Fulton | 1027 | 65 | 28 | | |
| Dougherty | 716 | 30 | 31 | | |
| DeKalb | 579 | 36 | 10 | | |
| Cobb | 515 | 59 | 25 | | |
| Gwinnett | 443 | 35 | 10 | | |
| Clayton | 244 | 6 | 9 | | |
| Bartow | 179 | 19 | 7 | | |
| Henry | 178 | 11 | 3 | | |
| Carroll | 163 | 5 | 2 | | |
| Lee | 147 | 11 | 9 | | |
| Cherokee | 133 | 11 | 5 | | |
| Hall | 131 | 14 | 0 | | |
| Chatham | 104 | 21 | 3 | | |
| Douglas | 102 | 16 | 5 | | |
| Sumter | 87 | 4 | 4 | | |
| Floyd | 84 | 3 | 3 | | |
| Forsyth | 80 | 8 | 1 | | |
| Rockdale | 80 | 4 | 2 | | |
| Coweta | 76 | 9 | 2 | | |
| Early | 76 | 12 | 1 | | |
| Fayette | 74 | 7 | 4 | | |
| Clarke | 69 | 7 | 8 | | |
| Terrell | 65 | 7 | 3 | | |
| Houston | 64 | 2 | 6 | | |
| Unknown | 320 | | 5 | | |

^{*} Change within the past 24 hours

Number in red indicates increase in cases

Changes in RED

| <u>Cumulative Cases</u> | | | |
|-------------------------|---------|-------|--|
| Positives Fatalities | | | |
| Georgia | 7,314 | 229 | |
| U.S. | 347,003 | 9,683 | |
| World 1,292,564 70,798 | | | |



COVID-19 cases positive counties: 152

Hospitalized: 1,332

*Based on patient county of residence when known

Situation Report # 022

Hot Topic

New guidance clarifies eligibility of faithbased organizations participating in the Paycheck Protection Program and Economic Injury Disaster Loan program.

The Small Business Administration issued guidance clarifying that all faith-based organizations impacted by Coronavirus are eligible to participate in the Paycheck Protection Program and the Economic Injury Disaster Loan program, without restrictions based on their religious identity or activities, to the extent they meet the eligibility criteria outlined in the CARES Act that was passed by Congress, signed into law by President Trump. For more information, visit https://www.sba.gov/about-sba/sba-newsroom/press-releases-media-advisories/sba-clarifies-eligibility-faith-based-organizations-participate-paycheck-protection-and-economic.

Fatality Statistics

Median age: 73

Age Range: **29-98 years** Sex: Male **140** Female: **88**

Reference

www.dph.georgia.gov www.gema.ga.gov www.cdc.gov www.coronavirus.gov www.gadoe.org

COVID-19 Hotline



Published: April 7, 2020 1:05 pm

| Mo | Most Impacted Counties | | | |
|-----------|------------------------|---------|------------|--|
| Counties | Cases | *Change | Fatalities | |
| Fulton | 1,124 | +97 | 36 | |
| Dougherty | 939 | +223 | 52 | |
| DeKalb | 645 | +66 | 11 | |
| Cobb | 550 | +35 | 29 | |
| Gwinnett | 525 | +82 | 10 | |
| Clayton | 266 | +22 | 10 | |
| Hall | 196 | +65 | 0 | |
| Lee | 195 | +48 | 15 | |
| Henry | 194 | +16 | 3 | |
| Bartow | 187 | +8 | 11 | |
| Carroll | 177 | +14 | 4 | |
| Sumter | 147 | +60 | 6 | |
| Cherokee | 144 | +11 | 5 | |
| Chatham | 117 | +13 | 4 | |
| Douglas | 111 | +9 | 5 | |
| Forsyth | 94 | +14 | 1 | |
| Early | 92 | +16 | 5 | |
| Mitchell | 90 | +31 | 10 | |
| Floyd | 89 | +5 | 3 | |
| Terrell | 87 | +22 | 9 | |
| Rockdale | 85 | +5 | 2 | |
| Randolph | 81 | +55 | 4 | |
| Coweta | 79 | +3 | 2 | |
| Fayette | 79 | +5 | 4 | |
| Unknown | 489 | | 7 | |

^{*} Change within the past 24 hours

Number in red indicates increase in cases

Changes in RED

| <u>Cumulative Cases</u> | | |
|-------------------------|---------|--------|
| Positives Fatalities | | |
| Georgia | 8,818 | 329 |
| U.S. | 378,289 | 11,830 |
| World 1,381,014 78,269 | | |



COVID-19 cases positive counties: 155

Hospitalized: 1,774

Situation Report # 023

Hot Topic

Georgia COVID-19 Emotional Support Line

The Georgia COVID-19 Emotional Support Line provides **24/7** free and confidential assistance to callers needing emotional support or resource information, as a result of the COVID-19 pandemic.

The Emotional Support Line is staffed by volunteers, including mental health professionals and others who have received training in crisis counseling.

Call **866.399.8938** for additional information.

Fatality Statistics

Median age: 73

Age Range: **29-100 years**Sex: Male **195** Female: **134**

Reference

www.dph.georgia.gov www.gema.ga.gov www.cdc.gov www.coronavirus.gov www.gadoe.org

COVID-19 Hotline

^{*}Based on patient county of residence when known



Published: April 8, 2020 1:15 pm

| Me | Most Impacted Counties | | | |
|-----------|-------------------------------|---------|------------|--|
| Counties | Cases | *Change | Fatalities | |
| Fulton | 1240 | 116 | 41 | |
| Dougherty | 986 | 47 | 61 | |
| DeKalb | 706 | 61 | 11 | |
| Cobb | 588 | 38 | 29 | |
| Gwinnett | 565 | 40 | 15 | |
| Clayton | 293 | 27 | 11 | |
| Hall | 228 | 32 | 0 | |
| Henry | 215 | 21 | 3 | |
| Lee | 208 | 13 | 15 | |
| Bartow | 192 | 5 | 12 | |
| Carroll | 183 | 6 | 4 | |
| Sumter | 168 | 21 | 5 | |
| Cherokee | 151 | 7 | 6 | |
| Chatham | 125 | 8 | 4 | |
| Douglas | 122 | 11 | 5 | |
| Mitchell | 108 | 18 | 11 | |
| Forsyth | 99 | 5 | 2 | |
| Early | 98 | 6 | 5 | |
| Floyd | 93 | 4 | 3 | |
| Terrell | 93 | 6 | 9 | |
| Houston | 92 | 13 | 7 | |
| Rockdale | 86 | 1 | 2 | |
| Fayette | 85 | 6 | 4 | |
| Randolph | 82 | 1 | 3 | |
| Unknown | 857 | | 6 | |

^{*} Change within the past 24 hours

Number in red indicates increase in cases

Changes in RED

| <u>Cumulative Cases</u> | | | |
|----------------------------|--|--|--|
| Positives Fatalities | | | |
| Georgia 9,901 362 | | | |
| U.S. 401,166 12,936 | | | |
| World 1,452,378 83,615 | | | |



COVID-19 cases positive counties: 155

Hospitalized: 1,993

*Based on patient county of residence when known

Situation Report # 024

Hot Topic

Georgia Leaders Plan to Extend Public Health State of Emergency

Today, Governor Brian Kemp, Lieutenant Governor Geoff Duncan, and House Speaker David Ralston announced plans to extend Georgia's public health state of emergency through **May 13, 2020** in order to mitigate the spread of COVID-19.

Extending the public health state of emergency through May 13, 2020 will allow for the continual deployment of resources to communities in need, lend support to frontline medical providers, and prepare for potential patient surge in healthcare facilities.

Fatality Statistics

Median age: 74

Age Range: **29-100 years**Sex: Male **215** Female: **145**

Reference

www.dph.georgia.gov www.gema.ga.gov www.cdc.gov www.coronavirus.gov www.gadoe.org

COVID-19 Hotline



Published: April 9, 2020 12:50 pm

| Mo | Most Impacted Counties | | | |
|-----------|-------------------------------|---------|------------|--|
| Counties | Cases | *Change | Fatalities | |
| Fulton | 1,276 | +36 | 45 | |
| Dougherty | 1,020 | +34 | 62 | |
| DeKalb | 742 | +36 | 12 | |
| Cobb | 629 | +41 | 29 | |
| Gwinnett | 603 | +38 | 17 | |
| Clayton | 297 | +4 | 11 | |
| Hall | 238 | +10 | 0 | |
| Henry | 225 | +10 | 3 | |
| Lee | 212 | +4 | 14 | |
| Bartow | 196 | +4 | 12 | |
| Sumter | 190 | +22 | 5 | |
| Carroll | 183 | +0 | 4 | |
| Cherokee | 159 | +8 | 6 | |
| Chatham | 131 | +6 | 4 | |
| Douglas | 127 | +5 | 5 | |
| Mitchell | 116 | +8 | 14 | |
| Early | 105 | +7 | 5 | |
| Forsyth | 104 | +5 | 2 | |
| Houston | 103 | +11 | 7 | |
| Floyd | 99 | +6 | 4 | |
| Muscogee | 98 | +41 | 2 | |
| Terrell | 96 | +3 | 9 | |
| Randolph | 91 | +9 | 4 | |
| Fayette | 89 | +4 | 3 | |
| Unknown | 1,020 | | 8 | |

^{*} Change within the past 24 hours

Number in red indicates increase in cases

Changes in RED

| <u>Cumulative Cases</u> | | | | |
|----------------------------|------------------|--|--|--|
| Positives Fatalities | | | | |
| Georgia | orgia 10,566 379 | | | |
| U.S. 432,596 14,831 | | | | |
| World 1,506,936 90,057 | | | | |



COVID-19 cases positive counties: 155

Hospitalized: 2,159

*Based on patient county of residence when known

Situation Report # 025

Hot Topic

Statewide Shelter in Place Extended

On April 8, 2020 at his press briefing, as well as the updated Public Health Executive Order, Governor Brian P. Kemp announced the extension of his Executive Order to Ensure a Safe & Healthy Georgia, also known as the **Statewide Shelter In Place**, through April 30, 2020.

All visitors and residents of the State of Georgia, except for those providing essential services, are required to shelter in place in their homes or places of residence and take every possible precaution to limit social interaction.

Fatality Statistics

Median age: 74

Age Range: **29-100 years**Sex: Male **226** Female: **153**

Reference

www.dph.georgia.gov www.gema.ga.gov www.cdc.gov www.coronavirus.gov www.gadoe.org

COVID-19 Hotline



Published: April 10, 2020 1:00 pm

| Mo | Most Impacted Counties | | | |
|-----------|-------------------------------|---------|------------|--|
| Counties | Cases | *Change | Fatalities | |
| Fulton | 1,364 | +88 | 48 | |
| Dougherty | 1,062 | +42 | 67 | |
| DeKalb | 795 | +53 | 13 | |
| Cobb | 662 | +33 | 33 | |
| Gwinnett | 646 | +43 | 17 | |
| Clayton | 310 | +13 | 11 | |
| Hall | 250 | +12 | 0 | |
| Henry | 242 | +17 | 3 | |
| Lee | 222 | +10 | 15 | |
| Sumter | 211 | +21 | 9 | |
| Bartow | 207 | +11 | 15 | |
| Carroll | 197 | +14 | 5 | |
| Cherokee | 170 | +11 | 7 | |
| Douglas | 142 | +15 | 5 | |
| Chatham | 136 | +5 | 5 | |
| Mitchell | 131 | +15 | 13 | |
| Muscogee | 127 | +29 | 3 | |
| Forsyth | 113 | +9 | 2 | |
| Houston | 111 | +8 | 7 | |
| Early | 105 | 0 | 5 | |
| Terrell | 100 | +4 | 10 | |
| Floyd | 99 | 0 | 5 | |
| Randolph | 98 | +7 | 5 | |
| Richmond | 95 | +11 | 4 | |
| Unknown | 1,246 | | 5 | |

^{*} Change within the past 24 hours

Number in red indicates increase in cases

Changes in RED

| Cumulative Cases | | | | |
|-------------------------|---------------------------|--------|--|--|
| Positives Fatalities | | | | |
| Georgia | Georgia 11,483 416 | | | |
| U.S. | 473,093 | 17,836 | | |
| World 1,631,310 98,401 | | | | |



COVID-19 cases positive counties: 155

Hospitalized: 2,351

*Based on patient county of residence when known

Situation Report # 026

Hot Topic

Severe Weather Sheltering During the Current Pandemic

Severe weather is expected across Georgia over the weekend. The American Meteorological Society released guidance regarding sheltering during the COVID-19 pandemic since public tornado shelter options will be limited or non-existent.

You can find more information at the link below.

https://www.ametsoc.org/index.cfm/ams/abo ut-ams/ams-statements/statements-of-theams-in-force/tornado-sheltering-guidelinesduring-the-covid-19-pandemic/

Fatality Statistics

Median age: 74

Age Range: 27-100 years Sex: Male 248 Female: 168

Reference

www.dph.georgia.gov www.gema.ga.gov www.cdc.gov www.coronavirus.gov www.gadoe.org

COVID-19 Hotline



Published: April 11, 2020 1:20 pm

| Most Impacted Counties | | | |
|-------------------------------|-------|---------|------------|
| Counties | Cases | *Change | Fatalities |
| Fulton | 1,422 | +58 | 50 |
| Dougherty | 1,076 | +14 | 69 |
| DeKalb | 835 | +40 | 13 |
| Cobb | 696 | +34 | 33 |
| Gwinnett | 675 | +29 | 18 |
| Clayton | 331 | +21 | 11 |
| Hall | 275 | +25 | 0 |
| Henry | 249 | +7 | 3 |
| Lee | 234 | +12 | 15 |
| Sumter | 222 | +11 | 9 |
| Bartow | 209 | +2 | 15 |
| Carroll | 201 | +4 | 5 |
| Cherokee | 182 | +12 | 7 |
| Douglas | 147 | +5 | 5 |
| Muscogee | 144 | +17 | 4 |
| Chatham | 142 | +6 | 5 |
| Richmond | 138 | +43 | 3 |
| Mitchell | 135 | +4 | 13 |
| Forsyth | 121 | +8 | 4 |
| Houston | 113 | +2 | 7 |
| Early | 106 | +1 | 6 |
| Floyd | 105 | +6 | 5 |
| Terrell | 104 | +4 | 10 |
| Randolph | 103 | +5 | 5 |
| Unknown | 1,397 | | 4 |

^{*} Change within the past 24 hours

Number in red indicates increase in cases

Changes in RED

| Cumulative Cases | | | |
|----------------------------|--|--|--|
| Positives Fatalities | | | |
| Georgia 12,159 428 | | | |
| U.S. 503,594 18,860 | | | |
| World 1,724,736 104,938 | | | |



COVID-19 cases positive counties: 155

Hospitalized: 2,479

*Based on patient county of residence when known

Situation Report # 027

Hot Topic

Weighing Your Risk

With severe weather, you need to weigh the risks of the storms versus your risk of exposure. If you cannot take refuge in your home, discuss sheltering with neighbors, friends, or family. Hotels can also be an option.

If you need to shelter with family or neighbors, do your best to maintain distance and follow CDC guidance.

If your community has shelters, verify now which will be open and operating during the pandemic. https://www.cdc.gov/coronavirus/2019-ncov/prevent-getting-sick/prevention.html

Fatality Statistics

Median age: 74

Age Range: 22-100 years
Sex: Male 253 Female: 175

Reference

www.dph.georgia.gov www.gema.ga.gov www.cdc.gov www.coronavirus.gov www.gadoe.org

COVID-19 Hotline



Published: April 12, 2020 1:25 pm

| Mo | Most Impacted Counties | | | |
|-----------|------------------------|---------|------------|--|
| Counties | Cases | *Change | Fatalities | |
| Fulton | 1,467 | 45 | 50 | |
| Dougherty | 1,154 | 78 | 72 | |
| DeKalb | 869 | 34 | 14 | |
| Cobb | 714 | 18 | 32 | |
| Gwinnett | 690 | 15 | 19 | |
| Clayton | 362 | 31 | 11 | |
| Hall | 279 | 4 | 0 | |
| Henry | 260 | 11 | 3 | |
| Lee | 239 | 5 | 15 | |
| Sumter | 227 | 5 | 9 | |
| Bartow | 212 | 3 | 15 | |
| Carroll | 204 | 3 | 5 | |
| Cherokee | 186 | 4 | 7 | |
| Douglas | 153 | 6 | 5 | |
| Chatham | 147 | 5 | 5 | |
| Muscogee | 146 | 2 | 4 | |
| Richmond | 140 | 2 | 3 | |
| Mitchell | 136 | 1 | 13 | |
| Forsyth | 130 | 9 | 5 | |
| Early | 121 | 15 | 6 | |
| Houston | 115 | 2 | 7 | |
| Floyd | 108 | 3 | 5 | |
| Terrell | 107 | 3 | 10 | |
| Randolph | 105 | 2 | 5 | |
| Unknown | 773 | | 0 | |

^{*} Change within the past 24 hours

Number in red indicates increase in cases

Changes in RED

| <u>Cumulative Cases</u> | | | |
|----------------------------|-----------|---------|--|
| Positives Fatalities | | | |
| Georgia 12,452 433 | | | |
| U.S. 530,830 20,614 | | | |
| World | 1,793,224 | 110,052 | |



COVID-19 cases positive counties: 157

Hospitalized: 2,505

Situation Report # 028

Hot Topic

Tornado Sheltering Guidelines during the COVID-19 Pandemic

Don't let the virus prevent you from seeking refuge from a tornado. If a public tornado shelter is your best available refuge from severe weather, take steps to ensure you follow CDC guidelines for physical distancing and disease prevention. If you cannot take refuge in your home, shelter with neighbors, friends or family. If your community has shelters, reach out to your local EMA to verify which will be open and operating during the pandemic. For more information, visit http://tiny.cc/qlnwmz

Fatality Statistics

Median age: 74

Age Range: 22-100 years
Sex: Male 255 Female: 178

Reference

www.dph.georgia.gov www.gema.ga.gov www.cdc.gov www.coronavirus.gov www.gadoe.org

COVID-19 Hotline

^{*}Based on patient county of residence when known



Published: April 13, 2020 1:20 pm

| Me | Most Impacted Counties | | | |
|-----------|------------------------|---------|------------|--|
| Counties | Cases | *Change | Fatalities | |
| Fulton | 1,598 | 131 | 52 | |
| Dougherty | 1,217 | 63 | 77 | |
| DeKalb | 980 | 111 | 14 | |
| Cobb | 782 | 68 | 35 | |
| Gwinnett | 739 | 49 | 22 | |
| Clayton | 391 | 29 | 12 | |
| Hall | 292 | 13 | 0 | |
| Henry | 280 | 20 | 4 | |
| Lee | 253 | 14 | 15 | |
| Sumter | 245 | 18 | 9 | |
| Bartow | 216 | 4 | 16 | |
| Carroll | 214 | 10 | 5 | |
| Cherokee | 198 | 12 | 7 | |
| Douglas | 167 | 14 | 5 | |
| Muscogee | 161 | 15 | 4 | |
| Chatham | 152 | 5 | 5 | |
| Mitchell | 147 | 11 | 15 | |
| Richmond | 147 | 7 | 4 | |
| Forsyth | 138 | 8 | 5 | |
| Houston | 129 | 14 | 8 | |
| Early | 126 | 5 | 6 | |
| Coweta | 119 | 15 | 2 | |
| Randolph | 117 | 12 | 6 | |
| Terrell | 114 | 7 | 10 | |
| Unknown | 663 | | 0 | |

^{*} Change within the past 24 hours

Number in red indicates increase in cases

Changes in RED

| <u>Cumulative Cases</u> | | | |
|-------------------------|-----------|---------|--|
| Positives Fatalities | | | |
| Georgia | 13,315 | 464 | |
| U.S. | 558,526 | 22,146 | |
| World | 1,870,076 | 116,052 | |



COVID-19 cases positive counties: 157

Hospitalized: 2,589

*Based on patient county of residence when known

Situation Report # 029

Hot Topic

Sign-up for DPH COVID-19 Alerts

Given the recent COVID-19 pandemic the Georgia Department of Public Health is partnering with Georgia Poison Center and PunchAlert to provide you with the latest alerts, information and recommendations from local governmental officials. PunchAlert is free and allows you to receive instant updates for COVID-19.

Text one of the following phrases to 77297:

- COVIDGAGEN for General Public Messages (English)
- COVIDGAESP for General Public Messages (Spanish)

Fatality Statistics

Median age: 74

Age Range: 22-100 years Sex: Male 268 Female: 193

<u>Reference</u>

www.dph.georgia.gov www.gema.ga.gov www.cdc.gov www.coronavirus.gov www.gadoe.org

COVID-19 Hotline



Published: April 14, 2020 12:55 pm

| Most Impacted Counties | | | | | |
|------------------------|-------|---------|------------|--|--|
| Counties | Cases | *Change | Fatalities | | |
| Fulton | 1,774 | +176 | 57 | | |
| Dougherty | 1,286 | +69 | 78 | | |
| Dekalb | 1,067 | +87 | 15 | | |
| Cobb | 874 | +92 | 39 | | |
| Gwinnett | 794 | +55 | 26 | | |
| Clayton | 427 | +36 | 12 | | |
| Hall | 339 | +47 | 0 | | |
| Henry | 302 | +22 | 4 | | |
| Sumter | 265 | +20 | 11 | | |
| Lee | 257 | +4 | 15 | | |
| Carroll | 230 | +16 | 6 | | |
| Bartow | 224 | +8 | 17 | | |
| Cherokee | 211 | +13 | 7 | | |
| Douglas | 184 | +17 | 5 | | |
| Muscogee | 172 | +11 | 4 | | |
| Chatham | 156 | +4 | 5 | | |
| Richmond | 156 | +9 | 7 | | |
| Mitchell | 151 | +4 | 15 | | |
| Forsyth | 148 | +10 | 5 | | |
| Houston | 136 | +7 | 9 | | |
| Early | 132 | +6 | 6 | | |
| Terrell | 129 | +15 | 11 | | |
| Coweta | 126 | +7 | 2 | | |
| Randolph | 126 | +9 | 6 | | |
| Unknown | 442 | | 0 | | |

^{*} Change within the past 24 hours

Number in red indicates increase in cases

Changes in RED

| Cumulative Cases | | | | |
|-------------------------|-----------|---------|--|--|
| Positives Fatalities | | | | |
| Georgia | 14,223 | 501 | | |
| U.S. | 584,073 | 23,709 | | |
| World | 1,945,055 | 121,897 | | |

Medical Facility Essential Elements

| ER Bed 3,429 Capacity | ER Beds 837 In Use | ER Bed 2,592 Availability |
|---------------------------------------|--|--|
| Critical Care 2,898 Capacity | Critical Care 2,044 In Use | Critical Care 854 Availability |
| General Inpatient 14,242 Bed Capacity | General Inpatient 8,670 Beds In Use | General Inpatient 5,575 Bed Availability |
| Adult Ventilators 2,780 Capacity | Adult Ventilators 1,077 In Use | Adult Ventilators 1,703 Availability |

COVID-19 cases positive counties: 157

Hospitalized: 2,769

Situation Report # 030

Hot Topic

Social Distancing During Storm Recovery

Georgia is known for its community spirit, and neighbors helping neighbors during disasters. As we recover from this weekend's severe storms, it's still important to practice social distancing.

If you're lending a hand to a neighbor, be aware of the number of people on the property and maintain at least six feet between people whenever possible. Wear a mask and be sure to wash your hands!

Fatality Statistics

Median age: 74

Age Range: **22-100 years**Sex: Male **286** Female: **215**

Reference

www.dph.georgia.gov www.gema.ga.gov www.cdc.gov www.coronavirus.gov www.gadoe.org

COVID-19 Hotline

^{*}Based on patient county of residence when known



Published: April 15, 2020 1:25 pm

| Most Impacted Counties | | | | | |
|-------------------------------|-------|---------|------------|--|--|
| Counties | Cases | *Change | Fatalities | | |
| Fulton | 1844 | +70 | 62 | | |
| Dougherty | 1308 | +22 | 83 | | |
| Dekalb | 1191 | +124 | 15 | | |
| Cobb | 924 | +50 | 43 | | |
| Gwinnett | 852 | +58 | 29 | | |
| Clayton | 456 | +29 | 13 | | |
| Hall | 374 | +35 | 1 | | |
| Henry | 321 | +19 | 5 | | |
| Sumter | 273 | +8 | 12 | | |
| Lee | 264 | +7 | 15 | | |
| Carroll | 237 | +7 | 6 | | |
| Bartow | 235 | +11 | 17 | | |
| Cherokee | 225 | +14 | 8 | | |
| Douglas | 197 | +13 | 6 | | |
| Muscogee | 177 | +5 | 4 | | |
| Mitchell | 172 | +21 | 20 | | |
| Richmond | 168 | +12 | 8 | | |
| Chatham | 160 | +4 | 5 | | |
| Forsyth | 153 | +5 | 5 | | |
| Houston | 142 | +6 | 9 | | |
| Early | 141 | +9 | 6 | | |
| Coweta | 136 | +10 | 3 | | |
| Terrell | 135 | +6 | 11 | | |
| Upson | 135 | +11 | 5 | | |
| Unknown | 263 | | 0 | | |

^{*} Change within the past 24 hours

Number in red indicates increase in cases

Changes in RED

| Cumulative Cases | | | | |
|-------------------------|-----------|---------|--|--|
| Positives Fatalities | | | | |
| Georgia | 14,987 | 552 | | |
| U.S. | 610,774 | 26,119 | | |
| World | 2,008,850 | 129,045 | | |

Medical Facility Essential Elements

| ER Bed 3,432 Capacity | ER Beds 804 In Use | ER Bed 2,628 Availability |
|---------------------------------------|--|--|
| Critical Care 2,950 Capacity | Critical Care 2,071 In Use | Critical Care 879 Availability |
| General Inpatient 14,409 Bed Capacity | General Inpatient 8,916 Beds In Use | General Inpatient 5,493 Bed Availability |

COVID-19 cases positive counties: 157

Hospitalized: 2,922

Situation Report # 031

Hot Topic

DPH increases testing access

Effective immediately, all symptomatic individuals will be eligible for COVID-19 testing. Priority will be given to health care workers, first responders, law enforcement, long-term care facility residents and staff. Individuals can now be referred either by their health care provider or their local health department. Local health departments can be found on the DPH homepage at https://dph.georgia.gov/, under COVID-19 in Georgia.

Fatality Statistics

Median age: 73

Age Range: **22-100 years**Sex: Male **315** Female: **236**

Reference

www.dph.georgia.gov www.gema.ga.gov www.cdc.gov www.coronavirus.gov www.gadoe.org

COVID-19 Hotline

^{*}Based on patient county of residence when known



Published: April 16, 2020 1:25 pm

| Most Impacted Counties | | | | | |
|------------------------|-------|---------|------------|--|--|
| Counties | Cases | *Change | Fatalities | | |
| Fulton | 1,929 | +85 | 63 | | |
| Dougherty | 1,338 | +30 | 83 | | |
| Dekalb | 1,247 | +56 | 18 | | |
| Cobb | 990 | +66 | 47 | | |
| Gwinnett | 896 | +44 | 32 | | |
| Clayton | 468 | +12 | 13 | | |
| Hall | 411 | +37 | 5 | | |
| Henry | 330 | +9 | 5 | | |
| Sumter | 277 | +4 | 14 | | |
| Lee | 265 | +1 | 15 | | |
| Carroll | 243 | +6 | 7 | | |
| Cherokee | 242 | +17 | 8 | | |
| Bartow | 237 | +2 | 21 | | |
| Douglas | 202 | +5 | 6 | | |
| Muscogee | 192 | +15 | 4 | | |
| Richmond | 189 | +21 | 8 | | |
| Mitchell | 183 | +11 | 20 | | |
| Forsyth | 162 | +9 | 5 | | |
| Chatham | 161 | +1 | 5 | | |
| Houston | 154 | +12 | 9 | | |
| Early | 146 | +5 | 6 | | |
| Coweta | 140 | +4 | 3 | | |
| Upson | 139 | +4 | 5 | | |
| Terrell | 137 | +2 | 12 | | |
| Unknown | 144 | | 0 | | |

^{*} Change within the past 24 hours

Number in red indicates increase in cases

Changes in RED

| Cumulative Cases | | | | | |
|-------------------------|---------------|---------|--|--|--|
| Positives Fatalities | | | | | |
| Georgia | 15,669 | 587 | | | |
| U.S. | 640,291 31,59 | | | | |
| World | 2,090,110 | 140,773 | | | |

Medical Facility Essential Elements

| ER Bed 3,488 Capacity | ER Beds 799 In Use | ER Bed 2,689 Availability |
|---------------------------------------|--|--|
| Critical Care 2,985 Capacity | Critical Care 2,098 In Use | Critical Care 887 Availability |
| General Inpatient 14,255 Bed Capacity | General Inpatient 8,594 Beds In Use Previous: 8,783 Decrease: -189 | General Inpatient 5,661 Bed Availability |

COVID-19 cases positive counties: 157

Hospitalized: 3,108

Situation Report # 032

Hot Topic

Stress Awareness during COVID-19

The outbreak of COVID-19 has brought stress to many households. If you, or someone you care about, are feeling overwhelmed with emotions like sadness, depression, or anxiety, or feel like you want to harm yourself or others, then take action by doing the following:

- Call 911
- Disaster Distress Helpline call
 1-800-985-5990, or text TalkWithUs to
 66746

Fatality Statistics

Median age: 73

Age Range: 22-100 years
Sex: Male 335 Female: 252

Reference

www.dph.georgia.gov www.gema.ga.gov www.cdc.gov www.coronavirus.gov www.gadoe.org

COVID-19 Hotline

^{*}Based on patient county of residence when known



Published April 17, 2020 2:40 pm

| Most Impacted Counties | | | | | |
|-------------------------------|-------|---------|------------|--|--|
| Counties | Cases | *Change | Fatalities | | |
| Fulton | 2,025 | +96 | 73 | | |
| Dougherty | 1,381 | +43 | 91 | | |
| Dekalb | 1,349 | +102 | 23 | | |
| Cobb | 1,072 | +82 | 51 | | |
| Gwinnett | 1,017 | +121 | 36 | | |
| Hall | 563 | +152 | 6 | | |
| Clayton | 491 | +23 | 14 | | |
| Henry | 344 | +14 | 5 | | |
| Sumter | 302 | +25 | 14 | | |
| Lee | 269 | +4 | 15 | | |
| Cherokee | 266 | +24 | 8 | | |
| Carroll | 260 | +17 | 7 | | |
| Bartow | 242 | +5 | 22 | | |
| Richmond | 238 | +49 | 10 | | |
| Douglas | 220 | +18 | 6 | | |
| Muscogee | 207 | +15 | 4 | | |
| Mitchell | 203 | +20 | 22 | | |
| Bibb | 188 | +70 | 1 | | |
| Forsyth | 184 | +22 | 6 | | |
| Chatham | 173 | +12 | 5 | | |
| Houston | 164 | +10 | 10 | | |
| Early | 163 | +17 | 8 | | |
| Upson | 162 | +23 | 8 | | |
| Coweta | 149 | +9 | 3 | | |
| Unknown | 255 | | 0 | | |

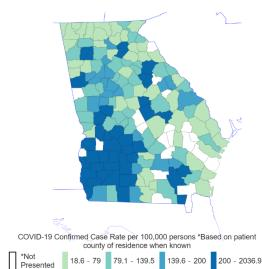
^{*} Change within the past 24 hours

Number in red indicates increase in cases

Changes in RED

| <u>Cumulative Cases</u> | | | | |
|-------------------------|-----------|------------|--|--|
| | Positives | Fatalities | | |
| Georgia | 17,194 | 650 | | |
| U.S. | 662,045 | 28,998 | | |
| World | 2,204,511 | 149,378 | | |

COVID-19 Confirmed Case Rate per 100,000 persons by County



Rate indicates the number of cases among Georgia residents per 100,000 population using 2019 Census data projections as the denominator. Rates for counties with fewer than 5 cases may not be accurate and are not presented in this report.

COVID-19 cases positive counties157

Hospitalized3,324

*Based on patient county of residence when known

Situation Report # 033

Hot Topic

DPH Testing Access

All symptomatic individuals will be eligible for COVID-19 testing. Priority will be given to health care workers, first responders, law enforcement, long-term care facility residents and staff.

Individuals can now be referred either by their health care provider or their local health department. Local health departments can be found on the DPH homepage athttps//dph.georgia.gov/, under COVID-19 in Georgia.

Fatality Statistics

Median age**75**Age Range**22-100 years**SexMale **362** Female **287**

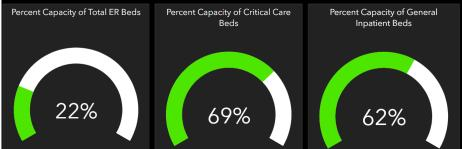
Reference

www.dph.georgia.gov www.gema.ga.gov www.cdc.gov www.coronavirus.gov www.gadoe.org

COVID-19 Hotline

RCH Regions

В M.



Medical Facility Essential Elements

| | E | ER Beds Critical Care Beds Beds | | | Critical Care Beds | | tient | | |
|----------|-------|---------------------------------|-------|-------|--------------------|-------|-------|-------|-------|
| | Сар | Use | Avail | Сар | Use | Avail | Сар | Use | Avail |
| Region A | 133 | 25 | 108 | 47 | 36 | 11 | 461 | 206 | 255 |
| Region B | 185 | 27 | 158 | 156 | 106 | 50 | 691 | 455 | 236 |
| Region C | 210 | 47 | 163 | 199 | 130 | 69 | 837 | 545 | 292 |
| Region D | 1,089 | 264 | 825 | 1,234 | 834 | 400 | 4,497 | 2,644 | 1,853 |
| Region E | 142 | 13 | 129 | 70 | 45 | 25 | 633 | 389 | 244 |
| Region F | 304 | 69 | 235 | 236 | 209 | 27 | 1,535 | 1,050 | 485 |
| Region G | 231 | 39 | 192 | 182 | 99 | 83 | 1,291 | 720 | 571 |
| Region H | 90 | 18 | 72 | 43 | 32 | 11 | 263 | 142 | 121 |
| Region I | 142 | 44 | 98 | 133 | 92 | 41 | 622 | 413 | 209 |
| Region J | 301 | 56 | 245 | 205 | 141 | 64 | 1,004 | 594 | 410 |
| Region K | 177 | 47 | 130 | 136 | 99 | 37 | 678 | 436 | 242 |
| Region L | 107 | 20 | 87 | 73 | 55 | 18 | 481 | 276 | 205 |
| Region M | 84 | 22 | 62 | 60 | 39 | 21 | 325 | 152 | 173 |
| Region N | 251 | 67 | 184 | 278 | 197 | 81 | 1,127 | 795 | 332 |

Cap – Capacity Use – In Use Avail - Availability



Published April 18, 2020 1:05 pm

| Most Impacted Counties | | | | | | |
|-------------------------------|-------|---------|------------|--|--|--|
| Counties | Cases | *Change | Fatalities | | | |
| Fulton | 2,054 | +29 | 74 | | | |
| Dougherty | 1,406 | +25 | 91 | | | |
| Dekalb | 1,396 | +47 | 24 | | | |
| Cobb | 1,100 | +28 | 51 | | | |
| Gwinnett | 1,050 | +33 | 36 | | | |
| Hall | 607 | +44 | 6 | | | |
| Clayton | 505 | +14 | 17 | | | |
| Henry | 353 | +9 | 7 | | | |
| Sumter | 311 | +9 | 14 | | | |
| Cherokee | 276 | +10 | 8 | | | |
| Lee | 272 | +3 | 15 | | | |
| Carroll | 270 | +10 | 9 | | | |
| Richmond | 258 | +20 | 10 | | | |
| Bartow | 246 | +4 | 22 | | | |
| Douglas | 226 | +6 | 6 | | | |
| Mitchell | 212 | +9 | 23 | | | |
| Muscogee | 211 | +4 | 4 | | | |
| Bibb | 192 | +4 | 1 | | | |
| Forsyth | 188 | +4 | 7 | | | |
| Chatham | 177 | +4 | 5 | | | |
| Upson | 170 | +8 | 8 | | | |
| Early | 165 | +2 | 8 | | | |
| Houston | 164 | 0 | 10 | | | |
| Coweta | 156 | +7 | 3 | | | |
| Unknown | 220 | | 0 | | | |

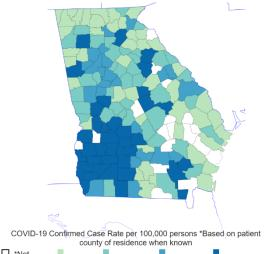
^{*} Change within the past 24 hours

Number in red indicates increase in cases

Changes in RED

| <u>Cumulative Cases</u> | | | | | | |
|-------------------------|-----------|---------|--|--|--|--|
| Positives Fatalities | | | | | | |
| Georgia | 17,669 | 673 | | | | |
| U.S. | 694,296 | 31,456 | | | | |
| World | 2,284,018 | 156,901 | | | | |

COVID-19 Confirmed Case Rate per 100,000 persons by County



Rate indicates the number of cases among Georgia residents per 100,000 population using 2019 Census data projections as the denominator. Rates for counties with fewer than 5 cases may not be accurate and are not presented

COVID-19 cases positive counties: 157

Hospitalized: 3,420

*Based on patient county of residence when known

Situation Report # 034

Hot Topic

DPH Testing Access

All symptomatic individuals will be eligible for COVID-19 testing. Priority will be given to health care workers, first responders, law enforcement, long-term care facility residents and staff.

Individuals can now be referred either by their health care provider or their local health department. Local health departments can be found on the DPH homepage at:

https//dph.georgia.gov/, under COVID-19 in Georgia.

Fatality Statistics

Median age: 75

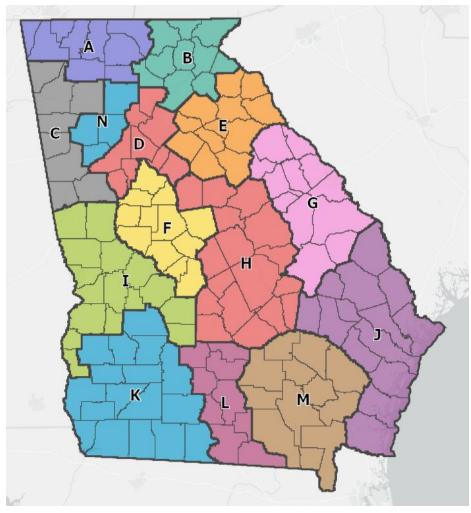
Age Range: 22-100 years Sex: Male 375 Female 297

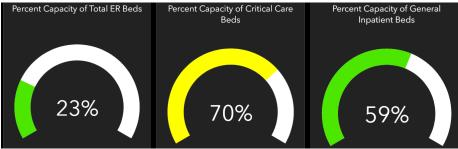
Reference

www.dph.georgia.gov www.gema.ga.gov www.cdc.gov www.coronavirus.gov www.gadoe.org

COVID-19 Hotline

RCH Regions





Medical Facility Essential Elements

| | ER Beds | | | Critical Care Beds | | General Inpatient Beds | | | |
|----------|------------|-----|-------|-----------------------|-----|---------------------------|-------|-------|-------|
| | Сар | Use | Avail | Сар | Use | Avail | Сар | Use | Avail |
| Region A | 133 | 22 | 111 | 47 | 36 | 11 | 459 | 210 | 249 |
| Region B | 185 | 22 | 163 | 156 | 112 | 44 | 684 | 444 | 240 |
| Region C | 210 | 55 | 155 | 199 | 119 | 80 | 837 | 519 | 318 |
| Region D | 1,089 | 316 | 773 | 1,233 | 848 | 385 | 4,571 | 2,589 | 1,982 |
| Region E | 142 | 32 | 110 | 70 | 46 | 24 | 633 | 371 | 262 |
| Region F | 304 | 66 | 238 | 236 | 205 | 31 | 1,531 | 1,052 | 479 |
| Region G | 231 | 34 | 197 | 182 | 113 | 69 | 1,291 | 711 | 580 |
| Region H | 90 | 17 | 73 | 45 | 29 | 16 | 270 | 125 | 145 |
| Region I | 142 | 40 | 102 | 130 | 98 | 32 | 625 | 382 | 243 |
| Region J | 301 | 59 | 242 | 205 | 142 | 63 | 1,004 | 574 | 430 |
| Region K | 177 | 36 | 141 | 145 | 104 | 41 | 680 | 434 | 246 |
| Region L | 107 | 19 | 88 | 73 | 54 | 19 | 481 | 279 | 202 |
| Region M | 84 | 19 | 65 | 60 | 37 | 23 | 325 | 139 | 186 |
| Region N | 251 | 61 | 190 | 273 | 199 | 74 | 1,126 | 787 | 339 |

Cap – Capacity Use – In Use Avail - Availability



Published April 19, 2020 1:05 pm

| Most Impacted Counties | | | | | | |
|-------------------------------|-------|---------|------------|--|--|--|
| Counties | Cases | *Change | Fatalities | | | |
| Fulton | 2110 | 56 | 75 | | | |
| Dekalb | 1452 | 56 | 24 | | | |
| Dougherty | 1422 | 16 | 94 | | | |
| Cobb | 1125 | 25 | 51 | | | |
| Gwinnett | 1099 | 49 | 38 | | | |
| Hall | 621 | 14 | 6 | | | |
| Clayton | 519 | 14 | 17 | | | |
| Henry | 367 | 14 | 7 | | | |
| Sumter | 332 | 21 | 14 | | | |
| Cherokee | 293 | 17 | 8 | | | |
| Carroll | 281 | 11 | 9 | | | |
| Lee | 272 | 0 | 15 | | | |
| Richmond | 264 | 6 | 10 | | | |
| Bartow | 248 | 2 | 22 | | | |
| Douglas | 230 | 4 | 6 | | | |
| Muscogee | 219 | 8 | 4 | | | |
| Mitchell | 213 | 1 | 23 | | | |
| Forsyth | 200 | 12 | 7 | | | |
| Bibb | 199 | 7 | 1 | | | |
| Chatham | 179 | 2 | 5 | | | |
| Upson | 170 | 0 | 8 | | | |
| Early | 169 | 4 | 8 | | | |
| Houston | 166 | 2 | 10 | | | |
| Coweta | 161 | 5 | 3 | | | |
| Unknown | 254 | | 0 | | | |

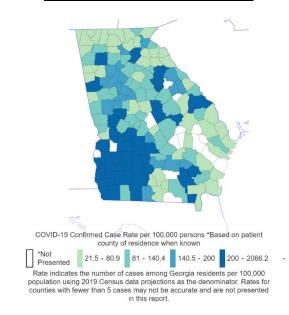
^{*} Change within the past 24 hours

Number in red indicates increase in cases

Changes in RED

| <u>Cumulative Cases</u> | | | | | | |
|-------------------------|-----------|------------|--|--|--|--|
| | Positives | Fatalities | | | | |
| Georgia | 18,301 | 687 | | | | |
| U.S. | 735,366 | 39,095 | | | | |
| World 2,356,475 162,070 | | | | | | |

COVID-19 Confirmed Case Rate per 100,000 persons by County



COVID-19 cases positive counties: 157

Hospitalized: 3,464

*Based on patient county of residence when known

Situation Report # 035

Hot Topic

DPH Testing Access

All symptomatic individuals will be eligible for COVID-19 testing. Priority will be given to health care workers, first responders, law enforcement, long-term care facility residents and staff.

Individuals can now be referred either by their health care provider or their local health department. Local health departments can be found on the DPH homepage at: https//dph.georgia.gov/. under COVID-19 in

https://dph.georgia.gov/, under COVID-19 in Georgia.

Fatality Statistics

Median age: 75

Age Range: **22-101 years**Sex: Male **381** Female **305**

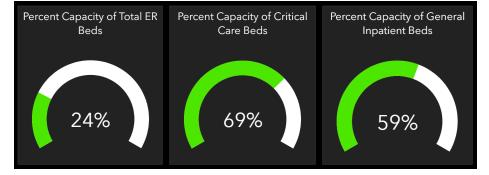
Reference

www.dph.georgia.gov www.gema.ga.gov www.cdc.gov www.coronavirus.gov www.gadoe.org

COVID-19 Hotline

RCH Regions

G K



Medical Facility Essential Elements

| | ER Beds | | Crit | Critical Care Beds | | | General Inpatient Beds | | |
|----------|------------|-----|-------|-----------------------|-----|-------|---------------------------|-------|-------|
| | Сар | Use | Avail | Сар | Use | Avail | Сар | Use | Avail |
| Region A | 133 | 19 | 114 | 47 | 38 | 9 | 459 | 208 | 251 |
| Region B | 185 | 72 | 113 | 156 | 95 | 61 | 692 | 410 | 282 |
| Region C | 210 | 36 | 174 | 199 | 120 | 79 | 837 | 523 | 314 |
| Region D | 1,089 | 306 | 783 | 1,234 | 814 | 420 | 4,549 | 2,580 | 1,969 |
| Region E | 142 | 24 | 118 | 70 | 50 | 20 | 633 | 361 | 272 |
| Region F | 304 | 62 | 242 | 225 | 201 | 24 | 1,491 | 1,019 | 472 |
| Region G | 231 | 67 | 164 | 182 | 120 | 62 | 1,291 | 651 | 640 |
| Region H | 90 | 22 | 68 | 45 | 33 | 12 | 270 | 116 | 154 |
| Region I | 142 | 39 | 103 | 130 | 99 | 31 | 625 | 383 | 242 |
| Region J | 301 | 45 | 256 | 205 | 155 | 50 | 1,004 | 572 | 432 |
| Region K | 177 | 32 | 145 | 146 | 98 | 48 | 685 | 442 | 243 |
| Region L | 107 | 14 | 93 | 73 | 53 | 20 | 481 | 266 | 215 |
| Region M | 84 | 20 | 64 | 60 | 33 | 27 | 325 | 154 | 171 |
| Region N | 251 | 60 | 191 | 273 | 193 | 80 | 1,126 | 800 | 326 |

Cap – Capacity Use – In Use Avail - Availability



Published April 20, 2020 1:20 pm

| Most Impacted Counties | | | | | | |
|-------------------------------|-------|---------|------------|--|--|--|
| Counties | Cases | *Change | Fatalities | | | |
| Fulton | 2,174 | 64 | 78 | | | |
| Dekalb | 1,508 | 56 | 25 | | | |
| Dougherty | 1,436 | 14 | 97 | | | |
| Cobb | 1,174 | 49 | 54 | | | |
| Gwinnett | 1,164 | 65 | 42 | | | |
| Hall | 649 | 28 | 9 | | | |
| Clayton | 535 | 16 | 18 | | | |
| Henry | 380 | 13 | 8 | | | |
| Sumter | 332 | 0 | 16 | | | |
| Cherokee | 312 | 19 | 8 | | | |
| Carroll | 282 | 1 | 9 | | | |
| Lee | 273 | 1 | 16 | | | |
| Richmond | 273 | 9 | 10 | | | |
| Bartow | 250 | 2 | 22 | | | |
| Douglas | 239 | 9 | 6 | | | |
| Muscogee | 228 | 9 | 4 | | | |
| Mitchell | 206 | 7 | 23 | | | |
| Forsyth | 205 | 5 | 7 | | | |
| Bibb | 204 | 5 | 1 | | | |
| Chatham | 185 | 6 | 6 | | | |
| Houston | 178 | 12 | 10 | | | |
| Upson | 174 | 4 | 10 | | | |
| Early | 173 | 4 | 8 | | | |
| Coweta | 168 | 7 | 3 | | | |
| Unknown | 266 | | 0 | | | |

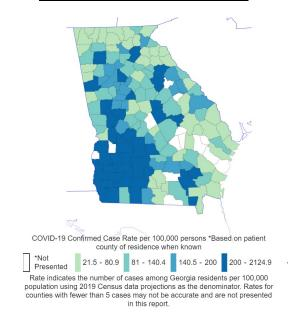
^{*} Change within the past 24 hours

Number in red indicates increase in cases

Changes in RED

| <u>Cumulative Cases</u> | | | | | | |
|-------------------------|-----------|---------|--|--|--|--|
| Positives Fatalities | | | | | | |
| Georgia | 18,947 | 733 | | | | |
| U.S. | 761,991 | 40,724 | | | | |
| World | 2,432,092 | 166,794 | | | | |

COVID-19 Confirmed Case Rate per 100,000 persons by County



COVID-19 cases positive counties: 157

Hospitalized: 3,550

*Based on patient county of residence when known

Situation Report # 036

Hot Topic

DPH Testing Access

All symptomatic individuals will be eligible for COVID-19 testing. Priority will be given to health care workers, first responders, law enforcement, long-term care facility residents and staff.

Individuals can now be referred either by their health care provider or their local health department. Local health departments can be found on the DPH homepage at:

https://dph.georgia.gov/, under COVID-19 in Georgia.

Fatality Statistics

Median age: 75

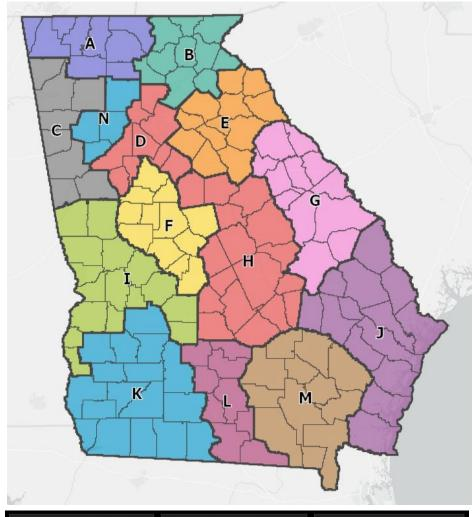
Age Range: 22-101 years Sex: Male 410 Female 323

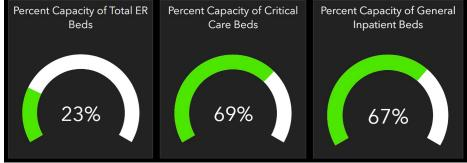
<u>Reference</u>

www.dph.georgia.gov www.gema.ga.gov www.cdc.gov www.coronavirus.gov www.gadoe.org

COVID-19 Hotline

RCH Regions





Medical Facility Essential Elements

| | ER Beds | | Crit | Critical Care Beds | | General Inpatient Beds | | | |
|----------|------------|-----|-------|-----------------------|-----|---------------------------|-------|-------|-------|
| | Сар | Use | Avail | Сар | Use | Avail | Сар | Use | Avail |
| Region A | 133 | 17 | 116 | 47 | 25 | 22 | 461 | 183 | 278 |
| Region B | 185 | 24 | 161 | 156 | 93 | 63 | 686 | 460 | 226 |
| Region C | 210 | 49 | 161 | 199 | 113 | 86 | 837 | 1,649 | -812 |
| Region D | 1,089 | 324 | 765 | 1,233 | 830 | 403 | 4,551 | 2,523 | 2,028 |
| Region E | 142 | 22 | 120 | 70 | 49 | 21 | 633 | 377 | 256 |
| Region F | 304 | 72 | 232 | 228 | 221 | 7 | 1,491 | 1,069 | 422 |
| Region G | 231 | 45 | 186 | 182 | 112 | 70 | 1,291 | 675 | 616 |
| Region H | 90 | 15 | 75 | 45 | 30 | 15 | 270 | 124 | 146 |
| Region I | 142 | 40 | 102 | 130 | 92 | 38 | 625 | 386 | 239 |
| Region J | 301 | 45 | 256 | 204 | 148 | 56 | 1,004 | 592 | 412 |
| Region K | 177 | 33 | 144 | 152 | 100 | 52 | 714 | 445 | 269 |
| Region L | 107 | 19 | 88 | 73 | 50 | 23 | 481 | 253 | 228 |
| Region M | 84 | 19 | 65 | 60 | 29 | 31 | 325 | 164 | 161 |
| Region N | 251 | 80 | 171 | 272 | 199 | 73 | 1,096 | 810 | 286 |

Cap – Capacity

Use – In Use

Avail - Availability



Published April 21, 2020 1:25 pm

| Most Impacted Counties | | | | | | |
|-------------------------------|-------|---------|------------|--|--|--|
| Counties | Cases | *Change | Fatalities | | | |
| Fulton | 2,208 | +34 | 82 | | | |
| Dekalb | 1,534 | +26 | 29 | | | |
| Dougherty | 1,446 | +10 | 103 | | | |
| Gwinnett | 1,222 | +58 | 42 | | | |
| Cobb | 1,215 | +41 | 59 | | | |
| Hall | 720 | +71 | 9 | | | |
| Clayton | 546 | +11 | 20 | | | |
| Henry | 384 | +4 | 11 | | | |
| Sumter | 333 | +1 | 18 | | | |
| Cherokee | 322 | +10 | 10 | | | |
| Carroll | 307 | +25 | 11 | | | |
| Richmond | 295 | +22 | 12 | | | |
| Lee | 277 | +4 | 17 | | | |
| Bartow | 256 | +6 | 24 | | | |
| Douglas | 244 | +5 | 7 | | | |
| Muscogee | 234 | +6 | 4 | | | |
| Mitchell | 214 | +8 | 23 | | | |
| Forsyth | 213 | +8 | 8 | | | |
| Bibb | 203 | (1) | 2 | | | |
| Chatham | 185 | 0 | 6 | | | |
| Houston | 185 | +7 | 12 | | | |
| Upson | 179 | +5 | 11 | | | |
| Early | 173 | 0 | 10 | | | |
| Coweta | 170 | +2 | 4 | | | |
| Unknown | 470 | | 0 | | | |

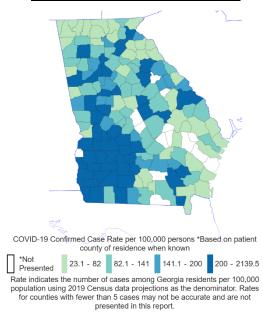
^{*} Change within the past 24 hours

Number in red indicates increase in cases

Changes in RED

| <u>Cumulative Cases</u> | | | | | |
|-------------------------|-----------|---------|--|--|--|
| Positives Fatalities | | | | | |
| Georgia | 19,881 | 799 | | | |
| U.S. | 788,920 | 42,458 | | | |
| World | 2,501,156 | 171,810 | | | |

COVID-19 Confirmed Case Rate per 100,000 persons by County



COVID-19 cases positive counties: 157

Hospitalized: 3,779

*Based on patient county of residence when known

Situation Report # 037

Hot Topic

Virtual Screening for COVID-19

Free virtual screenings for COVID-19 are now available 24/7 through Augusta University Health's website or through the AU Health ExpressCare App.

Learn more at:

https://www.augustahealth.org/expresscare/covid-19-virtual-screening.

Fatality Statistics

Median age: 75

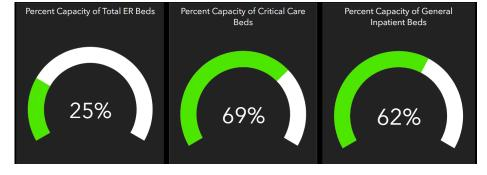
Age Range: **22-101 years**Sex: Male **434** Female **365**

Reference

www.dph.georgia.gov www.gema.ga.gov www.cdc.gov www.coronavirus.gov www.gadoe.org

COVID-19 Hotline

G K M.



Medical Facility Essential Elements

| | ER Beds | | Critical Care Beds | | General Inpatient Beds | | | | |
|----------|------------|-----|-----------------------|-------|---------------------------|-------|-------|-------|-------|
| | Сар | Use | Avail | Сар | Use | Avail | Сар | Use | Avail |
| Region A | 133 | 27 | 106 | 47 | 25 | 22 | 461 | 186 | 275 |
| Region B | 185 | 26 | 159 | 156 | 97 | 59 | 694 | 491 | 203 |
| Region C | 210 | 42 | 168 | 191 | 117 | 74 | 837 | 553 | 284 |
| Region D | 1,089 | 328 | 761 | 1,234 | 829 | 402 | 4,757 | 2,711 | 2,046 |
| Region E | 142 | 31 | 111 | 70 | 48 | 22 | 632 | 383 | 249 |
| Region F | 304 | 68 | 236 | 228 | 200 | 28 | 1,494 | 1,098 | 396 |
| Region G | 231 | 55 | 176 | 182 | 115 | 67 | 1,291 | 724 | 567 |
| Region H | 90 | 24 | 66 | 45 | 35 | 10 | 265 | 136 | 129 |
| Region I | 142 | 42 | 100 | 133 | 103 | 30 | 636 | 425 | 211 |
| Region J | 301 | 62 | 239 | 204 | 147 | 57 | 1,004 | 629 | 375 |
| Region K | 177 | 43 | 134 | 147 | 98 | 49 | 701 | 447 | 254 |
| Region L | 107 | 25 | 82 | 73 | 55 | 18 | 481 | 260 | 221 |
| Region M | 84 | 19 | 65 | 60 | 33 | 27 | 325 | 184 | 141 |
| Region N | 251 | 73 | 178 | 277 | 200 | 77 | 1,167 | 844 | 323 |



Published April 22, 2020 1:25 pm

| Most Impacted Counties | | | | | |
|------------------------|-------|---------|------------|--|--|
| Counties | Cases | *Change | Fatalities | | |
| Fulton | 2,222 | +14 | 84 | | |
| Dekalb | 1,587 | +53 | 30 | | |
| Dougherty | 1,468 | +22 | 107 | | |
| Gwinnett | 1,263 | +41 | 46 | | |
| Cobb | 1,259 | +44 | 61 | | |
| Hall | 778 | +58 | 9 | | |
| Clayton | 548 | +2 | 21 | | |
| Henry | 388 | +4 | 10 | | |
| Sumter | 341 | +8 | 20 | | |
| Cherokee | 331 | +9 | 10 | | |
| Carroll | 311 | +4 | 11 | | |
| Richmond | 309 | +14 | 13 | | |
| Lee | 292 | +15 | 17 | | |
| Mitchell | 278 | +64 | 23 | | |
| Bartow | 258 | +2 | 27 | | |
| Douglas | 253 | +9 | 8 | | |
| Muscogee | 237 | +3 | 4 | | |
| Forsyth | 223 | +10 | 8 | | |
| Bibb | 217 | +14 | 4 | | |
| Chatham | 193 | +8 | 6 | | |
| Houston | 188 | +3 | 13 | | |
| Upson | 186 | +7 | 12 | | |
| Early | 176 | +3 | 12 | | |
| Coweta | 168 | (2) | 4 | | |
| Unknown | 667 | | 0 | | |

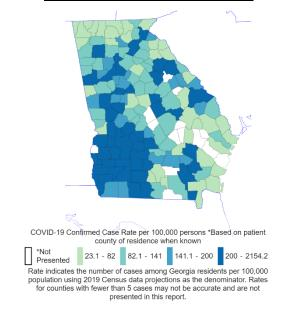
^{*} Change within the past 24 hours

Number in red indicates increase in cases

Changes in RED

| Cumulative Cases | | | | |
|------------------|-----------|------------|--|--|
| | Positives | Fatalities | | |
| Georgia | 20,740 | 836 | | |
| U.S. | 830,789 | 45,638 | | |
| World | 2,603,147 | 180,784 | | |

COVID-19 Confirmed Case Rate per 100,000 persons by County



COVID-19 cases positive counties: 157

Hospitalized: 3,959

*Based on patient county of residence when known

Situation Report # 038

Hot Topic

Expanded COVID-19 Testing

COVID-19 testing has expanded in Georgia, but you still need a referral. There are three ways to get one: You can be referred by your healthcare provider. You can also call your local Health Department for a referral. Augusta University Health provides 24/7 free virtual screenings on their website or on the AU Health ExpressCare app. You can learn more by visiting their website: https://www.augustahealth.org/ex.../covid-19-virtual-screening. All testing is free.

Fatality Statistics

Median age: **75**

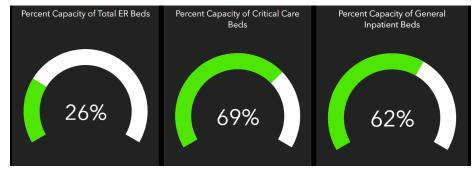
Age Range: **22-101 years**Sex: Male **457** Female **379**

Reference

www.dph.georgia.gov www.gema.ga.gov www.cdc.gov www.coronavirus.gov www.gadoe.org

COVID-19 Hotline

G K M.



Medical Facility Essential Elements

| | ER Beds | | Crit | ical Ca Beds | are | General Inpatient Beds | | | |
|----------|------------|-----|-------|-----------------|-----|---------------------------|-------|-------|-------|
| | Сар | Use | Avail | Сар | Use | Avail | Сар | Use | Avail |
| Region A | 133 | 28 | 105 | 47 | 31 | 16 | 461 | 182 | 279 |
| Region B | 185 | 41 | 144 | 156 | 98 | 58 | 666 | 475 | 191 |
| Region C | 210 | 55 | 155 | 191 | 116 | 75 | 837 | 553 | 284 |
| Region D | 1,089 | 352 | 737 | 1,235 | 838 | 397 | 4,682 | 2,784 | 1,898 |
| Region E | 142 | 30 | 112 | 70 | 43 | 27 | 630 | 390 | 240 |
| Region F | 304 | 73 | 231 | 230 | 194 | 36 | 1,496 | 1,104 | 392 |
| Region G | 231 | 46 | 185 | 182 | 108 | 74 | 1,291 | 768 | 523 |
| Region H | 90 | 21 | 69 | 45 | 35 | 10 | 270 | 157 | 113 |
| Region I | 142 | 44 | 98 | 133 | 104 | 29 | 753 | 437 | 316 |
| Region J | 301 | 56 | 245 | 204 | 139 | 65 | 1,004 | 636 | 368 |
| Region K | 161 | 33 | 128 | 149 | 91 | 58 | 745 | 456 | 289 |
| Region L | 107 | 16 | 91 | 73 | 56 | 17 | 481 | 268 | 213 |
| Region M | 84 | 21 | 63 | 60 | 40 | 20 | 325 | 202 | 123 |
| Region N | 251 | 68 | 183 | 280 | 217 | 63 | 1,301 | 890 | 411 |



Published April 23, 2020 1:25 pm

| Most Impacted Counties | | | | | |
|------------------------|-------|---------|------------|--|--|
| Counties | Cases | *Change | Fatalities | | |
| Fulton | 2,308 | +86 | 86 | | |
| Dekalb | 1,639 | +52 | 33 | | |
| Dougherty | 1,479 | +11 | 110 | | |
| Gwinnett | 1,304 | +41 | 46 | | |
| Cobb | 1,284 | +25 | 65 | | |
| Hall | 932 | +154 | 9 | | |
| Clayton | 600 | +52 | 21 | | |
| Henry | 402 | +14 | 10 | | |
| Cherokee | 348 | +17 | 10 | | |
| Sumter | 344 | +3 | 21 | | |
| Richmond | 331 | +22 | 14 | | |
| Carroll | 305 | (6) | 11 | | |
| Lee | 295 | +3 | 18 | | |
| Mitchell | 284 | +6 | 23 | | |
| Douglas | 262 | +9 | 8 | | |
| Bartow | 259 | +1 | 27 | | |
| Muscogee | 252 | +15 | 4 | | |
| Forsyth | 231 | +8 | 8 | | |
| Bibb | 227 | +10 | 5 | | |
| Chatham | 199 | +6 | 6 | | |
| Houston | 191 | +3 | 13 | | |
| Upson | 188 | +2 | 14 | | |
| Early | 186 | +10 | 15 | | |
| Coweta | 173 | +5 | 4 | | |
| Unknown | 536 | | 1 | | |

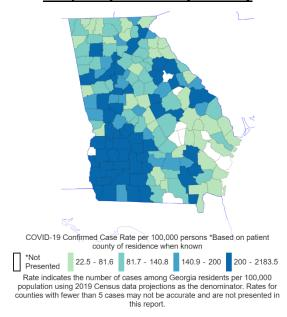
^{*} Change within the past 24 hours

Number in red indicates increase in cases

Changes in RED

| Cumulative Cases | | | | |
|------------------|-----------|------------|--|--|
| | Positives | Fatalities | | |
| Georgia | 21,512 | 872 | | |
| U.S. | 845,959 | 46,972 | | |
| World | 2,665,122 | 186,131 | | |

COVID-19 Confirmed Case Rate per 100,000 persons by County



COVID-19 cases positive counties: 157

Hospitalized: 4,069

*Based on patient county of residence when known

Situation Report # 039

Hot Topic

Walgreens to Open Drive-Thru Rapid COVID-19
Testing in Alpharetta

Governor Brian P. Kemp announced today that Walgreens will open a drive-thru rapid COVID-19 testing site at one of their locations in Alpharetta beginning Friday, April 24. Testing at this location is available by appointment only, and only to individuals who meet eligibility criteria established by the Centers for Disease Control and Prevention (CDC).

Fatality Statistics

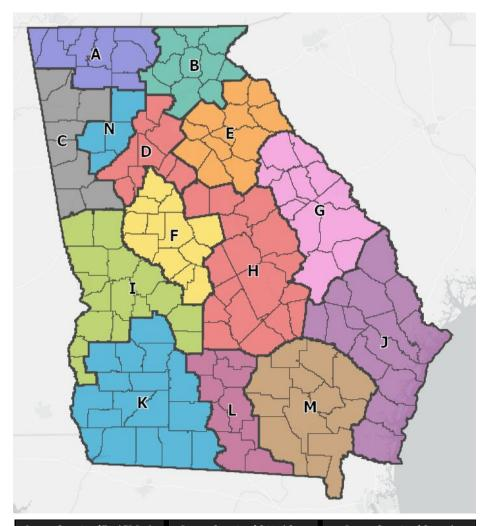
Median age: 75

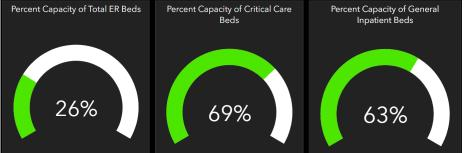
Age Range: **22-101 years**Sex: Male **478** Female **393**

Reference

www.dph.georgia.gov www.gema.ga.gov www.cdc.gov www.coronavirus.gov www.gadoe.org

COVID-19 Hotline





Medical Facility Essential Elements

| | ER Beds | | Crit | ical Ca Beds | are | Gen | eral Inpa Beds | tient | |
|----------|------------|-----|-------|-----------------|-----|-------|-------------------|-------|-------|
| | Сар | Use | Avail | Сар | Use | Avail | Сар | Use | Avail |
| Region A | 133 | 22 | 111 | 47 | 31 | 16 | 461 | 172 | 289 |
| Region B | 185 | 108 | 77 | 156 | 119 | 37 | 696 | 514 | 182 |
| Region C | 210 | 62 | 148 | 191 | 113 | 78 | 837 | 552 | 285 |
| Region D | 1,089 | 305 | 784 | 1,217 | 817 | 400 | 4,598 | 2,679 | 1,919 |
| Region E | 142 | 21 | 121 | 70 | 44 | 26 | 633 | 413 | 220 |
| Region F | 304 | 63 | 241 | 230 | 206 | 24 | 1,490 | 1,113 | 377 |
| Region G | 231 | 48 | 183 | 182 | 112 | 70 | 1,291 | 789 | 502 |
| Region H | 90 | 18 | 72 | 45 | 39 | 6 | 270 | 160 | 110 |
| Region I | 142 | 47 | 95 | 126 | 104 | 22 | 776 | 459 | 317 |
| Region J | 301 | 72 | 229 | 204 | 139 | 65 | 1,004 | 633 | 371 |
| Region K | 161 | 25 | 136 | 147 | 88 | 59 | 743 | 461 | 282 |
| Region L | 107 | 18 | 89 | 73 | 49 | 24 | 481 | 267 | 214 |
| Region M | 84 | 14 | 70 | 60 | 40 | 20 | 325 | 185 | 140 |
| Region N | 251 | 62 | 189 | 288 | 205 | 83 | 1,152 | 882 | 270 |



Published April 24, 2020 2:45 pm

| Most Impacted Counties | | | | | | |
|-------------------------------|-------|---------|------------|--|--|--|
| Counties | Cases | *Change | Fatalities | | | |
| Fulton | 2,468 | +160 | 90 | | | |
| Dekalb | 1,709 | +70 | 35 | | | |
| Dougherty | 1,487 | +8 | 108 | | | |
| Gwinnett | 1,366 | +62 | 46 | | | |
| Cobb | 1,343 | +59 | 69 | | | |
| Hall | 984 | +52 | 9 | | | |
| Clayton | 623 | +23 | 21 | | | |
| Henry | 418 | +16 | 10 | | | |
| Cherokee | 365 | +17 | 10 | | | |
| Richmond | 344 | +13 | 14 | | | |
| Sumter | 344 | 0 | 21 | | | |
| Carroll | 317 | +12 | 11 | | | |
| Lee | 298 | +3 | 19 | | | |
| Mitchell | 290 | +6 | 24 | | | |
| Douglas | 274 | +12 | 8 | | | |
| Bartow | 265 | +6 | 28 | | | |
| Muscogee | 258 | +6 | 4 | | | |
| Forsyth | 240 | +9 | 8 | | | |
| Bibb | 236 | +9 | 5 | | | |
| Houston | 203 | +12 | 13 | | | |
| Chatham | 200 | +1 | 6 | | | |
| Upson | 193 | +5 | 14 | | | |
| Early | 184 | (2) | 15 | | | |
| Coweta | 182 | +9 | 4 | | | |
| Unknown | 412 | | 0 | | | |

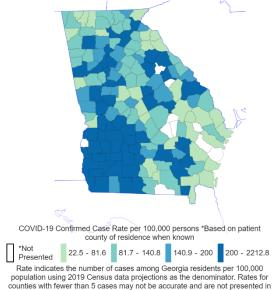
^{*} Change within the past 24 hours

Number in red indicates increase in cases

Changes in RED

| <u>Cumulative Cases</u> | | | | |
|-------------------------|-----------|------------|--|--|
| | Positives | Fatalities | | |
| Georgia | 22,147 | 892 | | |
| U.S. | 883,826 | 50,373 | | |
| World | 2,766,611 | 194,456 | | |

COVID-19 Confirmed Case Rate per 100,000 persons by County



COVID-19 cases positive counties: 157

Hospitalized: 4,221

*Based on patient county of residence when known

Situation Report # 040

Hot Topic

Walgreens to Open Drive-Thru Rapid **COVID-19 Testing in Alpharetta**

Governor Brian P. Kemp announced that Walgreens will open a drive-thru rapid COVID-19 testing site at one of their locations in Alpharetta beginning today, April 24, 2020.

Testing at this location is available by appointment only, and only to individuals who meet eligibility criteria established by the Centers for Disease Control and Prevention (CDC). The testing site will be open seven days a week, 9 AM to 5 PM.

Fatality Statistics

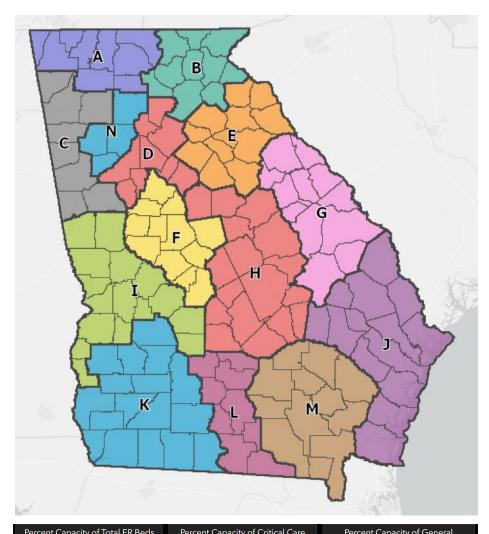
Median age: 75

Age Range: 22-101 years Sex: Male **486** Female **405**

Reference

www.dph.georgia.gov www.gema.ga.gov www.cdc.gov www.coronavirus.gov www.gadoe.org

COVID-19 Hotline



| referr Capacity of Total Ex Beds | Beds | Inpatient Beds |
|----------------------------------|------|----------------|
| | | |
| 25% | 70% | 62% |
| | | |

Medical Facility Essential Elements

| | ER | | Crit | Critical Care | | General Inpatient | | | |
|----------|-------|-----|-------|---------------|-----|-------------------|-------|-------|-------|
| | Beds | | Beds | | | Beds | | | |
| | Сар | Use | Avail | Сар | Use | Avail | Сар | Use | Avail |
| Region A | 133 | 19 | 114 | 47 | 27 | 20 | 461 | 171 | 290 |
| Region B | 185 | 35 | 150 | 156 | 102 | 54 | 701 | 465 | 236 |
| Region C | 210 | 56 | 154 | 191 | 103 | 88 | 837 | 571 | 266 |
| Region D | 1,089 | 336 | 753 | 1,219 | 842 | 377 | 4,581 | 2,699 | 1,882 |
| Region E | 142 | 27 | 115 | 70 | 46 | 24 | 633 | 418 | 215 |
| Region F | 304 | 72 | 232 | 230 | 200 | 30 | 1,489 | 1,120 | 369 |
| Region G | 231 | 61 | 170 | 182 | 122 | 60 | 1,291 | 743 | 548 |
| Region H | 90 | 12 | 78 | 45 | 36 | 9 | 269 | 143 | 126 |
| Region I | 142 | 41 | 101 | 124 | 99 | 25 | 776 | 450 | 326 |
| Region J | 301 | 43 | 258 | 204 | 137 | 67 | 1,004 | 612 | 392 |
| Region K | 161 | 30 | 131 | 135 | 90 | 45 | 720 | 451 | 269 |
| Region L | 107 | 22 | 85 | 73 | 47 | 26 | 481 | 275 | 206 |
| Region M | 84 | 12 | 72 | 60 | 43 | 17 | 325 | 165 | 160 |
| Region N | 251 | 77 | 174 | 283 | 208 | 75 | 1,159 | 886 | 273 |



Published April 25, 2020 1:15 pm

| Most Impacted Counties | | | | | | |
|-------------------------------|-------|---------|------------|--|--|--|
| Counties | Cases | *Change | Fatalities | | | |
| Fulton | 2,509 | +41 | 91 | | | |
| Dekalb | 1,734 | +25 | 36 | | | |
| Dougherty | 1,467 | (20) | 108 | | | |
| Gwinnett | 1,421 | +55 | 46 | | | |
| Cobb | 1,377 | +34 | 73 | | | |
| Hall | 1,027 | +43 | 9 | | | |
| Clayton | 632 | +9 | 21 | | | |
| Henry | 424 | +6 | 10 | | | |
| Cherokee | 371 | +6 | 10 | | | |
| Richmond | 355 | +11 | 14 | | | |
| Sumter | 349 | +5 | 21 | | | |
| Carroll | 321 | +4 | 11 | | | |
| Lee | 297 | (1) | 18 | | | |
| Mitchell | 288 | (2) | 25 | | | |
| Douglas | 276 | +2 | 8 | | | |
| Bartow | 274 | +9 | 28 | | | |
| Muscogee | 260 | +2 | 4 | | | |
| Bibb | 244 | +8 | 6 | | | |
| Forsyth | 244 | +4 | 8 | | | |
| Chatham | 206 | +6 | 6 | | | |
| Houston | 206 | +3 | 13 | | | |
| Upson | 194 | +1 | 14 | | | |
| Early | 188 | +4 | 15 | | | |
| Coweta | 187 | +5 | 4 | | | |
| Unknown | 441 | | 0 | | | |

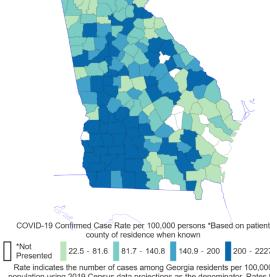
^{*} Change within the past 24 hours

Number in red indicates increase in cases

Changes in RED

| <u>Cumulative Cases</u> | | | | | | | |
|-------------------------|-----------|---------|--|--|--|--|--|
| Positives Fatalities | | | | | | | |
| Georgia | 22,695 | 904 | | | | | |
| U.S. | 919,066 | 52,100 | | | | | |
| World | 2,858,489 | 199,874 | | | | | |

COVID-19 Confirmed Case Rate per 100,000 persons by County



Rate indicates the number of cases among Georgia residents per 100,000 population using 2019 Census data projections as the denominator. Rates for counties with fewer than 5 cases may not be accurate and are not presented in this report.

COVID-19 cases positive counties: 157

Hospitalized: 4,326

*Based on patient county of residence when known

Situation Report # 041

Hot Topic

Additional COVID-19 Testing Sites Online in Georgia

The Georgia Department of Public Health has released a list of all active specimen collection sites for COVID-19 testing in Georgia. The list contains 48 active testing sites across the state.

Visits to these sites are by **referral or appointment only**, and Georgians should contact their medical provider, local public health officials, or other contacts listed for information.

To see the specimen collection site list, visit: https://gov.georgia.gov/press-releases/2020-04-24/additional-covid-19-testing-sites-online-georgia.

Fatality Statistics

Median age: **75**

Age Range: **22-101 years**Sex: Male **489** Female **412**

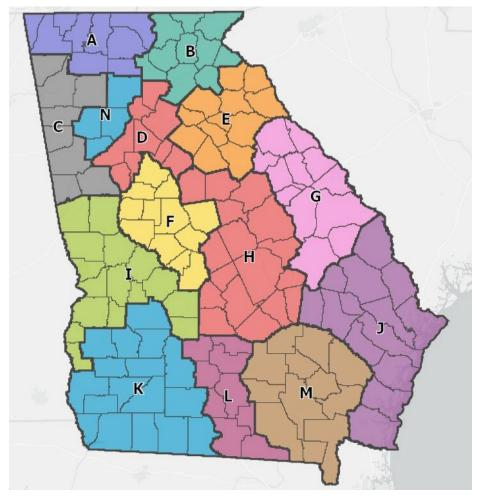
<u>Reference</u>

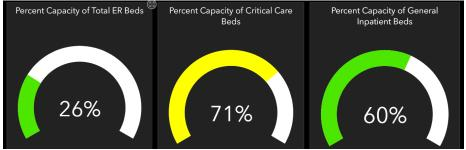
www.dph.georgia.gov www.gema.ga.gov www.cdc.gov www.coronavirus.gov www.gadoe.org

COVID-19 Hotline

(844) 442-2681

COVID2019 SITREP-V5





Medical Facility Essential Elements

| | ER Beds | | Critical Care Beds | | General Inpatient Beds | | | | |
|----------|------------|-----|-----------------------|-------|---------------------------|-------|-------|-------|-------|
| | Сар | Use | Avail | Сар | Use | Avail | Сар | Use | Avail |
| Region A | 133 | 27 | 106 | 47 | 30 | 17 | 461 | 151 | 310 |
| Region B | 185 | 93 | 92 | 156 | 96 | 60 | 702 | 458 | 244 |
| Region C | 210 | 65 | 145 | 191 | 109 | 82 | 837 | 538 | 299 |
| Region D | 1,089 | 324 | 765 | 1,266 | 882 | 384 | 4,664 | 2,699 | 1,965 |
| Region E | 142 | 25 | 117 | 70 | 53 | 17 | 633 | 426 | 207 |
| Region F | 304 | 72 | 232 | 229 | 215 | 14 | 1,489 | 1,077 | 412 |
| Region G | 231 | 46 | 185 | 182 | 119 | 63 | 1,291 | 755 | 536 |
| Region H | 90 | 19 | 71 | 45 | 33 | 12 | 260 | 114 | 146 |
| Region I | 142 | 52 | 90 | 124 | 97 | 27 | 776 | 429 | 347 |
| Region J | 301 | 32 | 269 | 204 | 139 | 65 | 1,004 | 545 | 459 |
| Region K | 161 | 26 | 135 | 137 | 89 | 48 | 701 | 412 | 289 |
| Region L | 107 | 21 | 86 | 73 | 48 | 25 | 481 | 249 | 232 |
| Region M | 84 | 14 | 70 | 59 | 42 | 17 | 325 | 140 | 185 |
| Region N | 251 | 75 | 176 | 283 | 211 | 72 | 1,159 | 885 | 274 |



Published April 26, 2020 2:30 pm

| Most Impacted Counties | | | | | | |
|-------------------------------|-------|---------|------------|--|--|--|
| Counties | Cases | *Change | Fatalities | | | |
| Fulton | 2,542 | 33 | 92 | | | |
| Dekalb | 1,798 | 64 | 36 | | | |
| Gwinnett | 1,495 | 74 | 46 | | | |
| Dougherty | 1,469 | 2 | 108 | | | |
| Cobb | 1,411 | 34 | 75 | | | |
| Hall | 1,033 | 6 | 11 | | | |
| Clayton | 641 | 9 | 21 | | | |
| Henry | 450 | 26 | 10 | | | |
| Cherokee | 374 | 3 | 10 | | | |
| Richmond | 356 | 1 | 14 | | | |
| Sumter | 355 | 6 | 21 | | | |
| Carroll | 325 | 4 | 11 | | | |
| Lee | 300 | 3 | 18 | | | |
| Mitchell | 290 | 2 | 26 | | | |
| Bartow | 285 | 11 | 28 | | | |
| Douglas | 276 | 0 | 8 | | | |
| Muscogee | 273 | 13 | 4 | | | |
| Forsyth | 252 | 8 | 8 | | | |
| Bibb | 248 | 4 | 6 | | | |
| Houston | 209 | 3 | 13 | | | |
| Chatham | 205 | (1) | 6 | | | |
| Upson | 197 | 3 | 14 | | | |
| Early | 196 | 8 | 15 | | | |
| Spalding | 189 | 20 | 8 | | | |
| Unknown | 620 | | 0 | | | |

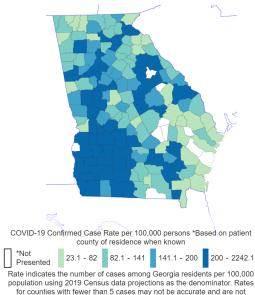
^{*} Change within the past 24 hours

Number in red indicates increase in cases

Changes in RED

| <u>Cumulative Cases</u> | | | | | | | |
|-------------------------|-----------|---------|--|--|--|--|--|
| Positives Fatalities | | | | | | | |
| Georgia | 23,401 | 912 | | | | | |
| U.S. | 941,628 | 54,024 | | | | | |
| World | 2,920,660 | 203,670 | | | | | |

COVID-19 Confirmed Case Rate per 100,000 persons by County



presented in this report.

COVID-19 cases positive counties: 157

Hospitalized: 4,359

*Based on patient county of residence when known

Situation Report # 042

Hot Topic

Day of Prayer Service

Governor Brian P. Kemp, Lieutenant Governor Geoff Duncan, Speaker David Ralston and faith leaders from across Georgia will hold a Day of Prayer service in the rotunda of the Georgia State Capitol on April 27 at 10 a.m.

As the state continues to battle COVID-19, Kemp, Duncan, and Ralston are calling on all Georgians and members of the faith community around the state to participate by posting videos of their prayers on social media throughout the day.For more information, visit https://gov.georgia.gov/press-releases/2020-04-24/gov-kemp-lt-gov-duncan-speaker-ralston-faith-leaders-hold-day-prayer

Fatality Statistics

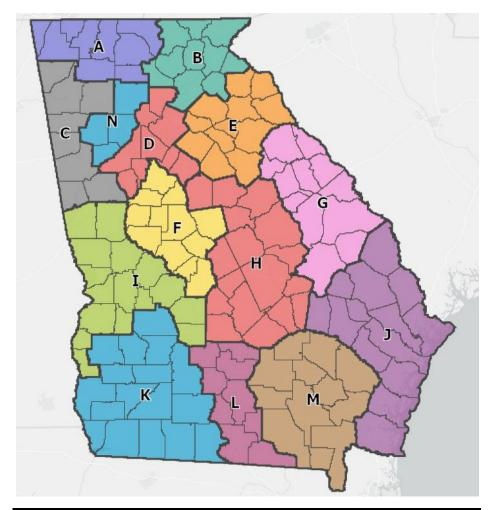
Median age: 75

Age Range: **22-101 years**Sex: Male **497** Female **415**

Reference

www.dph.georgia.gov www.gema.ga.gov www.cdc.gov www.coronavirus.gov www.gadoe.org

COVID-19 Hotline





Medical Facility Essential Elements

| | ER Beds | | Critical Care Beds | | General Inpatient Beds | | | | |
|----------|------------|-----|-----------------------|-------|---------------------------|-------|-------|-------|-------|
| | Сар | Use | Avail | Сар | Use | Avail | Сар | Use | Avail |
| Region A | 133 | 20 | 113 | 47 | 38 | 9 | 461 | 128 | 333 |
| Region B | 185 | 33 | 152 | 156 | 81 | 75 | 702 | 451 | 251 |
| Region C | 210 | 54 | 156 | 191 | 109 | 82 | 837 | 529 | 308 |
| Region D | 1,089 | 352 | 737 | 1,266 | 843 | 423 | 4,808 | 2,845 | 1,963 |
| Region E | 142 | 36 | 106 | 70 | 44 | 26 | 633 | 422 | 211 |
| Region F | 304 | 76 | 228 | 228 | 205 | 23 | 1,489 | 1,026 | 463 |
| Region G | 231 | 70 | 161 | 182 | 103 | 79 | 1,291 | 742 | 549 |
| Region H | 90 | 17 | 73 | 45 | 32 | 13 | 260 | 142 | 118 |
| Region I | 142 | 54 | 88 | 124 | 99 | 25 | 776 | 389 | 387 |
| Region J | 301 | 56 | 254 | 204 | 141 | 63 | 1,004 | 539 | 465 |
| Region K | 161 | 31 | 130 | 139 | 90 | 49 | 701 | 436 | 265 |
| Region L | 107 | 12 | 95 | 73 | 52 | 21 | 481 | 254 | 227 |
| Region M | 84 | 16 | 68 | 60 | 42 | 18 | 325 | 153 | 172 |
| Region N | 251 | 79 | 172 | 283 | 204 | 79 | 1,159 | 873 | 286 |



Published April 27, 2020 2:00 pm

| Most Impacted Counties | | | | | | | | | | |
|-----------------------------------|-------|----|-----|--|--|--|--|--|--|--|
| Counties Cases *Change Fatalities | | | | | | | | | | |
| Fulton | 2,593 | 51 | 95 | | | | | | | |
| DeKalb | 1,821 | 23 | 36 | | | | | | | |
| Gwinnett | 1,520 | 25 | 50 | | | | | | | |
| Dougherty | 1,474 | 5 | 108 | | | | | | | |
| Cobb | 1,452 | 41 | 75 | | | | | | | |
| Hall | 1,039 | 6 | 11 | | | | | | | |
| Clayton | 643 | 2 | 21 | | | | | | | |
| Henry | 455 | 5 | 10 | | | | | | | |
| Cherokee | 376 | 2 | 10 | | | | | | | |
| Richmond | 369 | 13 | 14 | | | | | | | |
| Sumter | 361 | 6 | 23 | | | | | | | |
| Carroll | 329 | 4 | 12 | | | | | | | |
| Lee | 302 | 2 | 18 | | | | | | | |
| Mitchell | 293 | 3 | 26 | | | | | | | |
| Bartow | 288 | 3 | 28 | | | | | | | |
| Douglas | 281 | 5 | 10 | | | | | | | |
| Muscogee | 280 | 7 | 4 | | | | | | | |
| Forsyth | 260 | 8 | 8 | | | | | | | |
| Bibb | 252 | 4 | 7 | | | | | | | |
| Houston | 211 | 2 | 13 | | | | | | | |
| Chatham | 206 | 1 | 7 | | | | | | | |
| Upson | 200 | 3 | 15 | | | | | | | |
| Early | 199 | 3 | 15 | | | | | | | |
| Spalding | 192 | 3 | 8 | | | | | | | |
| Unknown | 633 | 13 | 1 | | | | | | | |

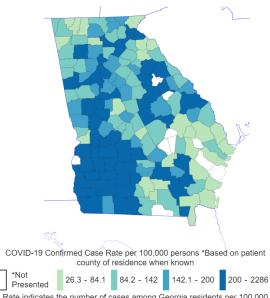
^{*} Change within the past 24 hours

Number in red indicates increase in cases

Changes in RED

| <u>Cumulative Cases</u> | | | | | | | |
|-------------------------|-----------|---------|--|--|--|--|--|
| Positives Fatalities | | | | | | | |
| Georgia | 23,773 | 942 | | | | | |
| U.S. | 972,969 | 55,118 | | | | | |
| World | 3,002,303 | 208,131 | | | | | |

COVID-19 Confirmed Case Rate per 100,000 persons by County



Rate indicates the number of cases among Georgia residents per 100,000 population using 2019 Census data projections as the denominator. Rates for counties with fewer than 5 cases may not be accurate and are not presented in this report.

COVID-19 cases positive counties: 157

Hospitalized: 4,433

*Based on patient county of residence when known

Situation Report # 043

Hot Topic

Department of Public Health Antibody Testing

The Georgia Department of Public Health, Fulton County Board of Health and DeKalb County Board of Health are working with the CDC to learn more about the spread of COVID-19 in the community. From April 28 through May 4, teams will be visiting randomly selected homes in DeKalb and Fulton to ask residents questions about their health and collect blood samples for an antibody test. The antibody test can tell us whether a person might have had a past infection with the virus that causes COVID-19. The antibody test is not meant to diagnose whether a person has COVID-19 now. Participation is voluntary. For more information, visit https://dph.georgia.gov/covid-19-antibody-testing

Fatality Statistics

Median age: 75

Age Range: 22-101 years

Sex: Male 515 Female 426 (Unknown: 1)

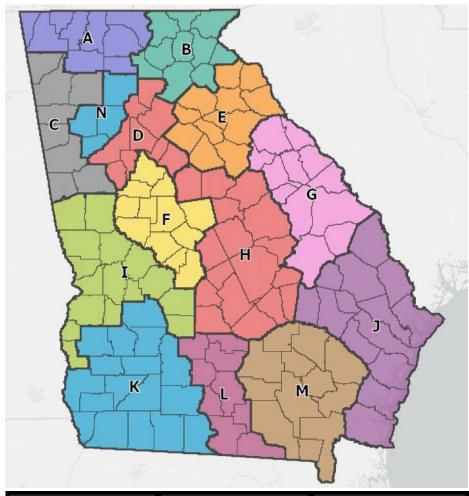
Reference

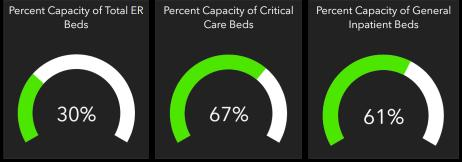
www.dph.georgia.gov www.gema.ga.gov www.cdc.gov www.coronavirus.gov www.gadoe.org

COVID-19 Hotline

(844) 442-2681

COVID2019 SITREP-V5





Medical Facility Essential Elements

| | ER Beds | | Critical Care Beds | | | General Inpatient Beds | | | |
|----------|------------|-----|-----------------------|-------|-----|---------------------------|-------|-------|-------|
| | Сар | Use | Avail | Сар | Use | Avail | Сар | Use | Avail |
| Region A | 133 | 33 | 100 | 47 | 26 | 21 | 461 | 162 | 299 |
| Region B | 185 | 23 | 162 | 156 | 86 | 70 | 698 | 501 | 197 |
| Region C | 210 | 50 | 160 | 191 | 109 | 82 | 837 | 549 | 288 |
| Region D | 987 | 393 | 594 | 1,266 | 825 | 441 | 4,975 | 2,961 | 2,014 |
| Region E | 142 | 40 | 102 | 70 | 47 | 23 | 633 | 444 | 189 |
| Region F | 304 | 69 | 235 | 228 | 199 | 29 | 1,489 | 1,055 | 434 |
| Region G | 231 | 54 | 177 | 182 | 115 | 67 | 1,291 | 732 | 559 |
| Region H | 90 | 23 | 67 | 45 | 31 | 14 | 269 | 139 | 130 |
| Region I | 142 | 46 | 96 | 124 | 99 | 25 | 776 | 408 | 368 |
| Region J | 301 | 71 | 230 | 204 | 138 | 66 | 1,004 | 542 | 462 |
| Region K | 161 | 37 | 124 | 139 | 88 | 51 | 701 | 449 | 252 |
| Region L | 107 | 15 | 92 | 73 | 47 | 26 | 481 | 254 | 227 |
| Region M | 84 | 35 | 49 | 60 | 36 | 24 | 325 | 175 | 150 |
| Region N | 251 | 110 | 141 | 283 | 197 | 86 | 1,159 | 869 | 290 |



Published April 28, 2020 3:54 pm

| M | Most Impacted Counties | | | | | | |
|-----------|-------------------------------|---------|------------|--|--|--|--|
| Counties | Cases | *Change | Fatalities | | | | |
| Fulton | 2,718 | +125 | 108 | | | | |
| Dekalb | 1,880 | +59 | 43 | | | | |
| Gwinnett | 1,584 | +64 | 54 | | | | |
| Cobb | 1,516 | +64 | 81 | | | | |
| Dougherty | 1,492 | +18 | 117 | | | | |
| Hall | 1,160 | +121 | 15 | | | | |
| Clayton | 663 | +20 | 24 | | | | |
| Henry | 481 | +26 | 11 | | | | |
| Cherokee | 439 | +54 | 10 | | | | |
| Richmond | 381 | +12 | 15 | | | | |
| Sumter | 369 | +8 | 26 | | | | |
| Carroll | 333 | +4 | 13 | | | | |
| Lee | 311 | +9 | 19 | | | | |
| Bartow | 299 | +11 | 30 | | | | |
| Douglas | 292 | +11 | 11 | | | | |
| Mitchell | 290 | (3) | 29 | | | | |
| Muscogee | 291 | +11 | 6 | | | | |
| Forsyth | 282 | +22 | 8 | | | | |
| Bibb | 269 | +17 | 8 | | | | |
| Houston | 217 | +6 | 13 | | | | |
| Chatham | 211 | +5 | 7 | | | | |
| Upson | 206 | +6 | 17 | | | | |
| Early | 202 | +3 | 15 | | | | |
| Baldwin | 202 | +21 | 6 | | | | |
| Unknown | 611 | | 1 | | | | |

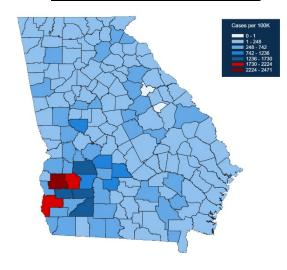
^{*} Change within the past 24 hours

Number in red indicates increase in cases

Changes in RED

| Cumulative Cases | | | | | | | |
|-------------------------|-----------|---------|--|--|--|--|--|
| Positives Fatalities | | | | | | | |
| Georgia | 24,722 | 1,032 | | | | | |
| U.S. | 994,625 | 56,749 | | | | | |
| World | 3,074,948 | 213,273 | | | | | |

COVID-19 Confirmed Case Rate per 100,000 persons by County



COVID-19 cases positive counties: 157

Hospitalized: 4,857

Situation Report # 044

Hot Topic

Department of Public Health Antibody Testing

The Georgia Department of Public Health, Fulton County Board of Health and DeKalb County Board of Health are working with the CDC to learn more about the spread of COVID-19 in the community. From April 28 through May 4, teams will be visiting randomly selected homes in DeKalb and Fulton to ask residents questions about their health and collect blood samples for an antibody test. The antibody test can tell us whether a person might have had a past infection with the virus that causes COVID-19. The antibody test is not meant to diagnose whether a person has COVID-19 now. Participation is voluntary. For more information, visit https://dph.georgia.gov/covid-19-antibody-testing

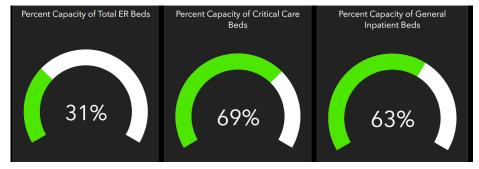
Reference

www.dph.georgia.gov www.gema.ga.gov www.cdc.gov www.coronavirus.gov www.gadoe.org

COVID-19 Hotline

^{*}Based on patient county of residence when known

G



Medical Facility Essential Elements

| | ER Beds | | Crit | Critical Care Beds | | General Inpatient Beds | | | |
|----------|------------|-----|-------|-----------------------|-----|---------------------------|-------|-------|-------|
| | Сар | Use | Avail | Сар | Use | Avail | Сар | Use | Avail |
| Region A | 133 | 31 | 102 | 47 | 33 | 14 | 461 | 163 | 298 |
| Region B | 185 | 73 | 112 | 156 | 100 | 56 | 701 | 426 | 275 |
| Region C | 210 | 40 | 170 | 191 | 114 | 77 | 837 | 566 | 271 |
| Region D | 991 | 382 | 609 | 1,266 | 824 | 442 | 4,817 | 3,094 | 1,723 |
| Region E | 142 | 30 | 112 | 70 | 60 | 10 | 633 | 401 | 232 |
| Region F | 304 | 81 | 223 | 228 | 198 | 30 | 1,489 | 1,077 | 412 |
| Region G | 231 | 64 | 167 | 182 | 117 | 65 | 1,291 | 764 | 527 |
| Region H | 90 | 21 | 69 | 45 | 32 | 13 | 260 | 146 | 114 |
| Region I | 142 | 50 | 92 | 123 | 92 | 31 | 776 | 424 | 352 |
| Region J | 301 | 63 | 238 | 204 | 153 | 51 | 1,004 | 565 | 439 |
| Region K | 161 | 35 | 126 | 154 | 98 | 56 | 724 | 469 | 255 |
| Region L | 107 | 14 | 93 | 73 | 49 | 24 | 481 | 266 | 215 |
| Region M | 84 | 28 | 56 | 60 | 40 | 20 | 325 | 171 | 154 |
| Region N | 251 | 112 | 139 | 283 | 202 | 81 | 1,159 | 885 | 274 |



Published April 29, 2020 3:50 pm

| Most Impacted Counties | | | | | | | |
|-------------------------------|-------|---------|------------|--|--|--|--|
| Counties | Cases | *Change | Fatalities | | | | |
| Fulton | 2770 | +52 | 110 | | | | |
| DeKalb | 1925 | +45 | 44 | | | | |
| Gwinnett | 1690 | +106 | 55 | | | | |
| Cobb | 1563 | +47 | 83 | | | | |
| Dougherty | 1496 | +4 | 119 | | | | |
| Hall | 1233 | +73 | 20 | | | | |
| Clayton | 686 | +23 | 25 | | | | |
| Henry | 490 | +9 | 12 | | | | |
| Cherokee | 444 | +5 | 11 | | | | |
| Richmond | 388 | +7 | 14 | | | | |
| Sumter | 372 | +3 | 28 | | | | |
| Carroll | 345 | +12 | 13 | | | | |
| Lee | 313 | +2 | 20 | | | | |
| Douglas | 311 | +19 | 11 | | | | |
| Bartow | 307 | +8 | 30 | | | | |
| Mitchell | 304 | +14 | 30 | | | | |
| Bibb | 297 | +28 | 8 | | | | |
| Muscogee | 292 | +1 | 7 | | | | |
| Forsyth | 286 | +4 | 9 | | | | |
| Chatham | 221 | +10 | 9 | | | | |
| Habersham | 219 | +22 | 7 | | | | |
| Houston | 218 | +1 | 13 | | | | |
| Early | 210 | +8 | 21 | | | | |
| Upson | 210 | +4 | 17 | | | | |
| Unknown | 554 | | 0 | | | | |

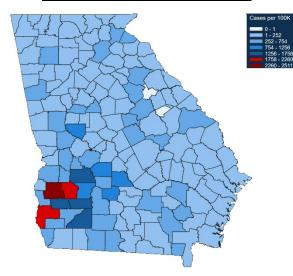
^{*} Change within the past 24 hours

Number in red indicates increase in cases

Changes in RED

| Cumulative Cases | | | | | | |
|-------------------------|-----------|---------|--|--|--|--|
| Positives Fatalities | | | | | | |
| Georgia | 25,520 | 1,076 | | | | |
| U.S. | 1,023,304 | 58,965 | | | | |
| World | 3,157,459 | 219,611 | | | | |

COVID-19 Confirmed Case Rate per 100,000 persons by County



COVID-19 cases positive counties: 157

Hospitalized: 5,025

Situation Report # 045

Hot Topic

Department of Public Health Antibody Testing

The Georgia Department of Public Health, Fulton County Board of Health and DeKalb County Board of Health are working with the CDC to learn more about the spread of COVID-19 in the community.

From April 28 through May 4, teams will be visiting randomly selected homes in DeKalb and Fulton to ask residents questions about their health and collect blood samples for an antibody test. The antibody test can tell us whether a person might have had a past infection with the virus that causes COVID-19. The antibody test is not meant to diagnose whether a person has COVID-19 now. Participation is voluntary.

For more information, visit https://dph.georgia.gov/covid-19-antibody-testing.

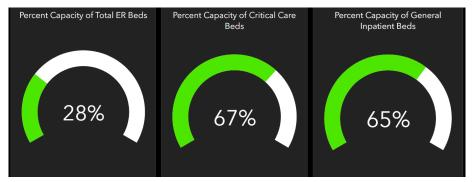
Reference

www.dph.georgia.gov www.gema.ga.gov www.cdc.gov www.coronavirus.gov www.gadoe.org

COVID-19 Hotline

^{*}Based on patient county of residence when known

G



Medical Facility Essential Elements

| | ER Beds | | Critical Care Beds | | | General Inpatient Beds | | | |
|----------|------------|-----|-----------------------|-------|-----|---------------------------|-------|-------|-------|
| | Сар | Use | Avail | Сар | Use | Avail | Сар | Use | Avail |
| Region A | 133 | 25 | 108 | 47 | 35 | 12 | 461 | 163 | 298 |
| Region B | 185 | 98 | 87 | 156 | 80 | 76 | 706 | 461 | 245 |
| Region C | 210 | 56 | 154 | 191 | 76 | 115 | 837 | 585 | 252 |
| Region D | 991 | 379 | 612 | 1,266 | 830 | 436 | 4,830 | 3,213 | 1,617 |
| Region E | 142 | 31 | 111 | 70 | 58 | 12 | 633 | 403 | 230 |
| Region F | 304 | 87 | 217 | 228 | 184 | 44 | 1,489 | 1,119 | 370 |
| Region G | 231 | 37 | 194 | 182 | 131 | 51 | 1,291 | 835 | 456 |
| Region H | 90 | 16 | 74 | 40 | 31 | 9 | 260 | 153 | 107 |
| Region I | 142 | 40 | 102 | 124 | 94 | 30 | 776 | 439 | 337 |
| Region J | 301 | 46 | 255 | 204 | 157 | 47 | 1,004 | 575 | 429 |
| Region K | 161 | 25 | 136 | 152 | 98 | 54 | 704 | 441 | 263 |
| Region L | 107 | 19 | 88 | 73 | 51 | 22 | 481 | 286 | 195 |
| Region M | 84 | 10 | 74 | 60 | 41 | 19 | 325 | 176 | 149 |
| Region N | 251 | 76 | 175 | 290 | 212 | 78 | 1,159 | 910 | 249 |



Published April 30, 2020 1:25 pm

| Most Impacted Counties | | | | | | | |
|-------------------------------|-------|---------|------------|--|--|--|--|
| Counties | Cases | *Change | Fatalities | | | | |
| Fulton | 2803 | 33 | 118 | | | | |
| DeKalb | 1998 | 73 | 47 | | | | |
| Gwinnett | 1768 | 78 | 55 | | | | |
| Cobb | 1589 | 26 | 91 | | | | |
| Dougherty | 1500 | 4 | 119 | | | | |
| Hall | 1300 | 67 | 20 | | | | |
| Clayton | 699 | 13 | 27 | | | | |
| Henry | 501 | 11 | 12 | | | | |
| Cherokee | 458 | 14 | 11 | | | | |
| Richmond | 398 | 10 | 14 | | | | |
| Sumter | 379 | 7 | 28 | | | | |
| Carroll | 350 | 5 | 14 | | | | |
| Lee | 315 | 2 | 20 | | | | |
| Douglas | 311 | 0 | 11 | | | | |
| Bartow | 310 | 3 | 30 | | | | |
| Mitchell | 306 | 2 | 30 | | | | |
| Bibb | 305 | 8 | 10 | | | | |
| Muscogee | 302 | 10 | 7 | | | | |
| Forsyth | 293 | 7 | 9 | | | | |
| Habersham | 252 | 33 | 7 | | | | |
| Chatham | 223 | 2 | 9 | | | | |
| Houston | 220 | 2 | 13 | | | | |
| Upson | 215 | 5 | 17 | | | | |
| Early | 213 | 3 | 20 | | | | |
| Unknown | 466 | | 0 | | | | |

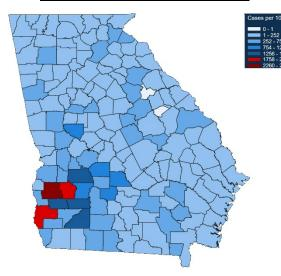
^{*} Change within the past 24 hours

Number in red indicates increase in cases

Changes in RED

| <u>Cumulative Cases</u> | | | | | | | |
|-------------------------|-----------|---------|--|--|--|--|--|
| Positives Fatalities | | | | | | | |
| Georgia | 26,094 | 1,111 | | | | | |
| U.S. | 1,043,595 | 61,187 | | | | | |
| World | 3,224,079 | 228,908 | | | | | |

COVID-19 Confirmed Case Rate per 100,000 persons by County



COVID-19 cases positive counties: 157

Hospitalized: 5,129

Situation Report # 046

Hot Topic

Department of Public Health Antibody Testing

The Georgia Department of Public Health, Fulton County Board of Health and DeKalb County Board of Health are working with the CDC to learn more about the spread of COVID-19 in the community.

From April 28 through May 4, teams will be visiting randomly selected homes in DeKalb and Fulton to ask residents questions about their health and collect blood samples for an antibody test. The antibody test can tell us whether a person might have had a past infection with the virus that causes COVID-19. The antibody test is not meant to diagnose whether a person has COVID-19 now.

Participation is voluntary. For more information, visit https://dph.georgia.gov/covid-19-antibodytesting.

Fatality Statistics

Median age: 73

Age Range: 22-106 years

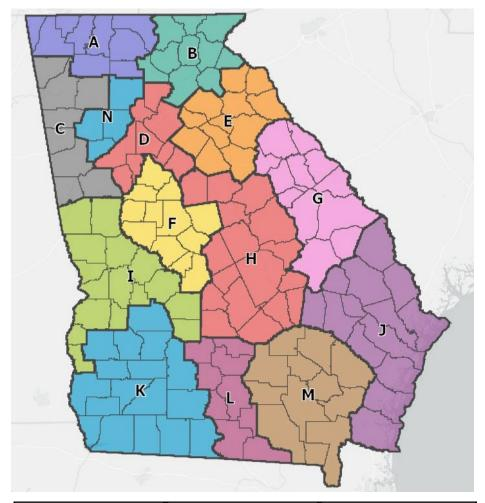
Sex: Male **592** Female **517** (2 unknown)

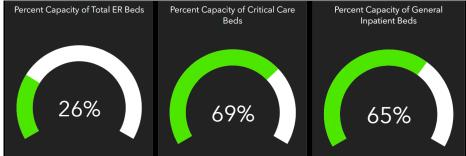
Reference

www.dph.georgia.gov www.gema.ga.gov www.cdc.gov www.coronavirus.gov www.gadoe.org

COVID-19 Hotline

^{*}Based on patient county of residence when known





Medical Facility Essential Elements

| | ER Beds | | Critical Care Beds | | | General Inpatient Beds | | | |
|----------|------------|-----|-----------------------|-------|-----|---------------------------|-------|-------|-------|
| | Сар | Use | Avail | Сар | Use | Avail | Сар | Use | Avail |
| Region A | 133 | 32 | 101 | 47 | 30 | 17 | 461 | 168 | 293 |
| Region B | 185 | 29 | 156 | 156 | 88 | 68 | 702 | 480 | 222 |
| Region C | 210 | 50 | 160 | 191 | 94 | 97 | 837 | 569 | 268 |
| Region D | 991 | 384 | 607 | 1,265 | 836 | 429 | 4,801 | 3,104 | 1,697 |
| Region E | 142 | 27 | 115 | 70 | 58 | 12 | 633 | 449 | 184 |
| Region F | 304 | 70 | 234 | 228 | 198 | 30 | 1,495 | 1,135 | 366 |
| Region G | 231 | 38 | 193 | 182 | 132 | 50 | 1,291 | 864 | 427 |
| Region H | 90 | 13 | 77 | 40 | 37 | 3 | 252 | 144 | 108 |
| Region I | 142 | 29 | 113 | 120 | 90 | 30 | 776 | 454 | 322 |
| Region J | 301 | 50 | 251 | 204 | 157 | 47 | 1,004 | 613 | 391 |
| Region K | 161 | 25 | 136 | 163 | 107 | 56 | 765 | 445 | 320 |
| Region L | 107 | 16 | 91 | 73 | 54 | 19 | 481 | 288 | 193 |
| Region M | 84 | 10 | 74 | 60 | 39 | 21 | 325 | 169 | 156 |
| Region N | 251 | 87 | 164 | 267 | 205 | 62 | 1,156 | 873 | 283 |



Published May 1, 2020 1:09 pm

| Most Impacted Counties | | | | | | | |
|-------------------------------|-------|---------|------------|--|--|--|--|
| Counties | Cases | *Change | Fatalities | | | | |
| Fulton | 2,850 | +47 | 118 | | | | |
| Dekalb | 2,051 | +53 | 47 | | | | |
| Gwinnett | 1,829 | +61 | 57 | | | | |
| Cobb | 1,664 | +75 | 94 | | | | |
| Dougherty | 1,523 | +23 | 123 | | | | |
| Hall | 1,379 | +79 | 21 | | | | |
| Clayton | 720 | +21 | 33 | | | | |
| Henry | 492 | (9) | 12 | | | | |
| Cherokee | 477 | +19 | 12 | | | | |
| Richmond | 408 | +10 | 15 | | | | |
| Sumter | 381 | +2 | 28 | | | | |
| Carroll | 371 | +21 | 14 | | | | |
| Douglas | 324 | +13 | 11 | | | | |
| Habersham | 320 | +68 | 8 | | | | |
| Lee | 320 | +5 | 20 | | | | |
| Bartow | 318 | +8 | 30 | | | | |
| Mitchell | 314 | +8 | 31 | | | | |
| Bibb | 312 | +7 | 11 | | | | |
| Muscogee | 310 | +8 | 7 | | | | |
| Forsyth | 304 | +11 | 9 | | | | |
| Chatham | 229 | +6 | 9 | | | | |
| Houston | 225 | +5 | 14 | | | | |
| Baldwin | 223 | +11 | 8 | | | | |
| Upson | 217 | +2 | 18 | | | | |
| Unknown | 651 | | 1 | | | | |

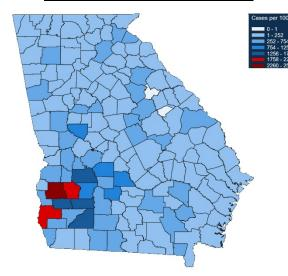
^{*} Change within the past 24 hours

Number in red indicates increase in cases

Changes in RED

| Cumulative Cases | | | | | | |
|-------------------------|-----------|---------|--|--|--|--|
| Positives Fatalities | | | | | | |
| Georgia | 27,134 | 1,147 | | | | |
| U.S. | 1,070,032 | 63,019 | | | | |
| World | 3,276,373 | 233,998 | | | | |

COVID-19 Confirmed Case Rate per 100,000 persons by County



COVID-19 cases positive counties: 157

COVID Hospitalization: 1,500

Situation Report # 047

Hot Topic

Department of Public Health Seeking Contact Tracers

The Georgia Department of Public Health (DPH) is seeking Contact Tracers to support the Department of Public Health and Local Boards of Health to perform COVID-19 contact tracing.

DPH will hire, train and supervise a team of community contact tracing staff across Georgia. The aim will be to call each person diagnosed with COVID-19, gather their contacts, and proceed to call every contact in Georgia. This will fortify efforts to control the pandemic in Georgia.

For more information and to apply, visit: https://www.governmentjobs.com/careers/georg iadph/jobs/2772139/georgia-contact-tracer-coronavirus-response?sort=PostingDate%7CDes cending&pagetype=jobOpportunitiesJobs.

Fatality Statistics

Median age: 75

Age Range: **22-106 years**Sex: Male **608** Female **539**

Reference

www. DoINeeda COVID 19 Test. com

www.dph.georgia.gov www.gema.ga.gov

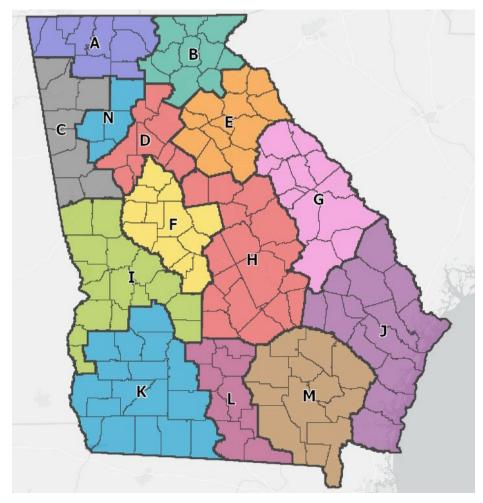
www.cdc.gov

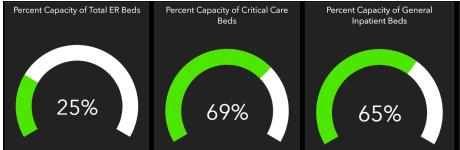
www.coronavirus.gov

www.gadoe.org

COVID-19 Hotline

^{*}Based on patient county of residence when known





Medical Facility Essential Elements

| | ER Beds | | Critical Care Beds | | | General Inpatient Beds | | | |
|----------|------------|-----|-----------------------|-------|-----|---------------------------|-------|-------|-------|
| | Сар | Use | Avail | Сар | Use | Avail | Сар | Use | Avail |
| Region A | 133 | 27 | 106 | 47 | 26 | 21 | 461 | 171 | 290 |
| Region B | 185 | 25 | 160 | 156 | 92 | 64 | 706 | 473 | 233 |
| Region C | 210 | 47 | 163 | 191 | 102 | 89 | 837 | 573 | 264 |
| Region D | 991 | 377 | 614 | 1,256 | 852 | 404 | 4,642 | 2,913 | 1,729 |
| Region E | 142 | 22 | 120 | 70 | 51 | 19 | 633 | 460 | 173 |
| Region F | 304 | 64 | 240 | 230 | 188 | 42 | 1,495 | 1,126 | 369 |
| Region G | 231 | 53 | 178 | 182 | 123 | 59 | 1,291 | 871 | 420 |
| Region H | 90 | 18 | 72 | 40 | 31 | 9 | 264 | 153 | 111 |
| Region I | 142 | 47 | 95 | 120 | 96 | 24 | 764 | 437 | 327 |
| Region J | 301 | 60 | 241 | 204 | 145 | 59 | 1,004 | 665 | 339 |
| Region K | 161 | 28 | 133 | 161 | 97 | 64 | 778 | 427 | 351 |
| Region L | 107 | 13 | 94 | 74 | 60 | 14 | 481 | 306 | 175 |
| Region M | 84 | 6 | 78 | 60 | 33 | 27 | 325 | 185 | 140 |
| Region N | 251 | 59 | 192 | 274 | 227 | 47 | 1,163 | 887 | 276 |



Published May 2, 2020 1:05 pm

| Most Impacted Counties | | | | | | | |
|-------------------------------|-------|---------|------------|--|--|--|--|
| Counties | Cases | *Change | Fatalities | | | | |
| Fulton | 2,924 | +74 | 122 | | | | |
| Dekalb | 2,133 | +82 | 51 | | | | |
| Gwinnett | 1,920 | +91 | 58 | | | | |
| Cobb | 1,749 | +85 | 96 | | | | |
| Hall | 1,637 | +258 | 22 | | | | |
| Dougherty | 1,534 | +11 | 124 | | | | |
| Clayton | 777 | +57 | 33 | | | | |
| Henry | 510 | +18 | 13 | | | | |
| Cherokee | 481 | +4 | 13 | | | | |
| Richmond | 413 | +5 | 16 | | | | |
| Carroll | 383 | +12 | 14 | | | | |
| Sumter | 383 | +2 | 28 | | | | |
| Habersham | 343 | +23 | 8 | | | | |
| Douglas | 336 | +12 | 11 | | | | |
| Forsyth | 329 | +25 | 10 | | | | |
| Lee | 327 | +7 | 20 | | | | |
| Bartow | 324 | +6 | 31 | | | | |
| Muscogee | 320 | +10 | 7 | | | | |
| Mitchell | 318 | +4 | 31 | | | | |
| Bibb | 317 | +5 | 10 | | | | |
| Houston | 237 | +12 | 14 | | | | |
| Chatham | 230 | +1 | 9 | | | | |
| Baldwin | 229 | +6 | 8 | | | | |
| Upson | 225 | +8 | 18 | | | | |
| Unknown | 651 | | 0 | | | | |

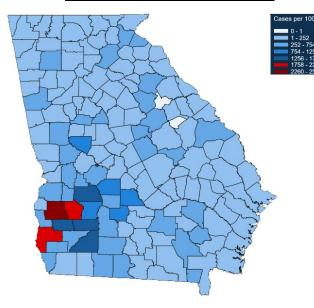
Based on patient county of residence when known

Number in red indicates increase in cases

Changes in RED

| Cumulative Cases | | | | | | | |
|-------------------------|-----------|---------|--|--|--|--|--|
| Positives Fatalities | | | | | | | |
| Georgia | 28,215 | 1,172 | | | | | |
| U.S. | 1,115,848 | 65,244 | | | | | |
| World | 3,386,519 | 240,654 | | | | | |

COVID-19 Confirmed Case Rate per 100,000 persons by County



COVID-19 cases positive counties: 157

Situation Report # 048

Hot Topic

Georgia DPH Seeking Contact Tracers

The Georgia Department of Public Health (DPH) is seeking Contact Tracers to support the Department of Public Health and Local Boards of Health to perform COVID-19 contact tracing.

DPH will hire, train and supervise a team of community contact tracing staff across Georgia. The aim will be to call each person diagnosed with COVID-19, gather their contacts, and proceed to call every contact in Georgia. This will fortify efforts to control the pandemic in Georgia.

For more information and to apply, visit: https://www.governmentjobs.com/careers/georg iadph/jobs/2772139/georgia-contact-tracer-coronavirus-response?sort=PostingDate%7CDes cending&pagetype=jobOpportunitiesJobs.

Fatality Statistics

Median age: **75**

Age Range: **11 – 106 years**

Sex: Male 620 Female 551 (1 unknown)

<u>Reference</u>

www.DolNeedaCOVID19Test.com

www.dph.georgia.gov

www.gema.ga.gov

www.cdc.gov

www.coronavirus.gov

www.gadoe.org

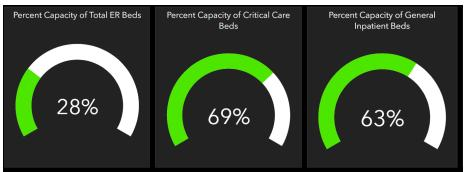
COVID-19 Hotline

^{*} Change within the past 24 hours

^{**}Current Confirmed COVID Hospitalization: 1,440

^{**}Does not include persons under investigation for COVID

G



Medical Facility Essential Elements

| | ER Beds | | Crit | ical Ca Beds | are | General Inpatient Beds | | | |
|----------|------------|-----|-------|-----------------|-----|---------------------------|-------|-------|-------|
| | Сар | Use | Avail | Сар | Use | Avail | Сар | Use | Avail |
| Region A | 133 | 23 | 110 | 47 | 24 | 23 | 461 | 167 | 294 |
| Region B | 185 | 28 | 157 | 156 | 98 | 58 | 706 | 435 | 271 |
| Region C | 210 | 48 | 162 | 191 | 110 | 81 | 837 | 564 | 273 |
| Region D | 991 | 398 | 593 | 1,249 | 848 | 401 | 4,643 | 2,824 | 1,819 |
| Region E | 142 | 33 | 109 | 70 | 58 | 12 | 633 | 449 | 184 |
| Region F | 304 | 92 | 212 | 228 | 192 | 36 | 1,491 | 1,146 | 351 |
| Region G | 231 | 40 | 191 | 182 | 107 | 75 | 1,291 | 824 | 467 |
| Region H | 90 | 15 | 75 | 37 | 33 | 4 | 254 | 138 | 116 |
| Region I | 142 | 50 | 92 | 112 | 85 | 27 | 764 | 447 | 317 |
| Region J | 301 | 48 | 253 | 204 | 140 | 64 | 1,004 | 638 | 366 |
| Region K | 161 | 39 | 122 | 163 | 98 | 65 | 778 | 505 | 273 |
| Region L | 107 | 28 | 79 | 74 | 63 | 11 | 481 | 265 | 216 |
| Region M | 84 | 13 | 71 | 60 | 37 | 23 | 325 | 166 | 159 |
| Region N | 251 | 76 | 175 | 265 | 216 | 49 | 1,151 | 839 | 312 |



Published May 3, 2020 2:45 pm

| Most Impacted Counties | | | | | | |
|------------------------|-------|---------|------------|--|--|--|
| Counties | Cases | *Change | Fatalities | | | |
| Fulton | 2,973 | 49 | 122 | | | |
| DeKalb | 2,180 | 47 | 52 | | | |
| Gwinnett | 1,970 | 50 | 58 | | | |
| Cobb | 1,762 | 13 | 96 | | | |
| Hall | 1,695 | 58 | 22 | | | |
| Dougherty | 1,534 | 0 | 124 | | | |
| Clayton | 786 | 9 | 33 | | | |
| Henry | 517 | 7 | 13 | | | |
| Cherokee | 488 | 7 | 13 | | | |
| Richmond | 416 | 3 | 16 | | | |
| Sumter | 388 | 5 | 28 | | | |
| Carroll | 384 | 1 | 14 | | | |
| Habersham | 343 | 0 | 8 | | | |
| Douglas | 340 | 4 | 11 | | | |
| Forsyth | 332 | 3 | 10 | | | |
| Lee | 328 | 1 | 20 | | | |
| Bartow | 324 | 0 | 31 | | | |
| Muscogee | 323 | 3 | 7 | | | |
| Bibb | 321 | 4 | 11 | | | |
| Mitchell | 319 | 1 | 31 | | | |
| Houston | 237 | 0 | 14 | | | |
| Chatham | 233 | 3 | 9 | | | |
| Baldwin | 231 | 2 | 8 | | | |
| Upson | 228 | 3 | 19 | | | |
| Unknown | 681 | | 0 | | | |

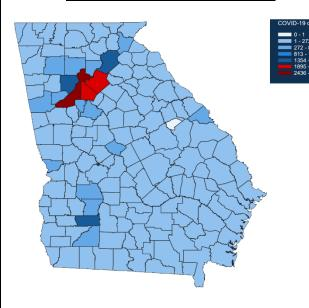
Based on patient county of residence when known

Number in red indicates increase in cases

Changes in RED

| <u>Cumulative Cases</u> | | | | | | | |
|-------------------------|-----------|---------|--|--|--|--|--|
| Positives Fatalities | | | | | | | |
| Georgia | 28,602 | 1,177 | | | | | |
| U.S. | 1,138,690 | 66,570 | | | | | |
| World | 3,462,682 | 244,320 | | | | | |

COVID-19 Confirmed Case Rate per 100,000 persons by County



COVID-19 cases positive counties: 158

Situation Report # 049

Hot Topic

Department of Public Health Antibody Testing

The Georgia Department of Public Health, Fulton County Board of Health and DeKalb County Board of Health are working with the CDC to learn more about the spread of COVID-19 in the community. Tomorrow, May 4, will be the last day teams are visiting randomly selected homes in DeKalb and Fulton to ask residents questions about their health and collect blood samples for an antibody test. The antibody test is not meant to diagnose whether a person has COVID-19 now. Participation is voluntary.

For more information, visit https://dph.georgia.gov/covid-19-antibody-testing.

Fatality Statistics

Median age: **75**

Age Range: 22 – 106 years Sex: Male 624 Female 553

<u>Reference</u>

www. DoINeeda COVID 19 Test. com

www.dph.georgia.gov www.gema.ga.gov

www.cdc.gov

www.coronavirus.gov

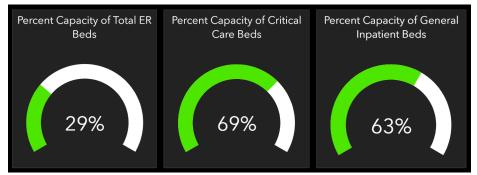
www.gadoe.org

COVID-19 Hotline

^{*} Change within the past 24 hours

^{**}Current Confirmed COVID Hospitalization: 1,410

^{**}Does not include persons under investigation for COVID



Medical Facility Essential Elements

| | ER Beds | | Crit | Critical Care Beds | | General Inpatient Beds | | | |
|----------|------------|-----|-------|-----------------------|-----|---------------------------|-------|-------|-------|
| | Сар | Use | Avail | Сар | Use | Avail | Сар | Use | Avail |
| Region A | 133 | 27 | 106 | 47 | 25 | 22 | 467 | 173 | 294 |
| Region B | 185 | 33 | 152 | 156 | 88 | 68 | 706 | 471 | 235 |
| Region C | 210 | 46 | 164 | 191 | 106 | 85 | 837 | 527 | 310 |
| Region D | 991 | 405 | 586 | 1,243 | 840 | 403 | 4,638 | 2,780 | 1,858 |
| Region E | 142 | 40 | 102 | 70 | 57 | 13 | 633 | 439 | 194 |
| Region F | 304 | 105 | 199 | 228 | 189 | 39 | 1,491 | 1,166 | 325 |
| Region G | 231 | 40 | 191 | 182 | 110 | 72 | 1,291 | 800 | 491 |
| Region H | 90 | 19 | 71 | 40 | 36 | 4 | 260 | 150 | 110 |
| Region I | 142 | 48 | 94 | 112 | 87 | 25 | 764 | 425 | 339 |
| Region J | 301 | 62 | 239 | 204 | 145 | 59 | 1,004 | 613 | 391 |
| Region K | 161 | 30 | 131 | 163 | 94 | 69 | 700 | 424 | 276 |
| Region L | 107 | 28 | 79 | 76 | 57 | 19 | 481 | 268 | 213 |
| Region M | 84 | 8 | 76 | 60 | 42 | 18 | 325 | 158 | 167 |
| Region N | 251 | 86 | 165 | 269 | 209 | 60 | 1,158 | 847 | 311 |



Published May 4, 2020 1:15 pm

| Most Impacted Counties | | | | | | | |
|-------------------------------|-------|---------|------------|--|--|--|--|
| Counties | Cases | *Change | Fatalities | | | | |
| Fulton | 3,051 | 78 | 127 | | | | |
| DeKalb | 2,245 | 65 | 57 | | | | |
| Gwinnett | 2,039 | 69 | 60 | | | | |
| Cobb | 1,818 | 56 | 98 | | | | |
| Hall | 1,718 | 23 | 23 | | | | |
| Dougherty | 1,545 | 11 | 125 | | | | |
| Clayton | 802 | 16 | 33 | | | | |
| Henry | 529 | 12 | 13 | | | | |
| Cherokee | 500 | 12 | 13 | | | | |
| Richmond | 422 | 6 | 16 | | | | |
| Carroll | 389 | 5 | 15 | | | | |
| Sumter | 389 | 1 | 28 | | | | |
| Habersham | 349 | 6 | 9 | | | | |
| Douglas | 342 | 2 | 11 | | | | |
| Forsyth | 336 | 4 | 10 | | | | |
| Muscogee | 336 | 13 | 7 | | | | |
| Bibb | 334 | 13 | 12 | | | | |
| Bartow | 328 | 4 | 31 | | | | |
| Lee | 328 | 0 | 20 | | | | |
| Mitchell | 319 | 0 | 31 | | | | |
| Houston | 247 | 10 | 14 | | | | |
| Upson | 242 | 14 | 19 | | | | |
| Chatham | 241 | 8 | 9 | | | | |
| Baldwin | 238 | 7 | 8 | | | | |
| Unknown | 700 | | 1 | | | | |

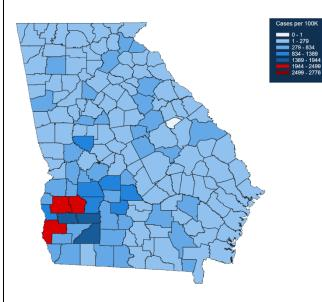
Based on patient county of residence when known

Number in red indicates increase in cases

Changes in RED

| <u>Cumulative Cases</u> | | | | | | |
|-------------------------|-----------|---------|--|--|--|--|
| Positives Fatalities | | | | | | |
| Georgia | 29,177 | 1,211 | | | | |
| U.S. | 1,161,805 | 67,798 | | | | |
| World | 3,534,544 | 248,164 | | | | |

COVID-19 Confirmed Case Rate per 100,000 persons by County



COVID-19 cases positive counties: 158

**Current Confirmed COVID Hospitalization: 1,377

*** Pulled from DPH's 12:25 p.m. Status Report

Situation Report # 050

Hot Topic

SBA to Make Economic Injury Disaster Loans Available to U.S. Agricultural Businesses Impacted by COVID-19 Pandemic

Agricultural businesses are now eligible for Small Business Administration's Economic Injury Disaster Loan and EIDL Advance programs. SBA's EIDL portal will reopen today as a result of funding authorized by Congress through the Paycheck Protection Program and Healthcare Enhancement Act. The legislation provides additional funding for farmers and ranchers and certain other agricultural businesses affected by the Coronavirus (COVID-19) pandemic.

For more information, visit

https://www.sba.gov/about-sba/sbanewsroom/press-releases-media-advisories/sbamake-economic-injury-disaster-loans-available-usagricultural-businesses-impacted-covid-19

Fatality Statistics

Median age: 75

Age Range: 22 – 106 years

Sex: Male 643 Female 567 (Unknown: 1)

<u>Reference</u>

www. DoINeeda COVID 19 Test. com

www.dph.georgia.gov

www.gema.ga.gov

www.cdc.gov

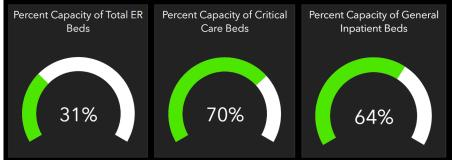
www.coronavirus.gov

www.gadoe.org

COVID-19 Hotline

^{*} Change within the past 24 hours

^{**}Does not include persons under investigation for COVID



Medical Facility Essential Elements

| | ER Beds | | Crit | Critical Care Beds | | General Inpatient Beds | | | |
|----------|------------|-----|-------|-----------------------|-----|---------------------------|-------|-------|-------|
| | Сар | Use | Avail | Сар | Use | Avail | Сар | Use | Avail |
| Region A | 133 | 33 | 100 | 47 | 27 | 20 | 467 | 195 | 272 |
| Region B | 185 | 47 | 138 | 156 | 92 | 64 | 704 | 417 | 287 |
| Region C | 210 | 60 | 150 | 191 | 109 | 82 | 837 | 528 | 309 |
| Region D | 979 | 406 | 573 | 1,236 | 838 | 298 | 4,786 | 2,941 | 1,845 |
| Region E | 142 | 29 | 113 | 70 | 58 | 12 | 633 | 447 | 186 |
| Region F | 304 | 102 | 202 | 230 | 193 | 37 | 1,491 | 1,128 | 363 |
| Region G | 231 | 60 | 171 | 182 | 108 | 74 | 1,291 | 817 | 474 |
| Region H | 90 | 13 | 77 | 39 | 36 | 3 | 270 | 160 | 110 |
| Region I | 142 | 57 | 85 | 105 | 87 | 18 | 764 | 434 | 330 |
| Region J | 301 | 73 | 228 | 204 | 169 | 35 | 1,004 | 664 | 340 |
| Region K | 161 | 33 | 128 | 163 | 97 | 66 | 702 | 438 | 264 |
| Region L | 107 | 17 | 90 | 74 | 57 | 17 | 481 | 290 | 191 |
| Region M | 84 | 25 | 59 | 60 | 36 | 24 | 325 | 179 | 146 |
| Region N | 251 | 79 | 172 | 271 | 210 | 61 | 1,170 | 848 | 322 |



Published May 5, 2020 2:15 pm

| Most Impacted Counties | | | | | | |
|------------------------|-------|---------|------------|--|--|--|
| Counties | Cases | *Change | Fatalities | | | |
| Fulton | 3,084 | +33 | 129 | | | |
| DeKalb | 2,260 | +15 | 58 | | | |
| Gwinnett | 2,078 | +39 | 76 | | | |
| Cobb | 1,866 | +48 | 101 | | | |
| Hall | 1,818 | +100 | 23 | | | |
| Dougherty | 1,547 | +2 | 126 | | | |
| Clayton | 806 | +4 | 32 | | | |
| Henry | 527 | (2) | 14 | | | |
| Cherokee | 513 | +13 | 14 | | | |
| Richmond | 425 | +3 | 15 | | | |
| Sumter | 391 | +2 | 29 | | | |
| Carroll | 386 | (3) | 15 | | | |
| Habersham | 357 | +8 | 9 | | | |
| Douglas | 352 | +10 | 11 | | | |
| Bibb | 349 | +15 | 12 | | | |
| Bartow | 348 | +20 | 31 | | | |
| Forsyth | 346 | +10 | 10 | | | |
| Muscogee | 334 | (2) | 8 | | | |
| Lee | 330 | +2 | 21 | | | |
| Mitchell | 330 | +11 | 33 | | | |
| Houston | 264 | +17 | 14 | | | |
| Chatham | 257 | +16 | 10 | | | |
| Baldwin | 243 | +5 | 9 | | | |
| Coweta | 242 | +29 | 4 | | | |
| Unknown | 704 | | 3 | | | |

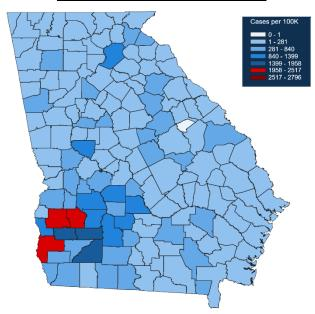
Based on patient county of residence when known

Number in red indicates increase in cases

Changes in RED

| Cumulative Cases | | | | | | |
|-------------------------|-----------|---------|--|--|--|--|
| Positives Fatalities | | | | | | |
| Georgia | 29,642 | 1,272 | | | | |
| U.S. | 1,192,119 | 70,115 | | | | |
| World | 3,628,824 | 254,430 | | | | |

COVID-19 Confirmed Case Rate per 100,000 persons by County



COVID-19 cases positive counties: 158

**Current Confirmed COVID Hospitalization: 1,343

**Does not include persons under investigation for COVID

*** Pulled from DPH's 12:25 p.m. Status Report

Situation Report # 051

Hot Topic

Temporary Medical Facility at Phoebe **Putney Memorial Hospital**

This morning, Governor Brian Kemp toured a temporary medical facility in Albany, Dougherty County, Georgia. The facility is expected to be operational on Wednesday, May 6.

Dougherty County is one of the areas hit hardest by COVID-19. The 24-bed facility will treat patients in Dougherty County and overflow patients from the surrounding area.

Governor Kemp stated that this facility will not only be used for COVID-19 response, but will also serve as a valuable resource for future incidents in the State of Georgia.

Fatality Statistics

Median age: 75

Age Range: **22 – 106 years**

Sex: Male 673 Female 598 (Unknown: 1)

Reference

www.DoINeedaCOVID19Test.com

www.dph.georgia.gov

www.gema.ga.gov

www.cdc.gov

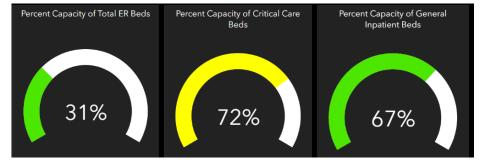
www.coronavirus.gov

www.gadoe.org

COVID-19 Hotline

^{*} Change within the past 24 hours

G M



Medical Facility Essential Elements

| | ER Beds | | | ical Ca Beds | are | General Inpatient Beds | | | |
|----------|------------|-----|-------|-----------------|-----|---------------------------|-------|-------|-------|
| | Сар | Use | Avail | Сар | Use | Avail | Сар | Use | Avail |
| Region A | 133 | 32 | 101 | 47 | 30 | 17 | 467 | 173 | 294 |
| Region B | 185 | 27 | 158 | 156 | 100 | 56 | 687 | 514 | 173 |
| Region C | 210 | 54 | 156 | 191 | 122 | 69 | 837 | 628 | 209 |
| Region D | 979 | 413 | 566 | 1,237 | 872 | 365 | 4,798 | 3,136 | 1,662 |
| Region E | 142 | 27 | 115 | 70 | 57 | 13 | 633 | 458 | 175 |
| Region F | 304 | 103 | 201 | 230 | 187 | 43 | 1,490 | 1,174 | 316 |
| Region G | 231 | 54 | 177 | 182 | 125 | 57 | 1,291 | 842 | 449 |
| Region H | 90 | 20 | 70 | 40 | 34 | 6 | 270 | 154 | 116 |
| Region I | 142 | 41 | 101 | 105 | 91 | 14 | 764 | 460 | 304 |
| Region J | 301 | 103 | 198 | 204 | 155 | 49 | 1,004 | 696 | 308 |
| Region K | 161 | 45 | 116 | 163 | 93 | 70 | 702 | 465 | 237 |
| Region L | 107 | 14 | 93 | 74 | 61 | 13 | 481 | 286 | 195 |
| Region M | 84 | 16 | 68 | 60 | 38 | 22 | 325 | 187 | 138 |
| Region N | 251 | 87 | 164 | 242 | 204 | 38 | 1,186 | 903 | 283 |



Published May 6, 2020 1:05 pm

| Most Impacted Counties | | | | | | | |
|------------------------|-------|---------|------------|--|--|--|--|
| Counties | Cases | *Change | Fatalities | | | | |
| Fulton | 3,242 | +158 | 130 | | | | |
| Dekalb | 2,354 | +94 | 59 | | | | |
| Gwinnett | 2,207 | +129 | 79 | | | | |
| Cobb | 1,988 | +122 | 101 | | | | |
| Hall | 1,885 | +67 | 27 | | | | |
| Dougherty | 1,556 | +9 | 126 | | | | |
| Clayton | 844 | +38 | 33 | | | | |
| Cherokee | 546 | +33 | 16 | | | | |
| Henry | 542 | +15 | 14 | | | | |
| Richmond | 428 | +3 | 15 | | | | |
| Carroll | 390 | +4 | 15 | | | | |
| Sumter | 385 | (6) | 29 | | | | |
| Habersham | 372 | +15 | 13 | | | | |
| Bibb | 366 | +17 | 14 | | | | |
| Bartow | 356 | +8 | 31 | | | | |
| Douglas | 354 | +2 | 11 | | | | |
| Forsyth | 354 | +8 | 10 | | | | |
| Muscogee | 345 | +11 | 9 | | | | |
| Lee | 333 | +3 | 22 | | | | |
| Mitchell | 333 | +3 | 33 | | | | |
| Chatham | 282 | +25 | 12 | | | | |
| Houston | 272 | +8 | 14 | | | | |
| Baldwin | 263 | +20 | 10 | | | | |
| Coweta | 245 | +3 | 4 | | | | |
| Unknown | 535 | | 0 | | | | |

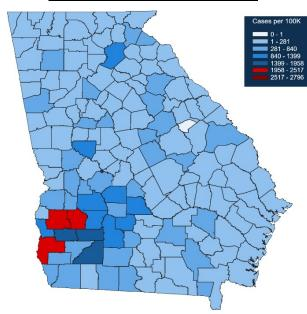
Based on patient county of residence when known

Number in red indicates increase in cases

Changes in RED

| <u>Cumulative Cases</u> | | | | | | |
|-------------------------|-----------|---------|--|--|--|--|
| Positives Fatalities | | | | | | |
| Georgia | 30,602 | 1,306 | | | | |
| U.S. | 1,210,822 | 71,463 | | | | |
| World | 3,709,800 | 259,695 | | | | |

COVID-19 Confirmed Case Rate per 100,000 persons by County



COVID-19 cases positive counties: 158

**Current Confirmed COVID Hospitalization: 1,339

**Does not include persons under investigation for COVID

*** Pulled from DPH's 12:25 p.m. Status Report

Situation Report # 052

Hot Topic

GEMA/HS & DPH Distribute Largest PPE Shipment to Date

Governor Brian P. Kemp announced that the Georgia Emergency Management and Homeland Security Agency (GEMA/HS) and the Georgia Department of Public Health (DPH) distributed the largest shipment of personal protective equipment (PPE) to date.

More than 600 orders, equaling 150 pallets of PPE and supplies, left the DPH warehouse bound for hospitals, healthcare facilities, and test sites throughout the State. Additionally, the team delivered four urgent PPE resupplies to the Georgia Department of Agriculture, the CVS Test Site at Georgia Tech, and the Georgia Department of Corrections. The shipment yesterday totaled 38,420 face shields, 423,000 gloves, 432,150 surgical masks, and 81,120 coveralls to frontline healthcare workers.

Fatality Statistics

Median age: **75**

Age Range: **22 – 106 years**Sex: Male **688** Female **618**

References

www. DoINeeda COVID 19 Test. com

www.dph.georgia.gov

www.gema.ga.gov

www.cdc.gov

www.coronavirus.gov

www.gadoe.org

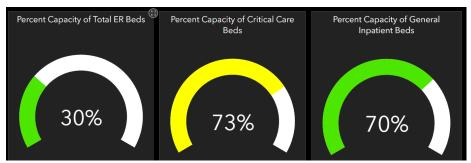
COVID-19 Hotline

(844) 442-2681

COVID2019 SITREP-V7

^{*} Change within the past 24 hours

G



Medical Facility Essential Elements

| | ER Beds | | Critical Care Beds | | | General Inpatient Beds | | | |
|----------|------------|-----|-----------------------|-------|-----|---------------------------|-------|-------|-------|
| | Сар | Use | Avail | Сар | Use | Avail | Сар | Use | Avail |
| Region A | 133 | 17 | 116 | 47 | 34 | 13 | 467 | 173 | 294 |
| Region B | 185 | 17 | 168 | 156 | 98 | 58 | 687 | 521 | 166 |
| Region C | 210 | 43 | 167 | 191 | 121 | 70 | 837 | 639 | 198 |
| Region D | 1,007 | 430 | 577 | 1,239 | 886 | 353 | 4,804 | 3,271 | 1,533 |
| Region E | 142 | 25 | 117 | 70 | 49 | 21 | 633 | 472 | 161 |
| Region F | 304 | 80 | 224 | 230 | 203 | 27 | 1,490 | 1,204 | 286 |
| Region G | 231 | 56 | 175 | 182 | 139 | 43 | 1,291 | 866 | 425 |
| Region H | 90 | 16 | 74 | 40 | 31 | 9 | 264 | 164 | 100 |
| Region I | 142 | 45 | 97 | 105 | 93 | 12 | 764 | 494 | 270 |
| Region J | 301 | 85 | 216 | 204 | 153 | 51 | 1,004 | 702 | 302 |
| Region K | 161 | 48 | 113 | 163 | 99 | 64 | 748 | 476 | 272 |
| Region L | 107 | 32 | 75 | 74 | 62 | 12 | 481 | 293 | 188 |
| Region M | 84 | 15 | 69 | 60 | 36 | 24 | 325 | 194 | 131 |
| Region N | 251 | 79 | 172 | 232 | 195 | 37 | 1,195 | 954 | 241 |



Published May 7, 2020 12:59 pm

| Most Impacted Counties | | | | | | | |
|------------------------|-------|---------|------------|--|--|--|--|
| Counties | Cases | *Change | Fatalities | | | | |
| Fulton | 3,250 | +8 | 137 | | | | |
| Dekalb | 2,391 | +37 | 61 | | | | |
| Gwinnett | 2,236 | +29 | 82 | | | | |
| Cobb | 2,011 | +23 | 107 | | | | |
| Hall | 1,933 | +48 | 27 | | | | |
| Dougherty | 1,555 | (1) | 126 | | | | |
| Clayton | 876 | +32 | 33 | | | | |
| Cherokee | 554 | +8 | 16 | | | | |
| Henry | 551 | +9 | 14 | | | | |
| Richmond | 430 | +2 | 15 | | | | |
| Carroll | 389 | (1) | 15 | | | | |
| Sumter | 387 | +2 | 29 | | | | |
| Habersham | 379 | +7 | 12 | | | | |
| Bibb | 368 | +2 | 14 | | | | |
| Douglas | 365 | +11 | 11 | | | | |
| Bartow | 359 | +3 | 32 | | | | |
| Forsyth | 359 | +5 | 10 | | | | |
| Muscogee | 350 | +5 | 12 | | | | |
| Lee | 338 | +5 | 22 | | | | |
| Mitchell | 338 | +5 | 31 | | | | |
| Chatham | 283 | +1 | 12 | | | | |
| Houston | 281 | +9 | 14 | | | | |
| Baldwin | 265 | +2 | 10 | | | | |
| Coweta | 248 | +3 | 4 | | | | |
| Unknown | 833 | | 0 | | | | |

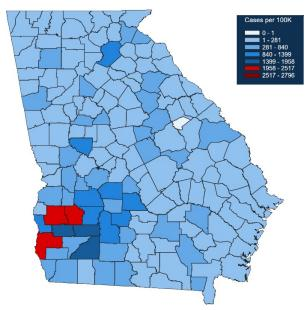
Based on patient county of residence when known

Number in red indicates increase in cases

Changes in RED

| <u>Cumulative Cases</u> | | | | | | |
|--------------------------------|-----------|---------|--|--|--|--|
| Positives Fatalities | | | | | | |
| Georgia | 31,309 | 1,336 | | | | |
| U.S. | 1,231,992 | 73,573 | | | | |
| World | 3,784,085 | 264,679 | | | | |

COVID-19 Confirmed Case Rate per 100,000 persons by County



Counties with COVID-19 Cases: 158

*Current Confirmed COVID-19 Hospitalizations: 1,309

**Does not include persons under investigation for COVID-19

*** Pulled from DPH's 12:25 p.m. Status Report

Situation Report # 053

Hot Topic

Gov. Kemp, DPH, GEMA/HS, Georgia Guard, and Augusta University President to Update Georgians on COVID-19

Governor Brian P. Kemp, Georgia Department of Public Health Commissioner Dr. Kathleen Toomey, Georgia Emergency Management and Homeland Security Agency Director Homer Bryson, Georgia National Guard Adjutant General Tom Carden, and Augusta University President Dr. Brooks Keel will give a briefing on COVID-19 on Thursday, May 7 at 3:30 p.m. Watch online on Governor Kemp's Facebook page or at the link below.

https://www.gpb.org/coronavirus

Fatality Statistics

Median Age: 75

Age Range: 22 – 106 years Sex: Male 705 Female 631

References

www.DoINeedaCOVID19Test.com

www.dph.georgia.gov

www.gema.ga.gov

www.cdc.gov

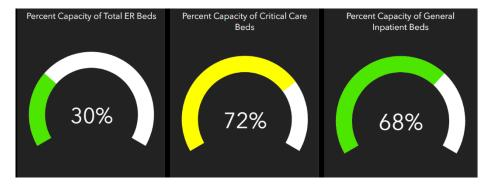
www.coronavirus.gov

www.gadoe.org

COVID-19 Hotline

^{*} Change within the past 24 hours

G



Medical Facility Essential Elements

| | ER Beds | | Critical Care Beds | | | General Inpatient Beds | | | |
|----------|------------|-----|-----------------------|-------|-----|---------------------------|-------|-------|-------|
| | Сар | Use | Avail | Сар | Use | Avail | Сар | Use | Avail |
| Region A | 133 | 28 | 105 | 47 | 32 | 15 | 467 | 177 | 290 |
| Region B | 185 | 22 | 163 | 156 | 99 | 57 | 889 | 531 | 358 |
| Region C | 210 | 53 | 157 | 191 | 114 | 77 | 837 | 608 | 229 |
| Region D | 1,007 | 375 | 632 | 1,239 | 846 | 393 | 4,799 | 3,267 | 1,532 |
| Region E | 142 | 25 | 117 | 70 | 54 | 16 | 633 | 463 | 170 |
| Region F | 304 | 93 | 211 | 230 | 202 | 28 | 1,493 | 1,181 | 300 |
| Region G | 231 | 65 | 166 | 182 | 141 | 41 | 1,291 | 877 | 414 |
| Region H | 90 | 14 | 76 | 40 | 35 | 5 | 273 | 166 | 107 |
| Region I | 142 | 35 | 107 | 105 | 89 | 16 | 777 | 495 | 282 |
| Region J | 301 | 92 | 209 | 204 | 160 | 44 | 1,004 | 708 | 296 |
| Region K | 161 | 54 | 107 | 151 | 104 | 47 | 722 | 486 | 236 |
| Region L | 107 | 30 | 77 | 74 | 56 | 18 | 481 | 260 | 221 |
| Region M | 84 | 19 | 65 | 60 | 32 | 28 | 325 | 180 | 145 |
| Region N | 251 | 87 | 164 | 232 | 193 | 39 | 1,254 | 939 | 315 |



Published May 8, 2020 1:05 pm

| Most Impacted Counties | | | | | | | |
|------------------------|-------|---------|------------|--|--|--|--|
| Counties | Cases | *Change | Fatalities | | | | |
| Fulton | 3,302 | +52 | 137 | | | | |
| Dekalb | 2,435 | +44 | 62 | | | | |
| Gwinnett | 2,318 | +82 | 85 | | | | |
| Cobb | 2,062 | +51 | 109 | | | | |
| Hall | 1,993 | +60 | 27 | | | | |
| Dougherty | 1,572 | +17 | 126 | | | | |
| Clayton | 883 | +7 | 34 | | | | |
| Cherokee | 578 | +24 | 17 | | | | |
| Henry | 564 | +13 | 14 | | | | |
| Richmond | 438 | +8 | 15 | | | | |
| Sumter | 391 | +4 | 29 | | | | |
| Carroll | 389 | 0 | 16 | | | | |
| Habersham | 385 | +6 | 16 | | | | |
| Bibb | 381 | +13 | 14 | | | | |
| Douglas | 380 | +15 | 11 | | | | |
| Forsyth | 364 | +5 | 10 | | | | |
| Bartow | 360 | +1 | 31 | | | | |
| Muscogee | 356 | +6 | 12 | | | | |
| Mitchell | 340 | +2 | 31 | | | | |
| Lee | 339 | +1 | 22 | | | | |
| Chatham | 291 | +8 | 12 | | | | |
| Houston | 281 | 0 | 15 | | | | |
| Baldwin | 270 | +5 | 10 | | | | |
| Coweta | 259 | +11 | 4 | | | | |
| Unknown | 852 | | 0 | | | | |

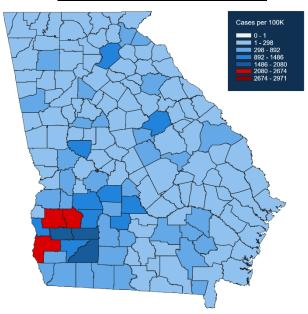
Based on patient county of residence when known

Number in red indicates increase in cases

Changes in RED

| Cumulative Cases | | | | | | |
|-------------------------|-----------|--------|--|--|--|--|
| Positives Fatalities | | | | | | |
| Georgia | 32,016 | 1,357 | | | | |
| U.S. | 1,263,052 | 75,852 | | | | |
| World 3,877,914 270,537 | | | | | | |

COVID-19 Confirmed Case Rate per 100,000 persons by County



Counties with COVID-19 Cases: 159

*Current Confirmed COVID-19 Hospitalizations: 1,227

**Does not include persons under investigation for COVID-19

*** Pulled from DPH's 12:25 p.m. Status Report

Situation Report # 054

Hot Topic

COVID-19 Testing Available For All Georgians!

Effective **immediately**, testing is available to all Georgians who request it, whether they have symptoms or not. There are more than 65 specimen point of collection sites (SPOC) throughout the state, with an additional 30 mobile SPOCs. Locations and hours vary daily.

Individuals wanting to be tested can contact any Georgia public health department to schedule an appointment at a SPOC location convenient to them. Contact information for local health departments can be found on the DPH homepage at https://dph.georgia.gov/.

Fatality Statistics

Median Age: 75

Age Range: **22 – 106 years** Sex: Male **717** Female **640**

References

www.DoINeedaCOVID19Test.com

www.dph.georgia.gov

www.gema.ga.gov

www.cdc.gov

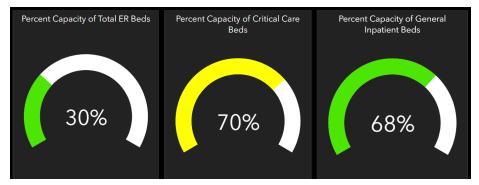
www.coronavirus.gov

www.gadoe.org

COVID-19 Hotline

^{*} Change within the past 24 hours

G



Medical Facility Essential Elements

| | ER Beds | | | Critical Care Beds | | | General Inpatient Beds | | |
|----------|------------|-----|-------|-----------------------|-----|-------|---------------------------|-------|-------|
| | Сар | Use | Avail | Сар | Use | Avail | Сар | Use | Avail |
| Region A | 133 | 26 | 107 | 47 | 23 | 24 | 467 | 173 | 294 |
| Region B | 185 | 87 | 98 | 156 | 97 | 59 | 750 | 477 | 273 |
| Region C | 210 | 51 | 159 | 191 | 101 | 90 | 837 | 624 | 213 |
| Region D | 1,007 | 393 | 614 | 1,234 | 847 | 387 | 4,796 | 3,254 | 1,542 |
| Region E | 142 | 28 | 114 | 70 | 51 | 19 | 633 | 455 | 178 |
| Region F | 304 | 91 | 213 | 230 | 197 | 33 | 1,493 | 1,165 | 328 |
| Region G | 231 | 66 | 165 | 182 | 137 | 45 | 1,291 | 856 | 435 |
| Region H | 90 | 19 | 71 | 40 | 30 | 10 | 282 | 180 | 102 |
| Region I | 142 | 38 | 104 | 105 | 81 | 24 | 777 | 467 | 310 |
| Region J | 301 | 82 | 219 | 204 | 145 | 59 | 1,014 | 718 | 296 |
| Region K | 161 | 31 | 130 | 151 | 95 | 56 | 741 | 505 | 236 |
| Region L | 107 | 13 | 94 | 74 | 57 | 17 | 481 | 283 | 198 |
| Region M | 84 | 13 | 71 | 60 | 40 | 20 | 325 | 176 | 149 |
| Region N | 251 | 72 | 179 | 232 | 188 | 44 | 1,250 | 926 | 324 |



Published May 9, 2020 12:57 pm

| Most Impacted Counties | | | | | | | | |
|------------------------|-------|---------|------------|--|--|--|--|--|
| Counties | Cases | *Change | Fatalities | | | | | |
| Fulton | 3,381 | +79 | 144 | | | | | |
| Dekalb | 2,485 | +50 | 69 | | | | | |
| Gwinnett | 2,398 | +80 | 87 | | | | | |
| Cobb | 2,109 | +47 | 114 | | | | | |
| Hall | 2,002 | +9 | 28 | | | | | |
| Dougherty | 1,586 | +14 | 126 | | | | | |
| Clayton | 901 | +18 | 34 | | | | | |
| Cherokee | 593 | +15 | 17 | | | | | |
| Henry | 590 | +26 | 14 | | | | | |
| Richmond | 444 | +6 | 16 | | | | | |
| Douglas | 399 | +19 | 11 | | | | | |
| Sumter | 398 | +7 | 32 | | | | | |
| Carroll | 393 | +4 | 17 | | | | | |
| Habersham | 386 | +1 | 16 | | | | | |
| Bibb | 367 | (14) | 15 | | | | | |
| Forsyth | 366 | +2 | 10 | | | | | |
| Muscogee | 364 | +8 | 12 | | | | | |
| Bartow | 361 | +1 | 31 | | | | | |
| Mitchell | 344 | +4 | 31 | | | | | |
| Lee | 339 | 0 | 22 | | | | | |
| Chatham | 297 | +6 | 12 | | | | | |
| Houston | 285 | +4 | 15 | | | | | |
| Baldwin | 270 | 0 | 12 | | | | | |
| Coweta | 261 | +2 | 4 | | | | | |
| Unknown | 767 | | 0 | | | | | |

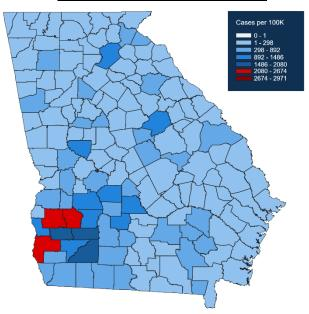
Based on patient county of residence when known

Number in red indicates increase in cases

Changes in RED

| Cumulative Cases | | | | | | | |
|--------------------------------|-----------|--------|--|--|--|--|--|
| Positives Fatalities | | | | | | | |
| Georgia | 32,504 | 1,400 | | | | | |
| U.S. | 1,288,569 | 77,344 | | | | | |
| World 3,974,036 276,007 | | | | | | | |

COVID-19 Confirmed Case Rate per 100,000 persons by County



Counties with COVID-19 Cases: 159

*Current Confirmed COVID-19 Hospitalizations: 1,179

**Does not include persons under investigation for COVID-19

*** Pulled from DPH's 12:25 p.m. Status Report

Situation Report # 055

Hot Topic

COVID-19 Testing Available For All Georgians!

Effective **immediately**, testing is available to all Georgians who request it, whether they have symptoms or not. There are more than 65 specimen point of collection sites (SPOC) throughout the state, with an additional 30 mobile SPOCs. Locations and hours vary daily.

Individuals wanting to be tested can contact any Georgia public health department to schedule an appointment at a SPOC location convenient to them. Contact information for local health departments can be found on the DPH homepage at https://dph.georgia.gov/.

Fatality Statistics

Median Age: 75

Age Range: 22 – 106 years Sex: Male 742 Female 658

References

www.DoINeedaCOVID19Test.com

www.dph.georgia.gov

www.gema.ga.gov

www.cdc.gov

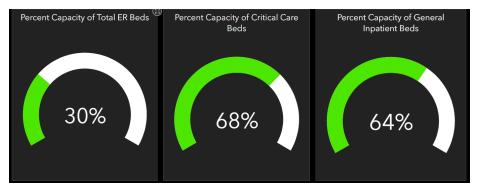
www.coronavirus.gov

www.gadoe.org

COVID-19 Hotline

^{*} Change within the past 24 hours

RCH Regions



Medical Facility Essential Elements

| | | ER Beds | | Crit | Critical Care Beds | | | General Inpatient Beds | | |
|----------|-------|------------|-------|-------|-----------------------|-------|-------|---------------------------|-------|--|
| | Сар | Use | Avail | Сар | Use | Avail | Сар | Use | Avail | |
| Region A | 133 | 23 | 110 | 47 | 28 | 19 | 467 | 128 | 339 | |
| Region B | 185 | 86 | 99 | 156 | 105 | 51 | 746 | 460 | 286 | |
| Region C | 210 | 52 | 158 | 191 | 100 | 91 | 837 | 602 | 235 | |
| Region D | 1,007 | 401 | 606 | 1,235 | 838 | 397 | 4,787 | 3,138 | 1,649 | |
| Region E | 142 | 28 | 114 | 70 | 52 | 18 | 633 | 434 | 199 | |
| Region F | 304 | 75 | 229 | 230 | 197 | 33 | 1,496 | 1,111 | 385 | |
| Region G | 231 | 66 | 165 | 182 | 116 | 66 | 1,291 | 801 | 490 | |
| Region H | 90 | 24 | 66 | 40 | 30 | 10 | 272 | 139 | 133 | |
| Region I | 142 | 60 | 82 | 105 | 81 | 24 | 777 | 438 | 339 | |
| Region J | 301 | 68 | 233 | 204 | 148 | 56 | 1,014 | 673 | 341 | |
| Region K | 161 | 33 | 128 | 163 | 96 | 67 | 741 | 450 | 291 | |
| Region L | 107 | 24 | 83 | 74 | 55 | 19 | 481 | 264 | 217 | |
| Region M | 84 | 8 | 76 | 60 | 27 | 33 | 325 | 168 | 157 | |
| Region N | 251 | 42 | 209 | 232 | 173 | 59 | 1,260 | 910 | 350 | |

Cap – Capacity Use – In Use Avail – Availability



Published May 10, 2020 1:05 pm

| Most Impacted Counties | | | | | | | | |
|-------------------------------|-------|---------|------------|--|--|--|--|--|
| Counties | Cases | *Change | Fatalities | | | | | |
| Fulton | 3,466 | 85 | 144 | | | | | |
| DeKalb | 2,513 | 28 | 69 | | | | | |
| Gwinnett | 2,440 | 42 | 87 | | | | | |
| Cobb | 2,151 | 42 | 117 | | | | | |
| Hall | 2,009 | 7 | 28 | | | | | |
| Dougherty | 1,589 | 3 | 126 | | | | | |
| Clayton | 923 | 22 | 34 | | | | | |
| Henry | 603 | 13 | 14 | | | | | |
| Cherokee | 597 | 4 | 17 | | | | | |
| Richmond | 445 | 1 | 16 | | | | | |
| Douglas | 402 | 3 | 11 | | | | | |
| Sumter | 400 | 2 | 32 | | | | | |
| Carroll | 393 | 0 | 17 | | | | | |
| Forsyth | 386 | 20 | 10 | | | | | |
| Habersham | 386 | 0 | 16 | | | | | |
| Bibb | 367 | 0 | 15 | | | | | |
| Muscogee | 366 | 2 | 12 | | | | | |
| Bartow | 364 | 3 | 31 | | | | | |
| Mitchell | 350 | 6 | 31 | | | | | |
| Lee | 339 | 0 | 22 | | | | | |
| Chatham | 301 | 4 | 12 | | | | | |
| Houston | 285 | 0 | 15 | | | | | |
| Coweta | 274 | 13 | 4 | | | | | |
| Baldwin | 272 | 2 | 12 | | | | | |
| Unknown | 751 | | 1 | | | | | |

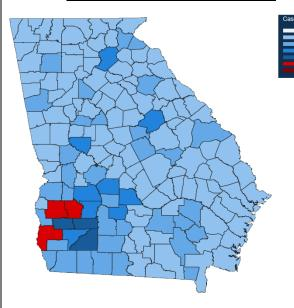
Based on patient county of residence when known

Number in red indicates increase in cases

Changes in RED

| <u>Cumulative Cases</u> | | | | | | | |
|-------------------------|-----------|---------|--|--|--|--|--|
| Positives Fatalities | | | | | | | |
| Georgia | 32,976 | 1,404 | | | | | |
| U.S. | 1,311,923 | 78,855 | | | | | |
| World | 4,053,701 | 279,892 | | | | | |

COVID-19 Confirmed Case Rate per 100,000 persons by County



Counties with COVID-19 Cases: 159

*Current Confirmed COVID-19 Hospitalizations: 1,144

**Does not include persons under investigation for COVID-19

*** Pulled from DPH's 12:25 p.m. Status Report

Situation Report # 056

Hot Topic

COVID-19 Testing Available For All Georgians

Testing is available to all Georgians who request it, regardless of whether or not they have symptoms. There are more than 65 Specimen Point of Collection Sites (SPOC) throughout the state, with an additional 30 mobile SPOCs. Locations and hours vary daily.

Individuals wanting to be tested can contact any Georgia Public Health Department to schedule an appointment at a SPOC location convenient to them. For more information on testing locations, visit: https://dph.georgia.gov/locations/covid-19-testing-site

Fatality Statistics

Median Age: 75

Age Range: 22 - 106 years

Sex: Male 743 Female 659 (Unknown: 2)

References

www.DoINeedaCOVID19Test.com

www.dph.georgia.gov

www.gema.ga.gov

www.cdc.gov

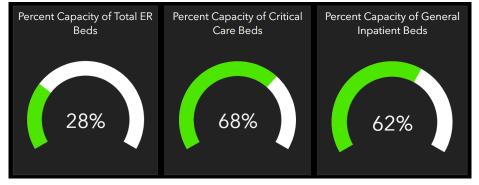
www.coronavirus.gov

www.gadoe.org

COVID-19 Hotline

^{*} Change within the past 24 hours

RCH Regions



Medical Facility Essential Elements

| | | ER Beds | | Crit | Critical Care Beds | | | General Inpatient Beds | | |
|----------|-------|------------|-------|-------|-----------------------|-------|-------|---------------------------|-------|--|
| | Сар | Use | Avail | Сар | Use | Avail | Сар | Use | Avail | |
| Region A | 133 | 26 | 107 | 47 | 23 | 24 | 467 | 133 | 334 | |
| Region B | 185 | 58 | 127 | 156 | 106 | 50 | 746 | 439 | 307 | |
| Region C | 210 | 46 | 164 | 191 | 89 | 102 | 837 | 556 | 281 | |
| Region D | 1,007 | 379 | 628 | 1,229 | 834 | 395 | 4,784 | 3,022 | 1,762 | |
| Region E | 142 | 40 | 102 | 70 | 53 | 17 | 633 | 423 | 210 | |
| Region F | 304 | 74 | 230 | 230 | 193 | 37 | 1,496 | 1,070 | 426 | |
| Region G | 231 | 63 | 168 | 182 | 114 | 68 | 1,291 | 818 | 473 | |
| Region H | 90 | 20 | 70 | 40 | 30 | 10 | 273 | 129 | 144 | |
| Region I | 142 | 62 | 80 | 105 | 76 | 29 | 777 | 405 | 372 | |
| Region J | 301 | 62 | 239 | 202 | 150 | 52 | 986 | 640 | 346 | |
| Region K | 161 | 30 | 131 | 163 | 86 | 77 | 741 | 464 | 277 | |
| Region L | 107 | 18 | 89 | 74 | 52 | 22 | 481 | 248 | 233 | |
| Region M | 84 | 16 | 68 | 60 | 26 | 34 | 325 | 164 | 161 | |
| Region N | 251 | 50 | 201 | 232 | 176 | 56 | 1,278 | 844 | 434 | |

Cap – Capacity Use – In Use Avail – Availability



Published May 11, 2020 2:48 pm

Changes are in RED

Situation Report #057

Most Impacted Counties

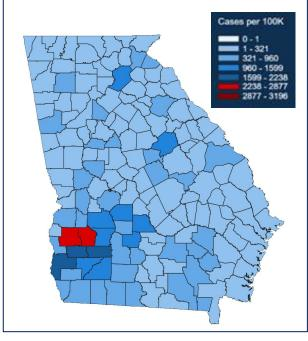
| Counties | Cases | *Change | Fatalities |
|-----------|-------|---------|------------|
| Fulton | 3516 | 50 | 145 |
| DeKalb | 2544 | 31 | 71 |
| Gwinnett | 2457 | 17 | 92 |
| Cobb | 2176 | 25 | 118 |
| Hall | 2026 | 17 | 29 |
| Dougherty | 1597 | 8 | 128 |
| Clayton | 933 | 10 | 34 |
| Cherokee | 609 | 12 | 18 |
| Henry | 605 | 2 | 14 |
| Richmond | 446 | 1 | 16 |
| Douglas | 417 | 15 | 11 |
| Sumter | 400 | 0 | 33 |
| Carroll | 395 | 2 | 18 |
| Forsyth | 391 | 5 | 10 |
| Habersham | 386 | 0 | 16 |
| Muscogee | 374 | 8 | 14 |
| Bibb | 367 | 0 | 15 |
| Bartow | 363 | (1) | 33 |
| Mitchell | 352 | 2 | 32 |
| Lee | 340 | 1 | 22 |
| Chatham | 304 | 3 | 12 |
| Houston | 285 | 0 | 15 |
| Coweta | 278 | 4 | 4 |
| Baldwin | 272 | 0 | 13 |
| Unknown | 978 | | 2 |

Based on patient county of residence when known

Cumulative Cases

| | Positives | Fatalities |
|---------|-----------|------------|
| Georgia | 33,927 | 1,441 |
| U.S. | 1,337,541 | 79,825 |
| World | 4,148,034 | 284,124 |

COVID-19 Confirmed Case Rate per 100,000 persons by County



^{*}Current Confirmed COVID-19 Hospitalizations: 1,133

Hot Topic

Gov. Kemp, DPH, GEMA/HS and Georgia Guard to Update Georgians on COVID-19

Governor Brian P. Kemp, Georgia Department of Public Health Commissioner Dr. Kathleen Toomey, Georgia Emergency Management and Homeland Security Agency Director Homer Bryson and Georgia National Guard Adjutant General Tom Carden will give a briefing on COVID-19 on Tuesday, May 12, at 11:00 a.m. Watch online on Governor Kemp's Facebook page or at the link below.

https://www.gpb.org/coronavirus

| Fatality Statistics | | | | | |
|-------------------------|---------------------|--|--|--|--|
| Median Age 75 years old | | | | | |
| Age Range | 22 to 106 years old | | | | |
| Male | 758 | | | | |
| Female | 681 | | | | |
| Unknown | 2 | | | | |

References

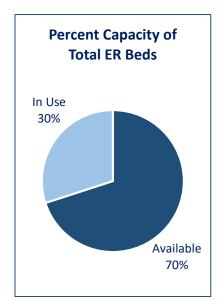
www.DolNeedaCOVID19Test.com
www.dph.georgia.gov
www.gema.ga.gov
www.cdc.gov
www.coronavirus.gov

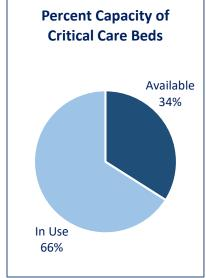
COVID-19 Hotline (844) 442-2681

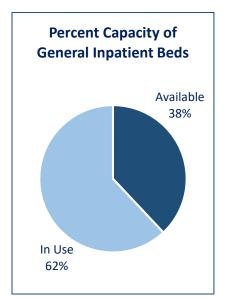
^{*} Change within the past 24 hours Number in red indicates increase in cases

^{***}Does not include persons under investigation for COVID-19

*** Pulled from DPH's 1:00 p.m. Status Report







| Adult Ventilator Statistics | | | | | | |
|-----------------------------|--------------------|--|--|--|--|--|
| Capacity | 2,840 | | | | | |
| In Use | 871 (31%) | | | | | |
| Availability | 1,969 (69%) | | | | | |

| | ER Beds | | | Critic | al Care I | Beds | General Inpatient Beds | | |
|----------|---------|-------|-------|--------|-----------|-------|------------------------|-------|-------|
| | Сар | Use | Avail | Сар | Use | Avail | Сар | Use | Avail |
| Region A | 133 | 30 | 103 | 47 | 26 | 21 | 467 | 175 | 292 |
| Region B | 185 | 27 | 158 | 156 | 101 | 55 | 744 | 468 | 276 |
| Region C | 210 | 52 | 158 | 191 | 93 | 98 | 797 | 561 | 236 |
| Region D | 1,007 | 404 | 603 | 1,229 | 795 | 434 | 4,789 | 2,956 | 1,833 |
| Region E | 142 | 34 | 108 | 70 | 51 | 19 | 633 | 437 | 196 |
| Region F | 304 | 73 | 231 | 230 | 204 | 26 | 1,496 | 1,072 | 424 |
| Region G | 231 | 68 | 163 | 182 | 111 | 71 | 1,291 | 811 | 480 |
| Region H | 90 | 20 | 70 | 40 | 32 | 8 | 272 | 130 | 142 |
| Region I | 142 | 38 | 104 | 105 | 76 | 29 | 777 | 382 | 395 |
| Region J | 301 | 74 | 227 | 202 | 157 | 45 | 986 | 658 | 328 |
| Region K | 161 | 51 | 110 | 163 | 86 | 77 | 741 | 477 | 264 |
| Region L | 107 | 26 | 81 | 74 | 52 | 22 | 481 | 263 | 218 |
| Region M | 84 | 29 | 55 | 60 | 27 | 33 | 325 | 169 | 156 |
| Region N | 251 | 79 | 172 | 232 | 169 | 63 | 1,286 | 844 | 442 |
| TOTALS | 3,348 | 1,005 | 2,343 | 2,981 | 1,980 | 1,001 | 15,085 | 9,403 | 5,682 |





Published May 12, 2020 1:50 pm

Changes are in RED

Situation Report #057

Most Impacted Counties

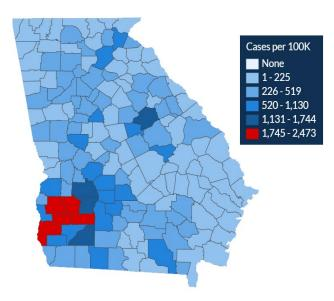
| Counties | Cases | *Change | Fatalities |
|-----------|-------|---------|------------|
| Fulton | 3,530 | +14 | 147 |
| DeKalb | 2,569 | +25 | 72 |
| Gwinnett | 2,492 | +35 | 96 |
| Cobb | 2,233 | +57 | 122 |
| Hall | 2,051 | +25 | 29 |
| Dougherty | 1,610 | +13 | 128 |
| Clayton | 947 | +14 | 35 |
| Cherokee | 626 | +17 | 18 |
| Henry | 614 | +9 | 15 |
| Richmond | 456 | +10 | 16 |
| Douglas | 417 | 0 | 12 |
| Sumter | 402 | +2 | 33 |
| Forsyth | 398 | +7 | 10 |
| Carroll | 397 | +2 | 19 |
| Habersham | 387 | +1 | 16 |
| Muscogee | 385 | +11 | 15 |
| Bibb | 375 | +8 | 15 |
| Bartow | 366 | +3 | 33 |
| Mitchell | 353 | +1 | 32 |
| Lee | 341 | +1 | 22 |
| Chatham | 319 | +15 | 13 |
| Houston | 287 | +2 | 15 |
| Coweta | 280 | +2 | 4 |
| Baldwin | 275 | +3 | 12 |
| ‡Unknown | 1,221 | | 2 |

[‡]Based on patient county of residence when known

Cumulative Cases

| | Positives | Fatalities |
|---------|-----------|------------|
| Georgia | 34,635 | 1,461 |
| U.S. | 1,354,504 | 81,076 |
| World | 4,222,968 | 288,368 |

COVID-19 Confirmed Case Rate per 100,000 persons by County



^{*}Current Confirmed COVID-19 Hospitalizations: 1,125

Hot Topic

Gov. Kemp, DPH, GEMA/HS and Georgia Guard to Update Georgians on COVID-19

Governor Brian P. Kemp, Georgia Department of Public Health Commissioner Dr. Kathleen Toomey, Georgia Emergency Management and Homeland Security Agency Director Homer Bryson and Georgia National Guard Adjutant General Tom Carden will give a briefing on COVID-19 today, May 12, at 4:00 p.m. Watch online on Governor Kemp's Facebook page or at the link below.

https://www.gpb.org/coronavirus

| Fatality Statistics | | | | |
|---------------------|---------------------|--|--|--|
| Average Age | 73.6 years old | | | |
| Age Range | 22 to 90+ years old | | | |
| Male | 771 | | | |
| Female | 690 | | | |
| Unknown 0 | | | | |

References

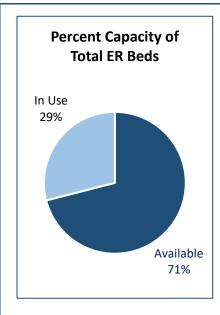
www.DoINeedaCOVID19Test.com
www.dph.georgia.gov
www.gema.ga.gov
www.cdc.gov
www.coronavirus.gov

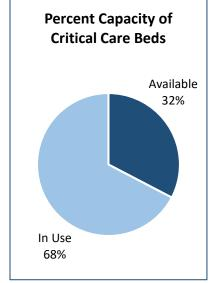
COVID-19 Hotline

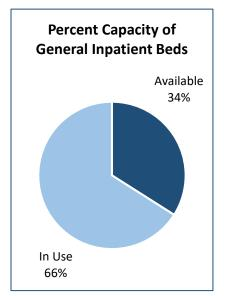
^{*} Change in cases within the past 24 hours Number in red indicates increase in cases

^{***}Does not include persons under investigation for COVID-19

*** Pulled from DPH's 1:00 p.m. Status Report







| Adult Ventilator Statistics | | | | |
|-----------------------------|--------------------|--|--|--|
| Capacity | 2,840 | | | |
| In Use | 884 (31%) | | | |
| Availability | 1,950 (69%) | | | |

| | ı | ER Beds | | Critic | al Care E | Beds | Genera | ıl Inpatien | t Beds |
|----------|-------|---------|-------|--------|-----------|-------|--------|-------------|--------|
| | Сар | Use | Avail | Сар | Use | Avail | Сар | Use | Avail |
| Region A | 133 | 24 | 109 | 47 | 27 | 20 | 467 | 191 | 276 |
| Region B | 185 | 24 | 161 | 156 | 98 | 58 | 744 | 499 | 245 |
| Region C | 210 | 57 | 153 | 191 | 107 | 84 | 797 | 605 | 192 |
| Region D | 1,007 | 456 | 551 | 1,227 | 817 | 410 | 4,791 | 3,171 | 1,620 |
| Region E | 142 | 21 | 121 | 70 | 52 | 18 | 633 | 443 | 190 |
| Region F | 304 | 79 | 225 | 230 | 192 | 38 | 1,498 | 1,137 | 361 |
| Region G | 231 | 48 | 183 | 182 | 115 | 67 | 1,291 | 857 | 434 |
| Region H | 90 | 20 | 70 | 40 | 30 | 10 | 284 | 153 | 131 |
| Region I | 142 | 44 | 98 | 102 | 73 | 29 | 777 | 416 | 361 |
| Region J | 301 | 50 | 251 | 204 | 162 | 42 | 1,014 | 697 | 317 |
| Region K | 161 | 40 | 121 | 163 | 86 | 77 | 758 | 486 | 272 |
| Region L | 107 | 19 | 88 | 74 | 49 | 25 | 481 | 293 | 188 |
| Region M | 84 | 19 | 65 | 60 | 35 | 25 | 325 | 195 | 130 |
| Region N | 251 | 86 | 165 | 220 | 170 | 50 | 1,273 | 873 | 400 |
| TOTALS | 3,348 | 987 | 2,361 | 2,966 | 2,013 | 953 | 15,133 | 10,016 | 5,117 |





Published May 13, 2020 3:07 pm

Changes are in RED

Situation Report #058

Most Impacted Counties

| | · impac | | |
|-----------|---------|---------|------------|
| Counties | Cases | *Change | Fatalities |
| Fulton | 3606 | +76 | 151 |
| DeKalb | 2619 | +50 | 73 |
| Gwinnett | 2505 | +13 | 101 |
| Cobb | 2266 | +33 | 125 |
| Hall | 2068 | +17 | 37 |
| Dougherty | 1643 | +33 | 129 |
| Clayton | 954 | +7 | 35 |
| Cherokee | 651 | +25 | 21 |
| Henry | 615 | +1 | 15 |
| Richmond | 470 | +14 | 17 |
| Douglas | 419 | +2 | 14 |
| Sumter | 407 | +5 | 35 |
| Carroll | 397 | 0 | 19 |
| Habersham | 395 | +8 | 15 |
| Muscogee | 394 | +9 | 15 |
| Forsyth | 391 | -7 | 11 |
| Mitchell | 379 | +26 | 32 |
| Bibb | 377 | +2 | 14 |
| Bartow | 374 | +8 | 34 |
| Lee | 343 | +2 | 22 |
| Chatham | 333 | +14 | 14 |
| Houston | 290 | +3 | 15 |
| Coweta | 279 | -1 | 4 |
| Baldwin | 278 | +3 | 12 |
| Unknown | 1369 | | 0 |

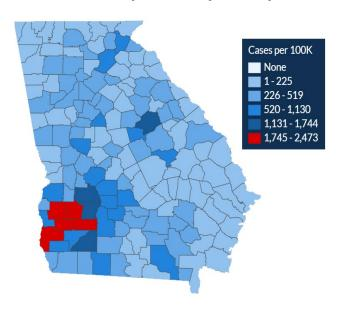
[‡]Based on patient county of residence when known

Number in red indicates increase in cases

Cumulative Cases

| | Positives | Fatalities |
|---------|-----------|------------|
| Georgia | 35,332 | 1,505 |
| U.S. | 1,375,949 | 82,806 |
| World | 4,308,055 | 294,155 |

COVID-19 Confirmed Case Rate per 100,000 persons by County



^{*}Current Confirmed COVID-19 Hospitalizations: 1,091

Hot Topic

Governor Kemp Announces COVID-19 Policies for Daycare Centers, Summer Camps and More

On May 12, Gov. Brian P. Kemp announced additional steps to be taken in the reopening of Georgia. While social distancing measures and many of the mitigation strategies previously implemented by businesses remain in effect, additional guidance was issued regarding daycare centers, public pools, summer camps and other activities. A full explanation is available in the Governor's Executive Order here:

https://gov.georgia.gov/document/2020-executiveorder/05122001/download

| Fatality Statistics | | | | |
|----------------------------|---------------------|--|--|--|
| Average Age 73.3 years old | | | | |
| Age Range | 22 to 90+ years old | | | |
| Male | 793 | | | |
| Female | 712 | | | |

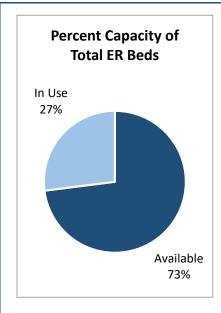
References

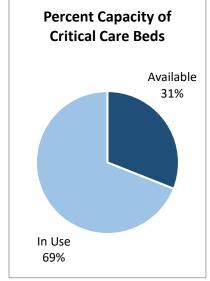
www.DoINeedaCOVID19Test.com www.dph.georgia.gov www.gema.ga.gov www.cdc.gov www.coronavirus.gov

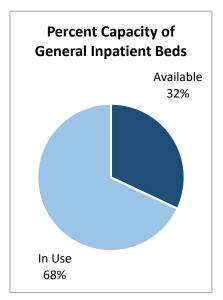
COVID-19 Hotline

^{*}Change in cases within the past 24 hours

^{**}Does not include persons under investigation for COVID-19 *** Pulled from DPH's 1:25 p.m. Status Report

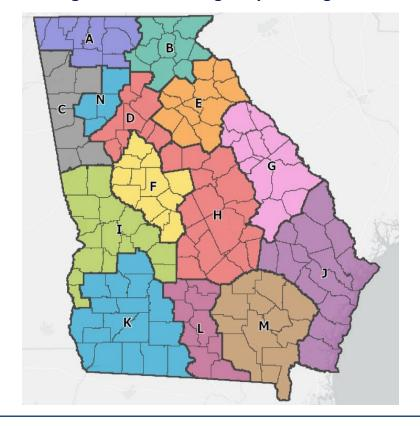






| Adult Ventilator Statistics | | | | |
|-----------------------------|--------------------|--|--|--|
| Capacity | 2,834 | | | |
| In Use | 875 (31%) | | | |
| Availability | 1,959 (69%) | | | |

| | 1 | ER Beds | | Critic | al Care E | Beds | Genera | l Inpatien | t Beds |
|----------|-------|---------|-------|--------|-----------|-------|--------|------------|--------|
| | Сар | Use | Avail | Сар | Use | Avail | Сар | Use | Avail |
| Region A | 133 | 22 | 111 | 47 | 24 | 23 | 464 | 199 | 265 |
| Region B | 185 | 23 | 162 | 156 | 108 | 48 | 744 | 516 | 228 |
| Region C | 210 | 57 | 153 | 191 | 115 | 76 | 797 | 661 | 136 |
| Region D | 1,007 | 397 | 610 | 1,227 | 831 | 396 | 4,793 | 3,247 | 1,546 |
| Region E | 142 | 31 | 111 | 70 | 57 | 13 | 633 | 456 | 177 |
| Region F | 304 | 66 | 238 | 230 | 198 | 32 | 1,500 | 1,164 | 336 |
| Region G | 231 | 42 | 189 | 182 | 108 | 74 | 1,291 | 927 | 364 |
| Region H | 90 | 14 | 76 | 40 | 29 | 11 | 282 | 166 | 116 |
| Region I | 142 | 35 | 107 | 105 | 78 | 27 | 777 | 444 | 333 |
| Region J | 301 | 62 | 239 | 204 | 163 | 41 | 1,014 | 722 | 292 |
| Region K | 161 | 44 | 117 | 163 | 86 | 77 | 756 | 503 | 253 |
| Region L | 107 | 26 | 81 | 74 | 54 | 20 | 481 | 305 | 176 |
| Region M | 84 | 13 | 71 | 60 | 29 | 31 | 325 | 206 | 119 |
| Region N | 251 | 67 | 184 | 220 | 173 | 47 | 1,272 | 823 | 449 |
| TOTALS | 3,348 | 899 | 2,449 | 2,969 | 2,053 | 916 | 15,129 | 10,339 | 4,790 |





Published May 14, 2020 2:00 pm

Changes are in RED

Situation Report #059

Most Impacted Counties

| ge Fatalities |
|---------------|
| |
| 158 |
| 74 |
| 101 |
| 128 |
| 37 |
| 131 |
| 34 |
| 21 |
| 16 |
| 17 |
| 14 |
| 35 |
| 15 |
| 15 |
| 19 |
| 11 |
| 32 |
| 35 |
| 14 |
| 14 |
| 22 |
| 16 |
| 4 |
| 12 |
| 0 |
| |

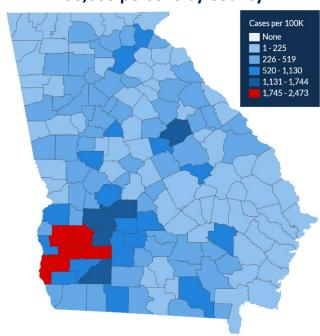
Based on patient county of residence when known *Change in cases within the past 24 hours

Number in red indicates increase in cases

Cumulative Cases

| | Positives | Fatalities |
|---------|-----------|------------|
| Georgia | 35,858 | 1,527 |
| U.S. | 1,398,393 | 84,575 |
| World | 4,399,550 | 299,333 |

COVID-19 Confirmed Case Rate per 100,000 persons by County



^{*}Current Confirmed COVID-19 Hospitalizations: 1,060

Hot Topic

Exxon Mobil Donates More Than 12,000
Gallons of Hand Sanitizer

GEMA/HS received a donation of 7,260 gallons of hand sanitizer from Exxon Mobil, with another 5,940 expected soon.

The first shipment will be distributed to counties across the state, and the second will assist with the re-opening of state agencies. Thank you to Exxon Mobil and other organizations who have donated resources to help us respond to COVID-19.

| Fatality Statistics | | | | |
|----------------------------|---------------------|--|--|--|
| Average Age 73.3 years old | | | | |
| Age Range | 22 to 90+ years old | | | |
| Male | 807 | | | |
| Female | 720 | | | |

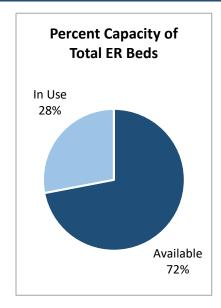
References

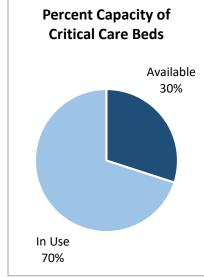
www.DoINeedaCOVID19Test.com
www.dph.georgia.gov
www.gema.ga.gov
www.cdc.gov
www.coronavirus.gov

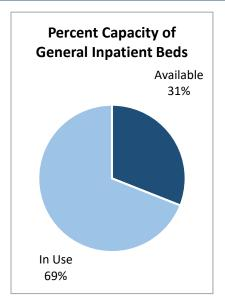
COVID-19 Hotline

^{**}Does not include persons under investigation for COVID-19

*** Pulled from DPH's 1:15 p.m. Status Report

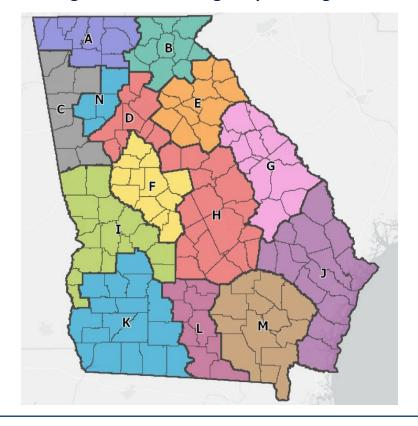






| Adult Ventilator Statistics | | | | | | |
|-----------------------------|--------------------|--|--|--|--|--|
| Capacity | 2,834 | | | | | |
| In Use | 873 (31%) | | | | | |
| Availability | 1,964 (69%) | | | | | |

| | ER Beds | | | Critic | Critical Care Beds | | General Inpatient Beds | | |
|----------|---------|-----|-------|--------|--------------------|-------|------------------------|--------|-------|
| | Сар | Use | Avail | Сар | Use | Avail | Сар | Use | Avail |
| Region A | 133 | 21 | 112 | 47 | 24 | 23 | 464 | 198 | 266 |
| Region B | 185 | 54 | 131 | 156 | 106 | 50 | 744 | 575 | 169 |
| Region C | 210 | 50 | 160 | 191 | 126 | 65 | 797 | 641 | 156 |
| Region D | 1,007 | 399 | 608 | 1,225 | 844 | 381 | 4,795 | 3,295 | 1,500 |
| Region E | 142 | 30 | 112 | 70 | 60 | 10 | 633 | 441 | 192 |
| Region F | 304 | 86 | 218 | 230 | 202 | 28 | 1,503 | 1,185 | 318 |
| Region G | 231 | 38 | 193 | 182 | 111 | 71 | 1,291 | 905 | 386 |
| Region H | 90 | 22 | 68 | 40 | 28 | 12 | 282 | 152 | 130 |
| Region I | 142 | 45 | 97 | 105 | 83 | 22 | 777 | 495 | 282 |
| Region J | 301 | 62 | 239 | 204 | 166 | 38 | 1,014 | 660 | 354 |
| Region K | 160 | 39 | 121 | 163 | 83 | 80 | 756 | 513 | 243 |
| Region L | 107 | 16 | 91 | 74 | 50 | 24 | 481 | 298 | 183 |
| Region M | 84 | 12 | 72 | 60 | 34 | 26 | 325 | 211 | 114 |
| Region N | 251 | 72 | 179 | 225 | 165 | 60 | 1,267 | 913 | 354 |
| TOTALS | 3,347 | 946 | 2,401 | 2,972 | 2,082 | 819 | 15,129 | 10,482 | 4,647 |





Published May 15, 2020 2:10 pm

Changes are in RED

Situation Report #060

Most Impacted Counties

| Counties | Cases | *Change | Fatalities |
|-----------|-------|---------|------------|
| Fulton | 3,641 | +20 | 159 |
| DeKalb | 2,717 | +73 | 75 |
| Gwinnett | 2,572 | +40 | 101 |
| Cobb | 2,371 | +37 | 131 |
| Hall | 2,134 | +15 | 40 |
| Dougherty | 1,645 | +1 | 132 |
| Clayton | 996 | +23 | 36 |
| Cherokee | 693 | +26 | 22 |
| Henry | 625 | +7 | 18 |
| Richmond | 481 | +5 | 17 |
| Douglas | 430 | +5 | 15 |
| Muscogee | 418 | +13 | 15 |
| Sumter | 412 | +1 | 38 |
| Habersham | 408 | +8 | 16 |
| Carroll | 403 | +4 | 20 |
| Forsyth | 396 | +1 | 11 |
| Mitchell | 387 | +3 | 32 |
| Bibb | 384 | +5 | 16 |
| Bartow | 383 | +4 | 35 |
| Chatham | 351 | +7 | 14 |
| Lee | 344 | +2 | 23 |
| Houston | 311 | +18 | 16 |
| Baldwin | 282 | +4 | 12 |
| Coweta | 281 | +1 | 4 |
| Unknown | 1,806 | | 0 |

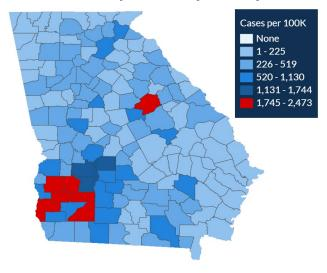
Based on patient county of residence when known *Change in cases within the past 24 hours

Number in red indicates increase in cases

Cumulative Cases

| | Positives | Fatalities |
|---------|-----------|------------|
| Georgia | 36,681 | 1,557 |
| U.S. | 1,427,867 | 86,228 |
| World | 4,500,476 | 304,835 |

COVID-19 Confirmed Case Rate per 100,000 persons by County



^{*}Current Confirmed COVID-19 Hospitalizations: 1,029

Hot Topic

DPH Implements Contact Tracing to Stop the Spread of COVID-19

Contact tracing is a tool used by Public Health to quickly identify people who have been exposed to an infectious disease (COVID-19, measles, Ebola, TB, STDs) and alert their contacts of their exposure.

The goal of contact tracing is to help prevent the further spread of infection, to identify hotspots of infection, and to protect friends, families and communities from potential infection.

For more information about contact tracing, contact: **dph.georgia.gov** or call **1-866-782-4584**.

| Fatality Statistics | | | | | | |
|----------------------------|---------------------|--|--|--|--|--|
| Average Age 73.3 years old | | | | | | |
| Age Range | 22 to 90+ years old | | | | | |
| Male | 826 | | | | | |
| Female | 731 | | | | | |

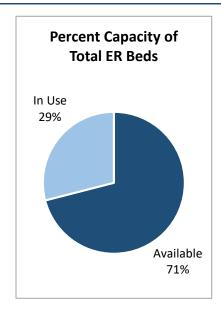
References

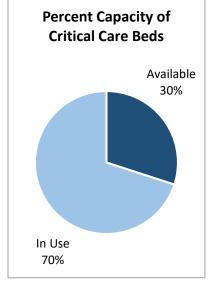
www.DolNeedaCOVID19Test.com
www.dph.georgia.gov
www.gema.ga.gov
www.cdc.gov
www.coronavirus.gov


COVID-19 Hotline

^{**}Does not include persons under investigation for COVID-19

*** Pulled from DPH's 1:15 p.m. Status Report








| Adult Ventilator Statistics | | | | | | |
|-----------------------------|--------------------|--|--|--|--|--|
| Capacity | 2,836 | | | | | |
| In Use | 872 (31%) | | | | | |
| Availability | 1,970 (69%) | | | | | |

| | ER Beds | | | Critical Care Beds | | Beds | General Inpatient Beds | | |
|----------|---------|-----|-------|--------------------|-------|-------|------------------------|--------|-------|
| | Сар | Use | Avail | Сар | Use | Avail | Сар | Use | Avail |
| Region A | 133 | 27 | 106 | 47 | 25 | 22 | 464 | 193 | 271 |
| Region B | 185 | 47 | 138 | 156 | 99 | 57 | 744 | 546 | 198 |
| Region C | 210 | 53 | 157 | 191 | 118 | 73 | 797 | 616 | 181 |
| Region D | 1,007 | 400 | 607 | 1,225 | 845 | 380 | 4,795 | 3,331 | 1,464 |
| Region E | 142 | 27 | 115 | 70 | 54 | 16 | 633 | 434 | 199 |
| Region F | 304 | 85 | 219 | 230 | 196 | 34 | 1,501 | 1,193 | 308 |
| Region G | 231 | 56 | 175 | 182 | 119 | 63 | 1,291 | 886 | 405 |
| Region H | 90 | 21 | 69 | 38 | 32 | 6 | 267 | 147 | 120 |
| Region I | 142 | 36 | 106 | 105 | 86 | 19 | 777 | 472 | 305 |
| Region J | 301 | 64 | 237 | 204 | 181 | 23 | 1,014 | 716 | 298 |
| Region K | 161 | 25 | 136 | 152 | 77 | 75 | 770 | 519 | 251 |
| Region L | 107 | 17 | 90 | 76 | 54 | 22 | 481 | 277 | 204 |
| Region M | 84 | 27 | 57 | 60 | 34 | 26 | 325 | 208 | 117 |
| Region N | 251 | 81 | 170 | 227 | 162 | 65 | 1,287 | 954 | 333 |
| TOTALS | 3,348 | 966 | 2,382 | 2,963 | 2,082 | 881 | 15,146 | 10,492 | 4,654 |





Published May 16, 2020 2:10 pm

Changes are in RED

Situation Report #061

Most Impacted Counties

| • | | |
|-------|--|--|
| Cases | *Change | Fatalities |
| 3,723 | +82 | 164 |
| 2,775 | +58 | 80 |
| 2,592 | +20 | 101 |
| 2,397 | +26 | 132 |
| 2,147 | +13 | 40 |
| 1,662 | +17 | 134 |
| 1,002 | +6 | 38 |
| 699 | +6 | 24 |
| 629 | +4 | 18 |
| 490 | +9 | 17 |
| 436 | +6 | 15 |
| 424 | +6 | 15 |
| 415 | +7 | 16 |
| 415 | +3 | 38 |
| 409 | +6 | 20 |
| 398 | +2 | 11 |
| 392 | +8 | 15 |
| 388 | +1 | 32 |
| 384 | +1 | 35 |
| 356 | +5 | 14 |
| 344 | 0 | 23 |
| 314 | +3 | 16 |
| 285 | +3 | 12 |
| 284 | +3 | 4 |
| 1,826 | | 0 |
| | 3,723 2,775 2,592 2,397 2,147 1,662 1,002 699 629 490 436 424 415 415 409 398 392 388 392 388 344 356 344 314 285 284 | 3,723 +82 2,775 +58 2,592 +20 2,397 +26 2,147 +13 1,662 +17 1,002 +6 699 +6 629 +4 490 +9 436 +6 424 +6 415 +7 415 +3 409 +6 398 +2 392 +8 388 +1 384 +1 356 +5 344 0 314 +3 285 +3 284 +3 |

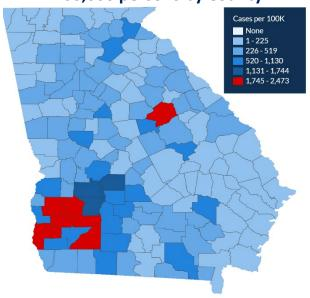
Based on patient county of residence when known *Change in cases within the past 24 hours

Number in red indicates increase in cases

Cumulative Cases

| | Positives | Fatalities |
|---------|-----------|------------|
| Georgia | 37,147 | 1,592 |
| U.S. | 1,450,269 | 87,841 |
| World | 4,586,915 | 309,685 |

COVID-19 Confirmed Case Rate per 100,000 persons by County



^{*}Current Confirmed COVID-19 Hospitalizations: 1,005

Hot Topic

Over 300,000 COVID-19 Tests Reported to Georgia Department of Public Health

Governor Brian P. Kemp announced that 301,874 COVID-19 tests have been completed and reported to the Georgia Department of Public Health (DPH), as of 5/15/2020. As the state continues to ramp up testing, the number of positive cases will continue to rise; however, with more than 300,000 tests reported to the state, the percent of positive cases in Georgia continues to decrease.

Georgia has tested 2.85 percent of its total population. The state will continue to increase testing to remain on track in the months ahead.

| Fatality Statistics | | | | | | |
|---------------------|---------------------|--|--|--|--|--|
| Average Age | 73.3 years old | | | | | |
| Age Range | 22 to 90+ years old | | | | | |
| Male | 841 | | | | | |
| Female | 751 | | | | | |

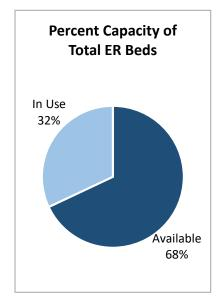
References

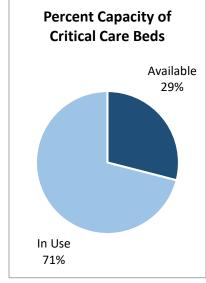
www.DoINeedaCOVID19Test.com www.dph.georgia.gov www.gema.ga.gov www.cdc.gov www.coronavirus.gov

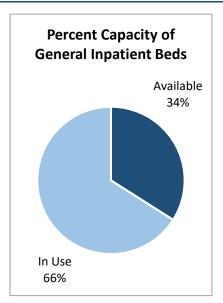
COVID-19 Hotline

^{***}Does not include persons under investigation for COVID-19

*** Pulled from DPH's 1:00 p.m. Status Report

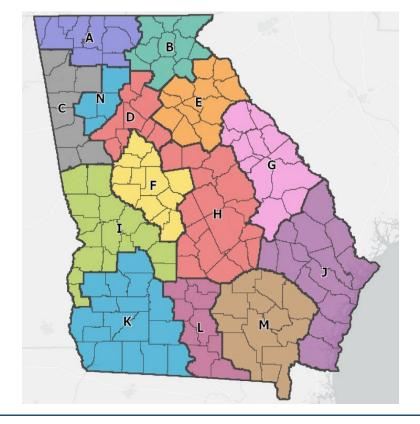






| Adult Ventilator Statistics | | | | | | |
|-----------------------------|--------------------|--|--|--|--|--|
| Capacity | 2,840 | | | | | |
| In Use | 852 (30%) | | | | | |
| Availability | 1,988 (70%) | | | | | |

| | ER Beds | | | Critic | Critical Care Beds | | General Inpatient Beds | | |
|----------|---------|-------|-------|--------|--------------------|-------|------------------------|--------|-------|
| | Сар | Use | Avail | Сар | Use | Avail | Сар | Use | Avail |
| Region A | 133 | 40 | 93 | 47 | 27 | 20 | 464 | 186 | 278 |
| Region B | 185 | 69 | 116 | 156 | 100 | 56 | 740 | 477 | 263 |
| Region C | 210 | 60 | 150 | 191 | 114 | 77 | 798 | 573 | 225 |
| Region D | 1,007 | 422 | 585 | 1,227 | 873 | 354 | 4,789 | 3,241 | 1,548 |
| Region E | 142 | 35 | 107 | 70 | 51 | 19 | 633 | 434 | 199 |
| Region F | 304 | 83 | 221 | 230 | 187 | 43 | 1,503 | 1,085 | 418 |
| Region G | 231 | 61 | 170 | 182 | 132 | 50 | 1,291 | 863 | 428 |
| Region H | 90 | 18 | 72 | 38 | 35 | 3 | 278 | 157 | 121 |
| Region I | 142 | 33 | 109 | 105 | 83 | 22 | 777 | 426 | 351 |
| Region J | 301 | 74 | 227 | 204 | 166 | 38 | 1,014 | 664 | 350 |
| Region K | 161 | 40 | 121 | 152 | 78 | 74 | 736 | 493 | 243 |
| Region L | 107 | 16 | 91 | 76 | 50 | 26 | 481 | 271 | 210 |
| Region M | 84 | 13 | 71 | 60 | 33 | 27 | 325 | 201 | 124 |
| Region N | 251 | 93 | 158 | 222 | 174 | 48 | 1,266 | 929 | 337 |
| TOTALS | 3,348 | 1,057 | 2,291 | 2,960 | 2,103 | 857 | 15,095 | 10,000 | 5,095 |





Published May 17, 2020 1:35 pm

Changes are in RED

Situation Report #062

Most Impacted Counties

| | • | | |
|-----------|-------|---------|------------|
| Counties | Cases | *Change | Fatalities |
| Fulton | 3761 | +38 | 165 |
| DeKalb | 2799 | +24 | 82 |
| Gwinnett | 2594 | +2 | 102 |
| Cobb | 2406 | +9 | 132 |
| Hall | 2152 | +5 | 40 |
| Dougherty | 1661 | -1 | 134 |
| Clayton | 1008 | +6 | 38 |
| Cherokee | 710 | +11 | 24 |
| Henry | 630 | +1 | 18 |
| Richmond | 490 | 0 | 17 |
| Douglas | 437 | +1 | 15 |
| Muscogee | 424 | 0 | 15 |
| Habersham | 415 | 0 | 16 |
| Sumter | 415 | 0 | 39 |
| Carroll | 408 | -1 | 20 |
| Forsyth | 398 | 0 | 11 |
| Bibb | 396 | +4 | 15 |
| Mitchell | 388 | 0 | 32 |
| Bartow | 385 | +1 | 35 |
| Chatham | 355 | -1 | 14 |
| Lee | 342 | -2 | 23 |
| Houston | 314 | 0 | 16 |
| Baldwin | 285 | 0 | 14 |
| Coweta | 284 | 0 | 4 |
| Unknown | 2,130 | | 0 |

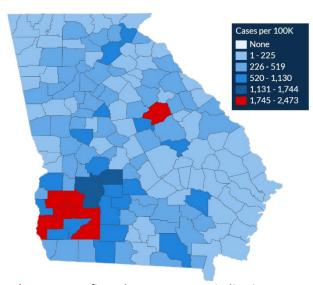
Based on patient county of residence when known *Change in cases within the past 24 hours

Number in red indicates increase in cases

Cumulative Cases

| | Positives | Fatalities |
|---------|-----------|------------|
| Georgia | 37,642 | 1,606 |
| U.S. | 1,474,127 | 88,898 |
| World | 4,673,809 | 312,646 |

COVID-19 Confirmed Case Rate per 100,000 persons by County



^{*}Current Confirmed COVID-19 Hospitalizations: 1,010

Hot Topic

Over 300,000 COVID-19 Tests Reported to Georgia Department of Public Health

Governor Brian P. Kemp announced that 301,874 COVID-19 tests have been completed and reported to the Georgia Department of Public Health (DPH), as of 5/15/2020. As the state continues to ramp up testing, the number of positive cases will continue to rise; however, with more than 300,000 tests reported to the state, the percent of positive cases in Georgia continues to decrease.

Georgia has tested 2.85 percent of its total population. The state will continue to increase testing to remain on track in the months ahead.

| Fatality Statistics | | | | | | |
|---------------------|---------------------|--|--|--|--|--|
| Average Age | 73.2 years old | | | | | |
| Age Range | 22 to 90+ years old | | | | | |
| Male | 849 | | | | | |
| Female | 757 | | | | | |

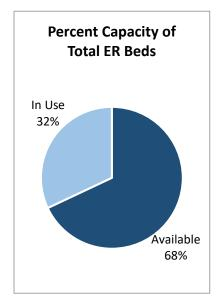
References

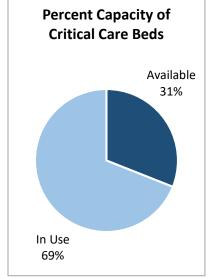
www.DolNeedaCOVID19Test.com
www.dph.georgia.gov
www.gema.ga.gov
www.cdc.gov
www.coronavirus.gov

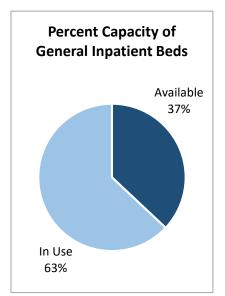
COVID-19 Hotline

^{***}Does not include persons under investigation for COVID-19

*** Pulled from DPH's 1:00 p.m. Status Report







| Adult Ventilator Statistics | | | | | | |
|-----------------------------|--------------------|--|--|--|--|--|
| Capacity | 2,840 | | | | | |
| In Use | 864 (30%) | | | | | |
| Availability | 1,976 (70%) | | | | | |

| | ا | ER Beds | | Critic | al Care E | Beds | Genera | l Inpatien | t Beds |
|----------|-------|---------|-------|--------|-----------|-------|--------|------------|--------|
| | Сар | Use | Avail | Сар | Use | Avail | Сар | Use | Avail |
| Region A | 133 | 18 | 115 | 47 | 25 | 22 | 464 | 173 | 291 |
| Region B | 185 | 79 | 106 | 156 | 88 | 68 | 740 | 425 | 315 |
| Region C | 210 | 64 | 146 | 174 | 102 | 72 | 815 | 571 | 244 |
| Region D | 1,007 | 445 | 562 | 1,223 | 851 | 372 | 4,808 | 3,074 | 1,734 |
| Region E | 142 | 38 | 104 | 70 | 55 | 15 | 633 | 433 | 200 |
| Region F | 304 | 88 | 216 | 230 | 186 | 44 | 1,503 | 1,047 | 456 |
| Region G | 231 | 64 | 167 | 182 | 120 | 62 | 1,291 | 842 | 449 |
| Region H | 90 | 28 | 62 | 40 | 22 | 18 | 275 | 164 | 111 |
| Region I | 142 | 35 | 107 | 105 | 84 | 21 | 777 | 420 | 357 |
| Region J | 301 | 60 | 241 | 204 | 164 | 40 | 1,014 | 653 | 361 |
| Region K | 161 | 20 | 141 | 152 | 75 | 77 | 770 | 499 | 271 |
| Region L | 107 | 21 | 86 | 76 | 45 | 31 | 481 | 254 | 227 |
| Region M | 84 | 21 | 63 | 60 | 29 | 31 | 325 | 194 | 131 |
| Region N | 251 | 99 | 152 | 222 | 177 | 45 | 1,297 | 869 | 428 |
| TOTALS | 3,348 | 1,080 | 2,268 | 2,941 | 2,023 | 918 | 15,193 | 9,618 | 5,575 |





Published May 18, 2020 8:27 pm

Changes are in RED

Situation Report #063

Most Impacted Counties

| | • | | |
|-----------|-------|---------|------------|
| Counties | Cases | *Change | Fatalities |
| Fulton | 3751 | -10 | 171 |
| DeKalb | 2856 | +57 | 85 |
| Gwinnett | 2680 | +86 | 104 |
| Cobb | 2429 | +23 | 133 |
| Hall | 2164 | +7 | 42 |
| Dougherty | 1664 | +3 | 135 |
| Clayton | 1009 | +1 | 38 |
| Cherokee | 723 | +12 | 26 |
| Henry | 627 | -3 | 18 |
| Richmond | 491 | +1 | 17 |
| Habersham | 455 | +40 | 18 |
| Muscogee | 440 | +16 | 16 |
| Douglas | 434 | +3 | 16 |
| Sumter | 419 | +4 | 39 |
| Carroll | 408 | 0 | 22 |
| Forsyth | 405 | +7 | 11 |
| Bibb | 397 | +1 | 17 |
| Bartow | 396 | +11 | 32 |
| Mitchell | 389 | +1 | 35 |
| Chatham | 363 | +8 | 14 |
| Lee | 341 | -1 | 23 |
| Houston | 318 | +4 | 16 |
| Baldwin | 290 | +5 | 14 |
| Thomas | 288 | +5 | 30 |
| Unknown | 2,216 | | 0 |

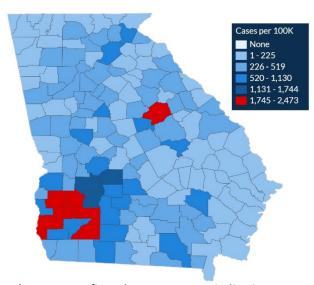
Based on patient county of residence when known *Change in cases within the past 24 hours

Number in red indicates increase in cases

Cumulative Cases

| | Positives | Fatalities |
|---------|-----------|------------|
| Georgia | 38,283 | 1649 |
| U.S. | 1,506.840 | 90,309 |
| World | 4,795,941 | 318,213 |

COVID-19 Confirmed Case Rate per 100,000 persons by County



^{*}Current Confirmed COVID-19 Hospitalizations: 1,025

Hot Topic

All Georgians Eligible for Free COVID-19 Testing

All Georgians are eligible for free COVID-19 testing, regardless of whether or not symptoms are present.

Individuals seeking to be tested must make an appointment by contacting their local Health Department or healthcare provider. A list of Direct Patient Lines for local Health Departments can be found on the Georgia Department of Public Health homepage, and a list of testing site locations can be found at the link below.

https://dph.georgia.gov/locations/covid-19-testingsite

| Fatality Statistics | | | | | | |
|---------------------|---------------------|--|--|--|--|--|
| Average Age | 73.3 years old | | | | | |
| Age Range | 22 to 90+ years old | | | | | |
| Male | 871 | | | | | |
| Female | 778 | | | | | |

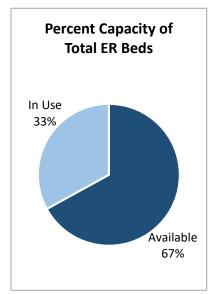
References

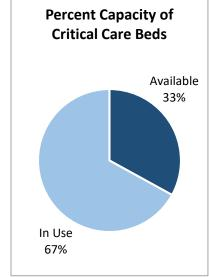
www.DoINeedaCOVID19Test.com
www.dph.georgia.gov
www.gema.ga.gov
www.cdc.gov
www.coronavirus.gov

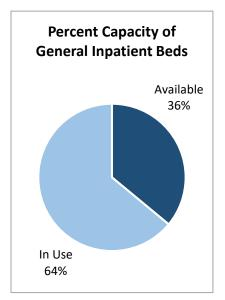
COVID-19 Hotline

^{**}Does not include persons under investigation for COVID-19

*** Pulled from DPH's 7:00 p.m. Status Report







| Adult Ventilator Statistics | | | | | |
|-----------------------------|--------------------|--|--|--|--|
| Capacity | 2,826 | | | | |
| In Use | 848 (30%) | | | | |
| Availability | 1,978 (70%) | | | | |

| | ا | ER Beds | | Critic | al Care E | Beds | Genera | l Inpatien | t Beds |
|----------|-------|---------|-------|--------|-----------|-------|--------|------------|--------|
| | Сар | Use | Avail | Сар | Use | Avail | Сар | Use | Avail |
| Region A | 133 | 38 | 95 | 47 | 26 | 21 | 464 | 172 | 292 |
| Region B | 185 | 30 | 155 | 156 | 95 | 61 | 742 | 491 | 251 |
| Region C | 210 | 68 | 142 | 174 | 96 | 78 | 815 | 591 | 224 |
| Region D | 1,007 | 458 | 549 | 1,223 | 813 | 410 | 4,816 | 3,078 | 1,738 |
| Region E | 142 | 32 | 110 | 70 | 49 | 21 | 633 | 418 | 215 |
| Region F | 304 | 80 | 224 | 230 | 184 | 46 | 1,503 | 1,048 | 455 |
| Region G | 231 | 64 | 167 | 182 | 121 | 61 | 1,291 | 825 | 466 |
| Region H | 90 | 23 | 67 | 40 | 18 | 22 | 272 | 156 | 116 |
| Region I | 142 | 47 | 95 | 105 | 90 | 15 | 777 | 449 | 328 |
| Region J | 301 | 81 | 220 | 204 | 155 | 49 | 1,014 | 681 | 333 |
| Region K | 161 | 36 | 125 | 152 | 78 | 74 | 770 | 512 | 258 |
| Region L | 107 | 30 | 77 | 76 | 45 | 31 | 481 | 241 | 240 |
| Region M | 84 | 26 | 58 | 60 | 33 | 27 | 325 | 195 | 130 |
| Region N | 251 | 105 | 146 | 222 | 177 | 45 | 1,297 | 892 | 405 |
| TOTALS | 3,348 | 1,118 | 2,230 | 2,941 | 1,980 | 961 | 15,200 | 9,749 | 5,451 |





Published May 19, 2020 2:15 pm

Changes are in RED

Situation Report #064

Most Impacted Counties

| Counties | Cases | *Change | Fatalities |
|-----------|-------|---------|------------|
| Fulton | 3,763 | +12 | 172 |
| DeKalb | 2,880 | +24 | 87 |
| Gwinnett | 2,758 | +78 | 113 |
| Cobb | 2,467 | +38 | 132 |
| Hall | 2,187 | +23 | 42 |
| Dougherty | 1,667 | +3 | 139 |
| Clayton | 1,010 | +1 | 38 |
| Cherokee | 739 | +16 | 26 |
| Henry | 629 | +2 | 19 |
| Richmond | 494 | +3 | 17 |
| Habersham | 457 | +2 | 14 |
| Muscogee | 444 | +4 | 16 |
| Douglas | 439 | 0 | 18 |
| Sumter | 420 | +1 | 39 |
| Carroll | 417 | +9 | 22 |
| Bibb | 408 | +11 | 17 |
| Bartow | 405 | +9 | 35 |
| Forsyth | 405 | 0 | 11 |
| Mitchell | 391 | +2 | 32 |
| Chatham | 370 | +7 | 14 |
| Lee | 343 | +2 | 23 |
| Houston | 323 | +5 | 16 |
| Baldwin | 291 | +1 | 14 |
| Thomas | 288 | 0 | 30 |
| Unknown | 2,250 | | 0 |

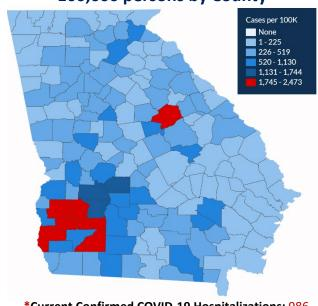
Based on patient county of residence when known

Number in red indicates increase in cases

Cumulative Cases

| | Positives | Fatalities |
|---------|-----------|------------|
| Georgia | 38,721 | 1,664 |
| U.S. | 1,518,842 | 90,994 |
| World | 4,629,503 | 297,380 |

COVID-19 Confirmed Case Rate per 100,000 persons by County



*Current Confirmed COVID-19 Hospitalizations: 986

Hot Topic

Georgia Sees Improvement in COVID-19 Testing

Governor Brian Kemp announced that Georgia ranks twenty-first out of fifty-four states and territories on the current percentage of total population tested, up from forty-sixth one month ago. Among states with more than five million residents, Georgia ranks eighth out of twenty-three states.

For more information on testing sites and scheduling an appointment, visit the Georgia Department of Public Health's website at:

https://dph.georgia.gov/locations/covid-19-testing-site.

| Fatality Statistics | | | |
|----------------------------|---------------------|--|--|
| Average Age 73.3 years old | | | |
| Age Range | 22 to 90+ years old | | |
| Male | 878 | | |
| Female | 786 | | |

References

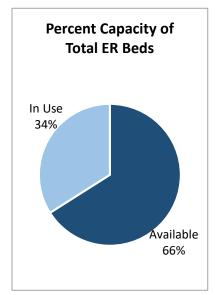
www.DoINeedaCOVID19Test.com
www.dph.georgia.gov
www.gema.ga.gov
www.cdc.gov
www.coronavirus.gov

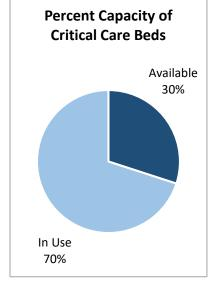
COVID-19 Hotline

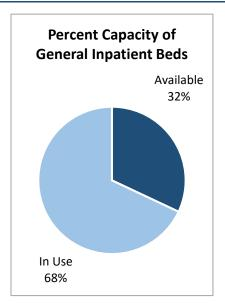
^{*}Change in cases from last report

^{***}Does not include persons under investigation for COVID-19

*** Pulled from DPH's 1:00 p.m. Status Report








| Adult Ventilator Statistics | | | |
|-----------------------------|--------------------|--|--|
| Capacity | 2,829 | | |
| In Use | 862 (30%) | | |
| Availability | 1,967 (70%) | | |

| | ER Beds | | ER Beds Critical Care Beds | | Beds | General Inpatient Beds | | | |
|----------|---------|-------|----------------------------|-------|-------|------------------------|--------|--------|-------|
| | Сар | Use | Avail | Сар | Use | Avail | Сар | Use | Avail |
| Region A | 133 | 36 | 97 | 47 | 27 | 20 | 464 | 178 | 286 |
| Region B | 185 | 35 | 150 | 156 | 91 | 65 | 784 | 517 | 267 |
| Region C | 210 | 70 | 140 | 174 | 88 | 86 | 815 | 654 | 161 |
| Region D | 1,007 | 459 | 548 | 1,222 | 845 | 377 | 4,816 | 3,285 | 1,531 |
| Region E | 142 | 42 | 100 | 70 | 59 | 11 | 633 | 452 | 181 |
| Region F | 304 | 84 | 220 | 230 | 200 | 30 | 1,503 | 1,054 | 449 |
| Region G | 231 | 89 | 142 | 182 | 123 | 59 | 1,291 | 889 | 402 |
| Region H | 90 | 16 | 74 | 40 | 35 | 5 | 282 | 178 | 104 |
| Region I | 142 | 48 | 94 | 105 | 88 | 17 | 777 | 475 | 302 |
| Region J | 301 | 104 | 197 | 204 | 164 | 40 | 1,014 | 774 | 240 |
| Region K | 161 | 34 | 127 | 152 | 90 | 62 | 770 | 482 | 288 |
| Region L | 107 | 22 | 85 | 76 | 50 | 26 | 481 | 288 | 193 |
| Region M | 84 | 25 | 59 | 60 | 28 | 32 | 325 | 211 | 114 |
| Region N | 251 | 88 | 163 | 224 | 175 | 49 | 1,249 | 949 | 300 |
| TOTALS | 3,348 | 1,152 | 2,196 | 2,942 | 2,063 | 879 | 15,204 | 10,386 | 4,818 |





Published May 20, 2020 2:00 pm

Changes are in RED

Situation Report #065

Most Impacted Counties

| Counties | Cases | *Change | Fatalities |
|-----------|-------|---------|------------|
| Fulton | 3,801 | +38 | 174 |
| DeKalb | 2,940 | +60 | 87 |
| Gwinnett | 2,787 | +29 | 115 |
| Cobb | 2,565 | +98 | 135 |
| Hall | 2,216 | +29 | 40 |
| Dougherty | 1,670 | +3 | 139 |
| Clayton | 1,032 | +22 | 38 |
| Cherokee | 753 | +14 | 26 |
| Henry | 613 | (16) | 19 |
| Richmond | 497 | +3 | 17 |
| Habersham | 464 | +7 | 14 |
| Muscogee | 455 | +11 | 16 |
| Douglas | 447 | +8 | 19 |
| Forsyth | 430 | +25 | 11 |
| Sumter | 421 | +1 | 39 |
| Carroll | 420 | +3 | 21 |
| Bartow | 417 | +12 | 35 |
| Bibb | 404 | (4) | 18 |
| Mitchell | 393 | +2 | 32 |
| Chatham | 386 | +16 | 16 |
| Lee | 344 | +1 | 23 |
| Houston | 324 | +1 | 16 |
| Baldwin | 297 | +6 | 14 |
| Thomas | 292 | +4 | 30 |
| Unknown | 2,550 | | 0 |

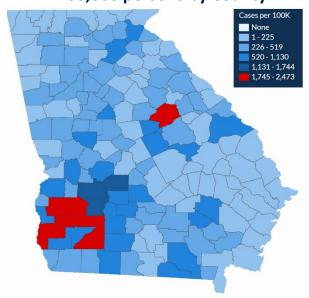
Based on patient county of residence when known

Number in red indicates increase in cases

Cumulative Cases

| | Positives | Fatalities |
|---------|-----------|------------|
| Georgia | 39,647 | 1,687 |
| U.S. | 1,532,974 | 92,149 |
| World | 4,947,929 | 324,776 |

COVID-19 Confirmed Case Rate per 100,000 persons by County



*Current Confirmed COVID-19 Hospitalizations: 959

Hot Topic

Live COVID-19 Update on 5/21 at 4:30 p.m.

Governor Brian P. Kemp, Georgia Department of Public Health Commissioner Dr. Kathleen Toomey, GEMA/HS Director Homer Bryson, Adj. Gen. of the Georgia National Guard Tom Carden, Georgia Department of Public Safety Commissioner Col. Gary Vowell, Georgia Department of Natural Resources Commissioner Mark Williams, and Georgia Department of Agriculture Commissioner Gary Black will give a briefing on COVID-19 on Thursday, May 21, at 4:30 p.m. Watch online on Governor Kemp's Facebook page or at the link below.

https://www.gpb.org/coronavirus

| Fatality Statistics | | | |
|---------------------|---------------------|--|--|
| Average Age | 73.3 years old | | |
| Age Range | 22 to 90+ years old | | |
| Male | 891 | | |
| Female | 796 | | |

References

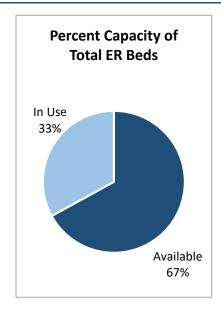
www.DoINeedaCOVID19Test.com www.dph.georgia.gov www.gema.ga.gov www.cdc.gov www.coronavirus.gov

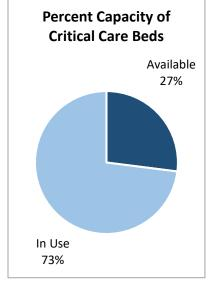
COVID-19 Hotline

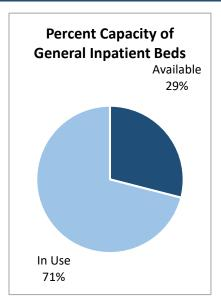
^{*}Change in cases from last report

^{***}Does not include persons under investigation for COVID-19

*** Pulled from DPH's 1:00 p.m. Status Report








| Adult Ventilator Statistics | | | |
|-----------------------------|--------------------|--|--|
| Capacity | 2,828 | | |
| In Use | 874 (31%) | | |
| Availability | 1,959 (69%) | | |

| | ER Beds | | Critic | al Care E | Beds | Genera | ıl Inpatien | t Beds | |
|----------|---------|-------|--------|-----------|-------|--------|-------------|--------|-------|
| | Сар | Use | Avail | Сар | Use | Avail | Сар | Use | Avail |
| Region A | 133 | 29 | 104 | 47 | 21 | 26 | 464 | 190 | 274 |
| Region B | 185 | 28 | 157 | 156 | 98 | 58 | 784 | 496 | 288 |
| Region C | 210 | 61 | 149 | 174 | 91 | 83 | 815 | 671 | 144 |
| Region D | 1,007 | 453 | 554 | 1,221 | 862 | 359 | 4,816 | 3,433 | 1,383 |
| Region E | 142 | 31 | 111 | 70 | 58 | 12 | 633 | 482 | 151 |
| Region F | 304 | 105 | 199 | 230 | 205 | 25 | 1,501 | 1,093 | 408 |
| Region G | 231 | 85 | 146 | 182 | 135 | 47 | 1,291 | 928 | 363 |
| Region H | 90 | 14 | 76 | 40 | 34 | 6 | 282 | 155 | 127 |
| Region I | 142 | 57 | 85 | 105 | 83 | 22 | 777 | 485 | 292 |
| Region J | 301 | 103 | 198 | 204 | 174 | 30 | 1,014 | 769 | 245 |
| Region K | 161 | 41 | 120 | 150 | 96 | 54 | 774 | 555 | 219 |
| Region L | 107 | 18 | 89 | 76 | 58 | 18 | 497 | 311 | 186 |
| Region M | 84 | 17 | 67 | 60 | 35 | 25 | 325 | 182 | 143 |
| Region N | 251 | 74 | 177 | 214 | 186 | 28 | 1,238 | 976 | 262 |
| TOTALS | 3,348 | 1,116 | 2,232 | 2,929 | 2,136 | 793 | 15,211 | 10,726 | 4,485 |





Published May 21, 2020 2:00 pm

Changes are in RED

Situation Report #066

Most Impacted Counties

| Counties | Cases | *Change | Fatalities |
|-----------|-------|---------|------------|
| Fulton | 3,810 | +9 | 182 |
| DeKalb | 3,008 | +68 | 92 |
| Gwinnett | 2,869 | +82 | 121 |
| Cobb | 2,601 | +36 | 135 |
| Hall | 2,232 | +16 | 40 |
| Dougherty | 1,719 | +49 | 141 |
| Clayton | 1,038 | +6 | 42 |
| Cherokee | 767 | +14 | 28 |
| Henry | 621 | +8 | 20 |
| Richmond | 503 | +6 | 17 |
| Habersham | 472 | +8 | 16 |
| Muscogee | 465 | +10 | 17 |
| Douglas | 455 | +8 | 20 |
| Forsyth | 440 | +10 | 12 |
| Carroll | 432 | +12 | 24 |
| Sumter | 427 | +6 | 40 |
| Bartow | 419 | +2 | 36 |
| Bibb | 413 | +9 | 19 |
| Chatham | 401 | +15 | 18 |
| Mitchell | 400 | +7 | 32 |
| Lee | 344 | 0 | 23 |
| Houston | 327 | +3 | 16 |
| Thomas | 302 | +10 | 30 |
| Baldwin | 298 | +1 | 14 |
| Unknown | 2,598 | | 0 |

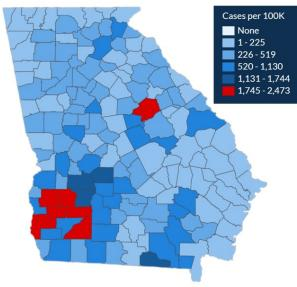
Based on patient county of residence when known *Change in cases from last report

Number in red indicates increase in cases

Cumulative Cases

| | Positives | Fatalities |
|---------|-----------|------------|
| Georgia | 40,405 | 1,754 |
| U.S. | 1,562,714 | 93,863 |
| World | 5,047,377 | 329,816 |

COVID-19 Confirmed Case Rate per 100,000 persons by County



*Current Confirmed COVID-19 Hospitalizations: 919

Hot Topic

CVS Health Opens 23 New Drive-Thru
Test Sites in Georgia as Part of Nationwide
COVID-19 Response

Governor Kemp joined CVS Health to announce the launch of new COVID-19 testing sites in Georgia. On Friday, May 22 CVS Health will open 23 new COVID-19 test sites at select CVS Pharmacy drive-thru locations across the state. The opening of additional test sites across the state and country will be announced by the end of the month. Testing will **not** take place inside any retail locations. Appointments for testing can be made by contacting your local Health Department. Read the full press release here:

https://bit.ly/2ZpynXC

| Fatality Statistics | | | |
|----------------------------|---------------------|--|--|
| Average Age 73.3 years old | | | |
| Age Range | 22 to 90+ years old | | |
| Male | 919 | | |
| Female | 835 | | |

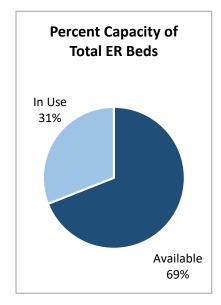
References

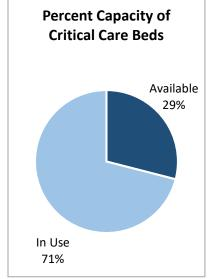
www.DoINeedaCOVID19Test.com www.dph.georgia.gov www.gema.ga.gov www.cdc.gov www.coronavirus.gov

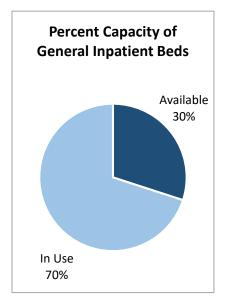
COVID-19 Hotline

^{**}Does not include persons under investigation for COVID-19

*** Pulled from DPH's 1:00 p.m. Status Report








| Adult Ventilator Statistics | | | |
|-----------------------------|--------------------|--|--|
| Capacity | 2,822 | | |
| In Use | 835 (30%) | | |
| Availability | 1,981 (70%) | | |

| | | ER Beds Critical Care Beds General Inpatient Be | | | Critical Care Beds | | | t Beds | |
|----------|-------|---|-------|-------|--------------------|-------|--------|--------|-------|
| | Сар | Use | Avail | Сар | Use | Avail | Сар | Use | Avail |
| Region A | 133 | 25 | 108 | 47 | 27 | 20 | 464 | 190 | 274 |
| Region B | 185 | 15 | 170 | 156 | 106 | 50 | 747 | 446 | 301 |
| Region C | 210 | 57 | 153 | 174 | 94 | 80 | 815 | 646 | 169 |
| Region D | 1,007 | 430 | 577 | 1,211 | 871 | 340 | 4,826 | 3,393 | 1,433 |
| Region E | 142 | 31 | 111 | 70 | 54 | 16 | 633 | 484 | 149 |
| Region F | 304 | 107 | 197 | 230 | 185 | 45 | 1,501 | 1,070 | 431 |
| Region G | 231 | 62 | 169 | 182 | 123 | 59 | 1,291 | 956 | 335 |
| Region H | 90 | 15 | 75 | 40 | 31 | 9 | 275 | 134 | 141 |
| Region I | 142 | 57 | 85 | 105 | 90 | 15 | 777 | 485 | 292 |
| Region J | 301 | 86 | 215 | 204 | 152 | 52 | 1,014 | 763 | 251 |
| Region K | 161 | 28 | 133 | 150 | 89 | 61 | 774 | 543 | 231 |
| Region L | 107 | 21 | 86 | 76 | 53 | 23 | 497 | 293 | 204 |
| Region M | 84 | 20 | 64 | 60 | 32 | 28 | 325 | 208 | 117 |
| Region N | 251 | 77 | 174 | 214 | 173 | 41 | 1,238 | 958 | 280 |
| TOTALS | 3,348 | 1,031 | 2,317 | 2,919 | 2,080 | 839 | 15,177 | 10,569 | 4,608 |





Published May 22, 2020 2:40 pm

Changes are in RED

Situation Report #067

Most Impacted Counties

| | • | | |
|-----------|-------|---------|------------|
| Counties | Cases | *Change | Fatalities |
| Fulton | 3,899 | +89 | 194 |
| DeKalb | 3,064 | +56 | 98 |
| Gwinnett | 2,920 | +51 | 120 |
| Cobb | 2,626 | +25 | 139 |
| Hall | 2,265 | +33 | 41 |
| Dougherty | 1,717 | (2) | 138 |
| Clayton | 1,052 | +14 | 42 |
| Cherokee | 775 | +8 | 29 |
| Henry | 625 | +4 | 20 |
| Richmond | 524 | +21 | 17 |
| Muscogee | 499 | +34 | 17 |
| Habersham | 479 | +7 | 18 |
| Douglas | 466 | +11 | 22 |
| Forsyth | 443 | +3 | 12 |
| Carroll | 439 | +7 | 24 |
| Sumter | 434 | +7 | 40 |
| Bartow | 425 | +6 | 36 |
| Bibb | 420 | +7 | 20 |
| Chatham | 409 | +8 | 19 |
| Mitchell | 397 | (3) | 32 |
| Lee | 339 | (5) | 22 |
| Houston | 337 | +10 | 16 |
| Baldwin | 312 | +14 | 19 |
| Thomas | 307 | +5 | 30 |
| Unknown | 2,649 | | 2 |

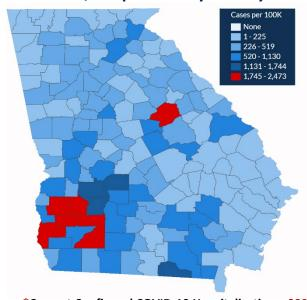
Based on patient county of residence when known *Change in cases from last report

Number in red indicates increase in cases

Cumulative Cases

| | Positives | Fatalities |
|---------|-----------|------------|
| Georgia | 41,218 | 1,785 |
| U.S. | 1,588,322 | 95,276 |
| World | 5,159,674 | 335,418 |

COVID-19 Confirmed Case Rate per 100,000 persons by County



*Current Confirmed COVID-19 Hospitalizations: 889

Hot Topic

Georgia Announces Record Low
COVID-19 Hospitalizations, Ramps Up
Nursing Home Testing

Governor Brian P. Kemp today announced Georgia has tested 59.7% of all nursing home residents, in addition to reporting a new low in COVID-19 positive patients currently hospitalized.

There are 889 Georgians currently hospitalized with COVID-19. Georgia has seen a 40% drop in this statistic since May 1, 2020.

| Fatality Statistics | | | | | | |
|-------------------------|---------------------|--|--|--|--|--|
| Median Age 76 years old | | | | | | |
| Age Range | 17 to 90+ years old | | | | | |
| Male | 935 | | | | | |
| Female | 850 | | | | | |

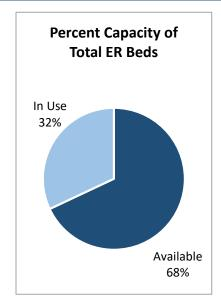
References

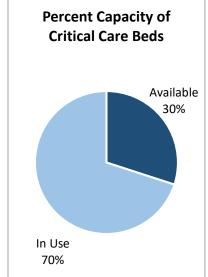
www.DolNeedaCOVID19Test.com www.dph.georgia.gov www.gema.ga.gov www.cdc.gov www.coronavirus.gov

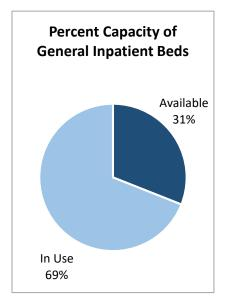
COVID-19 Hotline

^{***}Does not include persons under investigation for COVID-19

*** Pulled from DPH's 1:00 p.m. Status Report







| Adult Ventilator Statistics | | | | | | |
|-----------------------------|--------------------|--|--|--|--|--|
| Capacity | 2,832 | | | | | |
| In Use | 847 (30%) | | | | | |
| Availability | 1,985 (70%) | | | | | |

| | | ER Beds | | Critical Care Beds | | General Inpatient Be | | t Beds | |
|----------|-------|---------|-------|--------------------|-------|----------------------|--------|--------|-------|
| | Сар | Use | Avail | Сар | Use | Avail | Сар | Use | Avail |
| Region A | 133 | 35 | 98 | 47 | 25 | 22 | 464 | 198 | 266 |
| Region B | 185 | 49 | 136 | 156 | 95 | 61 | 745 | 452 | 293 |
| Region C | 210 | 59 | 151 | 174 | 97 | 77 | 815 | 638 | 177 |
| Region D | 1,007 | 411 | 596 | 1,216 | 864 | 352 | 4,806 | 3,318 | 1,488 |
| Region E | 142 | 47 | 95 | 70 | 51 | 19 | 632 | 460 | 172 |
| Region F | 304 | 85 | 219 | 230 | 189 | 41 | 1,501 | 1,118 | 383 |
| Region G | 231 | 57 | 174 | 182 | 128 | 54 | 1,291 | 920 | 371 |
| Region H | 90 | 18 | 72 | 40 | 34 | 6 | 259 | 135 | 124 |
| Region I | 142 | 52 | 90 | 105 | 84 | 21 | 777 | 467 | 310 |
| Region J | 301 | 81 | 220 | 204 | 158 | 46 | 1,014 | 737 | 277 |
| Region K | 161 | 38 | 123 | 150 | 87 | 63 | 772 | 514 | 258 |
| Region L | 107 | 27 | 80 | 76 | 50 | 26 | 497 | 319 | 178 |
| Region M | 84 | 23 | 61 | 60 | 28 | 32 | 325 | 209 | 116 |
| Region N | 251 | 92 | 159 | 209 | 166 | 43 | 1,225 | 935 | 290 |
| TOTALS | 3,348 | 1,074 | 2,274 | 2,919 | 2,056 | 863 | 15,123 | 10,420 | 4,703 |





Published May 23, 2020 2:00 pm

Changes are in RED

Situation Report #068

Most Impacted Counties

| Counties | Cases | *Change | Fatalities |
|-----------|-------|---------|------------|
| Fulton | 3,972 | +73 | 196 |
| DeKalb | 3,106 | +42 | 102 |
| Gwinnett | 2,975 | +55 | 121 |
| Cobb | 2,652 | +26 | 141 |
| Hall | 2,296 | +31 | 41 |
| Dougherty | 1,725 | +8 | 139 |
| Clayton | 1,083 | +31 | 43 |
| Cherokee | 798 | +23 | 29 |
| Henry | 626 | +1 | 19 |
| Richmond | 525 | +1 | 18 |
| Muscogee | 521 | +22 | 17 |
| Habersham | 486 | +7 | 19 |
| Douglas | 480 | +14 | 22 |
| Forsyth | 445 | +2 | 12 |
| Carroll | 439 | 0 | 24 |
| Sumter | 439 | +5 | 40 |
| Bartow | 435 | +10 | 36 |
| Chatham | 433 | +24 | 21 |
| Bibb | 432 | +12 | 21 |
| Mitchell | 397 | 0 | 32 |
| Lee | 342 | +3 | 22 |
| Houston | 341 | +4 | 16 |
| Baldwin | 329 | +17 | 19 |
| Coweta | 314 | +9 | 7 |
| Unknown | 2,798 | | 0 |

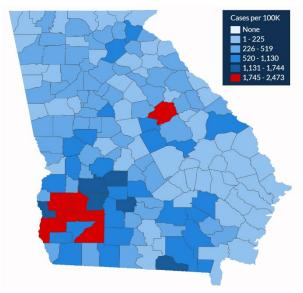
Based on patient county of residence when known *Change in cases from last report

Number in red indicates increase in cases

Cumulative Cases

| | Positives | Fatalities |
|---------|-----------|------------|
| Georgia | 42,132 | 1,811 |
| U.S. | 1,608,298 | 96,479 |
| World | 5,267,452 | 339,949 |

COVID-19 Confirmed Case Rate per 100,000 persons by County



*Current Confirmed COVID-19 Hospitalizations: 848

Hot Topic

Georgia Film, TV COVID-19 Best Practices
Available to Industry as Production
Planning Continues

Governor Kemp announced a filming "best practices" guide for Georgia that offers guidance for Georgia's thriving film and television industries to help reduce the spread of COVID-19 when productions resume in Georgia. The recommendations were developed in close cooperation with officials from studio and production companies who maintain a presence in Georgia, and they can be found online at the Georgia Film Office's website.

To view the guide, visit:

https://www.georgia.org/covid19filmguide.

| Fatality Statistics | | | | | | |
|---------------------|---------------------|--|--|--|--|--|
| Median Age | 76 years old | | | | | |
| Age Range | 22 to 90+ years old | | | | | |
| Male | 943 | | | | | |
| Female | 865 | | | | | |
| Unknown | 3 | | | | | |

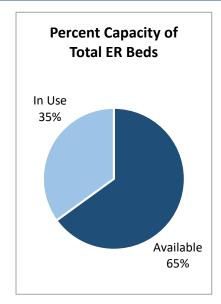
References

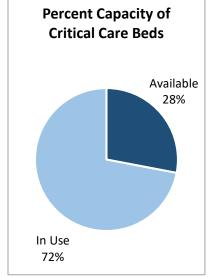
www.DoINeedaCOVID19Test.com www.dph.georgia.gov www.gema.ga.gov www.cdc.gov www.coronavirus.gov

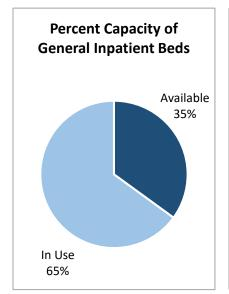
COVID-19 Hotline

^{***}Does not include persons under investigation for COVID-19

*** Pulled from DPH's 1:00 p.m. Status Report







| Adult Ventilator Statistics | | | | | | |
|-----------------------------|--------------------|--|--|--|--|--|
| Capacity | 2,836 | | | | | |
| In Use | 829 (29%) | | | | | |
| Availability | 2,007 (71%) | | | | | |

| | | ER Beds Critical Care Beds General Inpatient Be | | | Critical Care Beds | | | t Beds | |
|----------|-------|---|-------|-------|--------------------|-------|--------|--------|-------|
| | Сар | Use | Avail | Сар | Use | Avail | Сар | Use | Avail |
| Region A | 133 | 26 | 107 | 47 | 29 | 18 | 464 | 172 | 292 |
| Region B | 185 | 112 | 73 | 147 | 90 | 57 | 734 | 413 | 321 |
| Region C | 210 | 69 | 141 | 174 | 102 | 72 | 815 | 585 | 230 |
| Region D | 1,007 | 466 | 541 | 1,207 | 865 | 342 | 4,815 | 3,179 | 1,636 |
| Region E | 142 | 38 | 104 | 70 | 46 | 24 | 632 | 415 | 217 |
| Region F | 304 | 86 | 218 | 230 | 204 | 26 | 1,500 | 1,066 | 434 |
| Region G | 231 | 50 | 181 | 182 | 141 | 41 | 1,291 | 889 | 402 |
| Region H | 90 | 16 | 74 | 40 | 35 | 5 | 259 | 142 | 117 |
| Region I | 142 | 51 | 91 | 105 | 84 | 21 | 777 | 462 | 315 |
| Region J | 301 | 71 | 230 | 204 | 162 | 42 | 1,014 | 686 | 328 |
| Region K | 161 | 34 | 127 | 150 | 90 | 60 | 772 | 469 | 303 |
| Region L | 107 | 20 | 87 | 76 | 48 | 28 | 497 | 304 | 193 |
| Region M | 84 | 21 | 63 | 60 | 27 | 33 | 325 | 174 | 151 |
| Region N | 251 | 99 | 152 | 213 | 178 | 35 | 1,201 | 902 | 299 |
| TOTALS | 3,348 | 1,159 | 2,189 | 2,905 | 2,101 | 804 | 15,096 | 9,858 | 5,238 |





Published May 24, 2020 1:51 pm

Changes are in RED

Situation Report #069

Most Impacted Counties

| Counties | Cases | *Change | Fatalities |
|-----------|-------|---------|------------|
| Fulton | 4,004 | +32 | 196 |
| DeKalb | 3,165 | +59 | 102 |
| Gwinnett | 3,039 | +64 | 122 |
| Cobb | 2,696 | +44 | 142 |
| Hall | 2,322 | +26 | 41 |
| Dougherty | 1,727 | +2 | 139 |
| Clayton | 1,119 | +36 | 43 |
| Cherokee | 808 | +10 | 29 |
| Henry | 632 | +6 | 19 |
| Muscogee | 549 | +28 | 17 |
| Richmond | 526 | +1 | 18 |
| Douglas | 490 | +10 | 22 |
| Habersham | 489 | +3 | 19 |
| Forsyth | 447 | +2 | 12 |
| Bartow | 445 | +10 | 36 |
| Chatham | 445 | +12 | 21 |
| Carroll | 444 | +5 | 24 |
| Sumter | 444 | +5 | 40 |
| Bibb | 433 | +1 | 24 |
| Mitchell | 399 | +2 | 32 |
| Lee | 343 | +1 | 22 |
| Houston | 342 | +1 | 16 |
| Baldwin | 331 | +2 | 24 |
| Coweta | 325 | +11 | 8 |
| Unknown | 2,844 | | 0 |

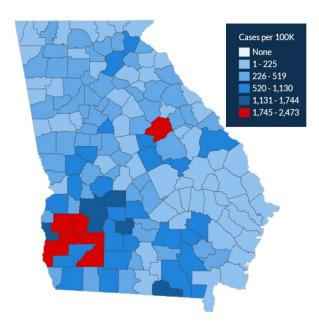
Based on patient county of residence when known *Change in cases from last report

Number in red indicates increase in cases

Cumulative Cases

| | Positives | Fatalities |
|---------|-----------|------------|
| Georgia | 42,838 | 1,824 |
| U.S. | 1,626,270 | 97,150 |
| World | 5,354,539 | 342,695 |

COVID-19 Confirmed Case Rate per 100,000 persons by County



^{*}Current Confirmed COVID-19 Hospitalizations: 848

Hot Topic

Georgia Film, TV COVID-19 Best Practices Available to Industry as Production Planning Continues

Governor Kemp announced a filming "best practices" guide for Georgia that offers guidance for Georgia's thriving film and television industries to help reduce the spread of COVID-19 when productions resume in Georgia. The recommendations were developed in close cooperation with officials from studio and production companies who maintain a presence in Georgia, and they can be found online at the Georgia Film Office's website.

To view the guide, visit:

https://www.georgia.org/covid19filmguide.

| Fatality Statistics | | | | |
|---------------------|---------------------|--|--|--|
| Average Age | 73.6 years old | | | |
| Age Range | 17 to 90+ years old | | | |
| Male | 956 | | | |
| Female | 865 | | | |
| Unknown | 3 | | | |

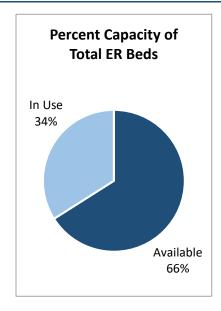
References

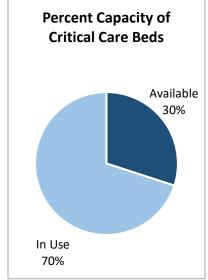
www.DolNeedaCOVID19Test.com www.dph.georgia.gov www.gema.ga.gov www.cdc.gov www.coronavirus.gov

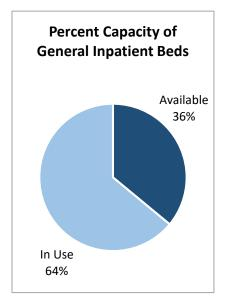
COVID-19 Hotline

^{**}Does not include persons under investigation for COVID-19

*** Pulled from DPH's 1:00 p.m. Status Report







| Adult Ventilator Statistics | | | | |
|-----------------------------|--------------------|--|--|--|
| Capacity | 2,829 | | | |
| In Use | 867 (31%) | | | |
| Availability | 1,962 (69%) | | | |

| | ER Beds | | Critic | al Care E | Beds | Genera | l Inpatien | t Beds | |
|----------|---------|-------|--------|-----------|-------|--------|------------|--------|-------|
| | Сар | Use | Avail | Сар | Use | Avail | Сар | Use | Avail |
| Region A | 133 | 29 | 104 | 47 | 29 | 18 | 464 | 183 | 281 |
| Region B | 185 | 114 | 71 | 147 | 92 | 55 | 734 | 415 | 319 |
| Region C | 210 | 54 | 156 | 174 | 86 | 88 | 815 | 590 | 225 |
| Region D | 1,007 | 392 | 615 | 1,207 | 839 | 368 | 4,814 | 3,058 | 1,756 |
| Region E | 142 | 58 | 84 | 70 | 49 | 21 | 632 | 415 | 217 |
| Region F | 304 | 82 | 222 | 230 | 201 | 29 | 1,500 | 1,050 | 450 |
| Region G | 231 | 83 | 148 | 182 | 108 | 74 | 1,291 | 924 | 367 |
| Region H | 90 | 19 | 71 | 40 | 32 | 8 | 264 | 129 | 135 |
| Region I | 142 | 56 | 86 | 105 | 81 | 24 | 777 | 457 | 320 |
| Region J | 301 | 89 | 212 | 204 | 166 | 38 | 1,014 | 689 | 325 |
| Region K | 161 | 31 | 130 | 150 | 88 | 62 | 772 | 467 | 305 |
| Region L | 107 | 18 | 89 | 76 | 47 | 29 | 497 | 288 | 209 |
| Region M | 84 | 15 | 69 | 60 | 32 | 28 | 325 | 179 | 146 |
| Region N | 251 | 93 | 158 | 213 | 171 | 42 | 1,238 | 841 | 397 |
| TOTALS | 3,348 | 1,133 | 2,215 | 2,905 | 2,021 | 884 | 15,137 | 9,685 | 5,452 |





Published May 25, 2020 1:47 pm

Changes are in RED

Situation Report #070

Most Impacted Counties

| Counties | Cases | *Change | Fatalities |
|-----------|-------|---------|------------|
| Fulton | 4,065 | +61 | 196 |
| DeKalb | 3,275 | +110 | 102 |
| Gwinnett | 3,116 | +77 | 121 |
| Cobb | 2,739 | +43 | 142 |
| Hall | 2,319 | -3 | 41 |
| Dougherty | 1,727 | 0 | 139 |
| Clayton | 1,131 | +12 | 43 |
| Cherokee | 827 | +19 | 29 |
| Henry | 640 | +8 | 19 |
| Muscogee | 561 | +12 | 17 |
| Richmond | 529 | +3 | 18 |
| Douglas | 502 | +12 | 22 |
| Habersham | 500 | +11 | 19 |
| Forsyth | 476 | +29 | 12 |
| Carroll | 455 | +11 | 24 |
| Sumter | 449 | +5 | 40 |
| Chatham | 448 | +3 | 21 |
| Bartow | 443 | -2 | 36 |
| Bibb | 435 | +2 | 24 |
| Mitchell | 399 | 0 | 32 |
| Lee | 352 | +9 | 22 |
| Houston | 351 | +9 | 16 |
| Coweta | 348 | +23 | 8 |
| Baldwin | 330 | -1 | 25 |
| Unknown | 2,607 | | 0 |
| | | | |

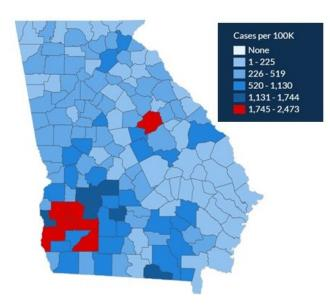
Based on patient county of residence when known *Change in cases from last report

Number in red indicates increase in cases

Cumulative Cases

| | Positives | Fatalities |
|---------|-----------|------------|
| Georgia | 43,344 | 1,830 |
| U.S. | 1,647,741 | 97,811 |
| World | 5,449,135 | 345,721 |

COVID-19 Confirmed Case Rate per 100,000 persons by County



*Current Confirmed COVID-19 Hospitalizations: 892

***Does not include persons under investigation for COVID-19

*** Pulled from DPH's 1:00 p.m. Status Report

Hot Topic

Georgia Film, TV COVID-19 Best Practices
Available to Industry as Production
Planning Continues

Governor Kemp announced a filming "best practices" guide for Georgia that offers guidance for Georgia's thriving film and television industries to help reduce the spread of COVID-19 when productions resume in Georgia. The recommendations were developed in close cooperation with officials from studio and production companies who maintain a presence in Georgia, and they can be found online at the Georgia Film Office's website.

To view the guide, visit:

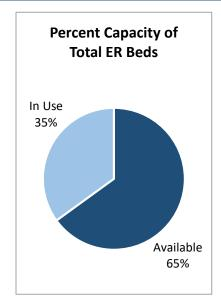
https://www.georgia.org/covid19filmguide.

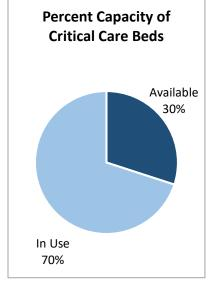
| Fatality Statistics | | | | |
|---------------------|---------------------|--|--|--|
| Average Age | 73.6 years old | | | |
| Age Range | 17 to 90+ years old | | | |
| Male | 958 | | | |
| Female | 867 | | | |
| Unknown 5 | | | | |

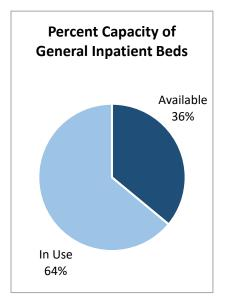
References

www.DoINeedaCOVID19Test.com www.dph.georgia.gov www.gema.ga.gov www.cdc.gov www.coronavirus.gov

COVID-19 Hotline







| Adult Ventilator Statistics | | | | |
|-----------------------------|--------------------|--|--|--|
| Capacity | 2,827 | | | |
| In Use | 870 (31%) | | | |
| Availability | 1,957 (69%) | | | |

| | ER Beds | | Critic | al Care E | Beds | Genera | l Inpatien | t Beds | |
|----------|---------|-------|--------|-----------|-------|--------|------------|--------|-------|
| | Сар | Use | Avail | Сар | Use | Avail | Сар | Use | Avail |
| Region A | 133 | 34 | 99 | 47 | 26 | 21 | 464 | 169 | 295 |
| Region B | 185 | 25 | 160 | 155 | 97 | 58 | 744 | 446 | 298 |
| Region C | 210 | 65 | 145 | 174 | 83 | 91 | 815 | 589 | 226 |
| Region D | 1,007 | 451 | 556 | 1,206 | 828 | 378 | 4,817 | 3,014 | 1,803 |
| Region E | 142 | 57 | 85 | 70 | 58 | 12 | 632 | 433 | 199 |
| Region F | 304 | 84 | 220 | 230 | 203 | 27 | 1,500 | 1,083 | 417 |
| Region G | 231 | 87 | 144 | 182 | 124 | 58 | 1,291 | 917 | 374 |
| Region H | 90 | 24 | 66 | 40 | 30 | 10 | 272 | 139 | 133 |
| Region I | 142 | 55 | 87 | 105 | 82 | 23 | 777 | 445 | 332 |
| Region J | 301 | 89 | 212 | 204 | 165 | 39 | 1,014 | 692 | 322 |
| Region K | 161 | 33 | 128 | 150 | 94 | 56 | 772 | 479 | 293 |
| Region L | 107 | 16 | 91 | 76 | 52 | 24 | 497 | 299 | 198 |
| Region M | 84 | 21 | 63 | 60 | 33 | 27 | 325 | 193 | 132 |
| Region N | 251 | 122 | 129 | 213 | 167 | 46 | 1,238 | 868 | 368 |
| TOTALS | 3,348 | 1,163 | 2,185 | 2,912 | 2,042 | 870 | 15,156 | 9,766 | 5,390 |





Published May 26, 2020 2:00 pm

Changes are in RED

Situation Report #071

Most Impacted Counties

| | • | | |
|-----------|-------|---------|------------|
| Counties | Cases | *Change | Fatalities |
| Fulton | 4,116 | +51 | 202 |
| DeKalb | 3,329 | +54 | 106 |
| Gwinnett | 3,226 | +110 | 124 |
| Cobb | 2,835 | +96 | 148 |
| Hall | 2,344 | +25 | 41 |
| Dougherty | 1,732 | +5 | 142 |
| Clayton | 1,168 | +37 | 43 |
| Cherokee | 837 | +10 | 29 |
| Henry | 653 | +13 | 20 |
| Muscogee | 568 | +7 | 17 |
| Richmond | 543 | +14 | 19 |
| Douglas | 507 | +5 | 23 |
| Habersham | 504 | +4 | 19 |
| Carroll | 480 | +25 | 24 |
| Forsyth | 480 | +4 | 12 |
| Chatham | 464 | +16 | 22 |
| Sumter | 450 | +1 | 41 |
| Bartow | 444 | +1 | 38 |
| Bibb | 435 | 0 | 24 |
| Mitchell | 402 | +3 | 32 |
| Coweta | 380 | +32 | 8 |
| Colquitt | 362 | +60 | 14 |
| Lee | 357 | +5 | 22 |
| Houston | 354 | +3 | 16 |
| Unknown | 2,190 | | 1 |

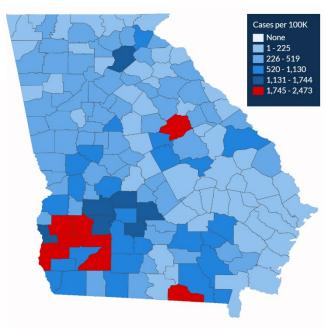
Based on patient county of residence when known *Change in cases from last report

Number in red indicates increase in cases

Cumulative Cases

| | Positives | Fatalities |
|---------|-----------|------------|
| Georgia | 43,730 | 1,871 |
| U.S. | 1,669,040 | 98,426 |
| World | 5,543,439 | 347,836 |

COVID-19 Confirmed Case Rate per 100,000 persons by County



*Current Confirmed COVID-19 Hospitalizations: 854

Hot Topic

Governor Kemp Joins Navicent Health for Remarks Prior to Virtual Tour

Governor Brian P. Kemp will give remarks at 9:45 a.m., Wednesday, May 27, 2020 at the Navicent Health Medical Center in Macon. A virtual tour of the Temporary Medical Unit at the facility will take place immediately afterward. You can watch live on Navicent Health's Facebook page at the link below.

https://www.facebook.com/navicenthealth/

| Fatality Statistics | | | | |
|---------------------|---------------------|--|--|--|
| Average Age | 73.6 years old | | | |
| Age Range | 17 to 90+ years old | | | |
| Male | 979 | | | |
| Female | 890 | | | |
| Unknown | 2 | | | |

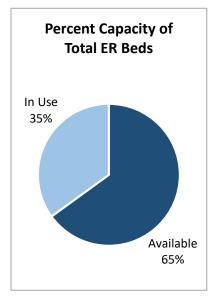
References

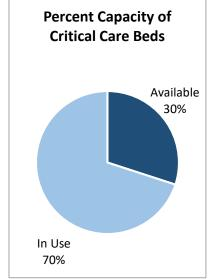
www.DoINeedaCOVID19Test.com www.dph.georgia.gov www.gema.ga.gov www.cdc.gov www.coronavirus.gov

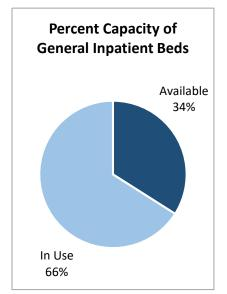
COVID-19 Hotline (844) 442-2681

^{***}Does not include persons under investigation for COVID-19

*** Pulled from DPH's 1:00 p.m. Status Report








| Adult Ventilator Statistics | | | | | | |
|-----------------------------|--------------------|--|--|--|--|--|
| Capacity | 2,830 | | | | | |
| In Use | 837 (30%) | | | | | |
| Availability | 1,993 (70%) | | | | | |

| | ER Beds | | | Critic | Critical Care Beds | | | General Inpatient Beds | | |
|----------|---------|-------|-------|--------|--------------------|-------|--------|------------------------|-------|--|
| | Сар | Use | Avail | Сар | Use | Avail | Сар | Use | Avail | |
| Region A | 133 | 25 | 108 | 47 | 31 | 16 | 464 | 206 | 258 | |
| Region B | 185 | 26 | 159 | 156 | 96 | 60 | 746 | 479 | 267 | |
| Region C | 210 | 63 | 147 | 174 | 97 | 77 | 815 | 626 | 189 | |
| Region D | 1,007 | 455 | 552 | 1,197 | 808 | 389 | 4,819 | 3,048 | 1,771 | |
| Region E | 142 | 55 | 87 | 70 | 55 | 15 | 632 | 450 | 182 | |
| Region F | 304 | 92 | 212 | 230 | 199 | 31 | 1,500 | 1,095 | 405 | |
| Region G | 231 | 80 | 151 | 182 | 123 | 59 | 1,291 | 870 | 421 | |
| Region H | 90 | 17 | 73 | 40 | 31 | 9 | 272 | 142 | 130 | |
| Region I | 142 | 53 | 89 | 105 | 75 | 30 | 777 | 458 | 319 | |
| Region J | 301 | 99 | 202 | 204 | 165 | 39 | 1,014 | 702 | 312 | |
| Region K | 161 | 49 | 112 | 162 | 100 | 62 | 776 | 491 | 285 | |
| Region L | 107 | 23 | 84 | 76 | 48 | 28 | 497 | 302 | 195 | |
| Region M | 84 | 30 | 54 | 60 | 32 | 28 | 325 | 205 | 120 | |
| Region N | 251 | 92 | 159 | 208 | 172 | 36 | 1,242 | 882 | 360 | |
| TOTALS | 3,348 | 1,159 | 2,189 | 2,911 | 2,032 | 879 | 15,170 | 9,956 | 5,214 | |





Published May 27, 2020 1:58 pm

Changes are in RED

Situation Report #072

Most Impacted Counties

| | • | | |
|-----------|-------|---------|------------|
| Counties | Cases | *Change | Fatalities |
| Fulton | 4,275 | +159 | 210 |
| DeKalb | 3,512 | +183 | 110 |
| Gwinnett | 3,416 | +190 | 125 |
| Cobb | 2,875 | +40 | 151 |
| Hall | 2,401 | +57 | 42 |
| Dougherty | 1,778 | +46 | 143 |
| Clayton | 1,185 | +17 | 44 |
| Cherokee | 858 | +21 | 31 |
| Henry | 659 | +6 | 21 |
| Muscogee | 577 | +9 | 17 |
| Richmond | 561 | +18 | 19 |
| Douglas | 518 | +11 | 24 |
| Carroll | 510 | +30 | 24 |
| Habersham | 509 | +5 | 19 |
| Forsyth | 495 | +15 | 13 |
| Chatham | 473 | +9 | 23 |
| Sumter | 459 | +9 | 41 |
| Bartow | 455 | +11 | 38 |
| Bibb | 439 | +4 | 24 |
| Colquitt | 421 | +59 | 14 |
| Mitchell | 406 | +4 | 32 |
| Coweta | 391 | +11 | 8 |
| Lee | 363 | +6 | 23 |
| Houston | 358 | +4 | 16 |
| Unknown | 1,591 | | 0 |

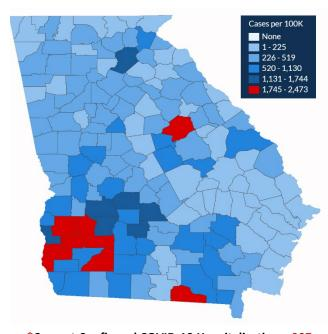
Based on patient county of residence when known *Change in cases from last report

Number in red indicates increase in cases

Cumulative Cases

| | Positives | Fatalities |
|---------|-----------|------------|
| Georgia | 44,421 | 1,907 |
| U.S. | 1,689,145 | 99,264 |
| World | 5,635,943 | 352,674 |

COVID-19 Confirmed Case Rate per 100,000 persons by County



*Current Confirmed COVID-19 Hospitalizations: 907

***Does not include persons under investigation for COVID-19

*** Pulled from DPH's 1:00 p.m. Status Report

Hot Topic

Fulton County Expands Covid-19 Testing Through "Test & Vote" At Three Early Voting Sites

As part of ongoing efforts to make COVID-19 testing more convenient for residents, Fulton County is launching "Test & Vote" with FREE walk-up COVID-19 testing.

The "Test & Vote" sites will be open daily through Friday, May 29, from 10 a.m. to 4 p.m. No appointment is needed. COVID-19 testing is now available to any resident, regardless of symptoms or risk factors

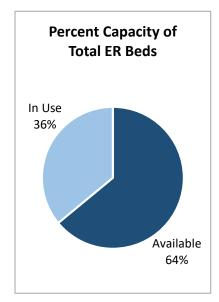
All free testing sites within Fulton County can be found at www.fultoncountyga.gov/covid19testing.

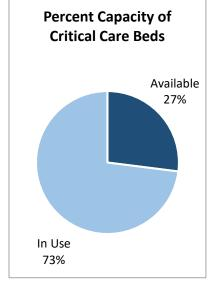
| Fatality Statistics | | | | | |
|----------------------------|---------------------|--|--|--|--|
| Average Age 73.6 years old | | | | | |
| Age Range | 17 to 90+ years old | | | | |
| Male | 997 | | | | |
| Female | 908 | | | | |
| Unknown | 2 | | | | |

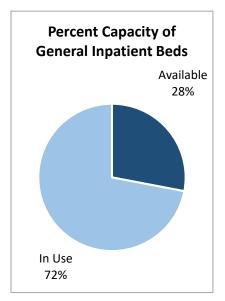
References

www.DolNeedaCOVID19Test.com www.dph.georgia.gov www.gema.ga.gov www.cdc.gov www.coronavirus.gov

COVID-19 Hotline








| Adult Ventilator Statistics | | | | | | |
|-----------------------------|--------------------|--|--|--|--|--|
| Capacity | 2,832 | | | | | |
| In Use | 866 (31%) | | | | | |
| Availability | 1,966 (69%) | | | | | |

| | ER Beds | | | Critic | Critical Care Beds | | | General Inpatient Beds | | |
|----------|---------|-------|-------|--------|--------------------|-------|--------|------------------------|-------|--|
| | Сар | Use | Avail | Сар | Use | Avail | Сар | Use | Avail | |
| Region A | 133 | 35 | 98 | 47 | 33 | 14 | 464 | 222 | 242 | |
| Region B | 185 | 24 | 161 | 156 | 94 | 62 | 750 | 533 | 217 | |
| Region C | 210 | 64 | 146 | 174 | 101 | 73 | 815 | 692 | 123 | |
| Region D | 1,007 | 504 | 503 | 1,195 | 863 | 332 | 4,815 | 3,359 | 1,456 | |
| Region E | 142 | 31 | 111 | 70 | 60 | 10 | 631 | 459 | 172 | |
| Region F | 304 | 99 | 205 | 230 | 191 | 39 | 1,497 | 1,153 | 344 | |
| Region G | 231 | 97 | 134 | 182 | 131 | 51 | 1,291 | 930 | 361 | |
| Region H | 90 | 17 | 73 | 40 | 28 | 12 | 272 | 163 | 109 | |
| Region I | 142 | 49 | 93 | 105 | 81 | 24 | 777 | 501 | 276 | |
| Region J | 301 | 94 | 207 | 204 | 176 | 28 | 1,014 | 759 | 255 | |
| Region K | 161 | 41 | 120 | 162 | 97 | 65 | 776 | 522 | 254 | |
| Region L | 107 | 26 | 81 | 76 | 50 | 26 | 497 | 350 | 147 | |
| Region M | 84 | 25 | 59 | 60 | 34 | 26 | 325 | 213 | 112 | |
| Region N | 251 | 83 | 168 | 208 | 175 | 33 | 1,226 | 986 | 240 | |
| TOTALS | 3,348 | 1,189 | 2,159 | 2,909 | 2,114 | 795 | 15,150 | 10,842 | 4,308 | |





Published May 28, 2020 2:05 pm

Changes are in RED

Situation Report #073

Most Impacted Counties

| Counties Cases *Change Fatalities Fulton 4,325 50 219 DeKalb 3,604 92 113 Gwinnett 3,549 133 126 Cobb 2,924 49 164 Hall 2,441 40 45 Dougherty 1,778 0 143 Clayton 1,199 14 46 Cherokee 860 2 32 Henry 668 9 22 Muscogee 588 11 17 Richmond 574 13 23 Douglas 522 4 24 Habersham 513 4 20 Carroll 511 1 24 Forsyth 502 7 13 Chatham 476 3 24 Sumter 460 1 41 Bartow 459 4 38 Colqui | | | | |
|--|-----------|-------|---------|------------|
| DeKalb 3,604 92 113 Gwinnett 3,549 133 126 Cobb 2,924 49 164 Hall 2,441 40 45 Dougherty 1,778 0 143 Clayton 1,199 14 46 Cherokee 860 2 32 Henry 668 9 22 Muscogee 588 11 17 Richmond 574 13 23 Douglas 522 4 24 Habersham 513 4 20 Carroll 511 1 24 Forsyth 502 7 13 Chatham 476 3 24 Sumter 460 1 41 Bartow 459 4 38 Colquitt 448 27 14 Bibb 444 5 25 | Counties | Cases | *Change | Fatalities |
| Gwinnett 3,549 133 126 Cobb 2,924 49 164 Hall 2,441 40 45 Dougherty 1,778 0 143 Clayton 1,199 14 46 Cherokee 860 2 32 Henry 668 9 22 Muscogee 588 11 17 Richmond 574 13 23 Douglas 522 4 24 Habersham 513 4 20 Carroll 511 1 24 Forsyth 502 7 13 Chatham 476 3 24 Sumter 460 1 41 Bartow 459 4 38 Colquitt 448 27 14 Bibb 444 5 25 | Fulton | 4,325 | 50 | 219 |
| Cobb 2,924 49 164 Hall 2,441 40 45 Dougherty 1,778 0 143 Clayton 1,199 14 46 Cherokee 860 2 32 Henry 668 9 22 Muscogee 588 11 17 Richmond 574 13 23 Douglas 522 4 24 Habersham 513 4 20 Carroll 511 1 24 Forsyth 502 7 13 Chatham 476 3 24 Sumter 460 1 41 Bartow 459 4 38 Colquitt 448 27 14 Bibb 444 5 25 | DeKalb | 3,604 | 92 | 113 |
| Hall 2,441 40 45 Dougherty 1,778 0 143 Clayton 1,199 14 46 Cherokee 860 2 32 Henry 668 9 22 Muscogee 588 11 17 Richmond 574 13 23 Douglas 522 4 24 Habersham 513 4 20 Carroll 511 1 24 Forsyth 502 7 13 Chatham 476 3 24 Sumter 460 1 41 Bartow 459 4 38 Colquitt 448 27 14 Bibb 444 5 25 | Gwinnett | 3,549 | 133 | 126 |
| Dougherty 1,778 0 143 Clayton 1,199 14 46 Cherokee 860 2 32 Henry 668 9 22 Muscogee 588 11 17 Richmond 574 13 23 Douglas 522 4 24 Habersham 513 4 20 Carroll 511 1 24 Forsyth 502 7 13 Chatham 476 3 24 Sumter 460 1 41 Bartow 459 4 38 Colquitt 448 27 14 Bibb 444 5 25 | Cobb | 2,924 | 49 | 164 |
| Clayton 1,199 14 46 Cherokee 860 2 32 Henry 668 9 22 Muscogee 588 11 17 Richmond 574 13 23 Douglas 522 4 24 Habersham 513 4 20 Carroll 511 1 24 Forsyth 502 7 13 Chatham 476 3 24 Sumter 460 1 41 Bartow 459 4 38 Colquitt 448 27 14 Bibb 444 5 25 | Hall | 2,441 | 40 | 45 |
| Cherokee 860 2 32 Henry 668 9 22 Muscogee 588 11 17 Richmond 574 13 23 Douglas 522 4 24 Habersham 513 4 20 Carroll 511 1 24 Forsyth 502 7 13 Chatham 476 3 24 Sumter 460 1 41 Bartow 459 4 38 Colquitt 448 27 14 Bibb 444 5 25 | Dougherty | 1,778 | 0 | 143 |
| Henry 668 9 22 Muscogee 588 11 17 Richmond 574 13 23 Douglas 522 4 24 Habersham 513 4 20 Carroll 511 1 24 Forsyth 502 7 13 Chatham 476 3 24 Sumter 460 1 41 Bartow 459 4 38 Colquitt 448 27 14 Bibb 444 5 25 | Clayton | 1,199 | 14 | 46 |
| Muscogee 588 11 17 Richmond 574 13 23 Douglas 522 4 24 Habersham 513 4 20 Carroll 511 1 24 Forsyth 502 7 13 Chatham 476 3 24 Sumter 460 1 41 Bartow 459 4 38 Colquitt 448 27 14 Bibb 444 5 25 | Cherokee | 860 | 2 | 32 |
| Richmond 574 13 23 Douglas 522 4 24 Habersham 513 4 20 Carroll 511 1 24 Forsyth 502 7 13 Chatham 476 3 24 Sumter 460 1 41 Bartow 459 4 38 Colquitt 448 27 14 Bibb 444 5 25 | Henry | 668 | 9 | 22 |
| Douglas 522 4 24 Habersham 513 4 20 Carroll 511 1 24 Forsyth 502 7 13 Chatham 476 3 24 Sumter 460 1 41 Bartow 459 4 38 Colquitt 448 27 14 Bibb 444 5 25 | Muscogee | 588 | 11 | 17 |
| Habersham 513 4 20 Carroll 511 1 24 Forsyth 502 7 13 Chatham 476 3 24 Sumter 460 1 41 Bartow 459 4 38 Colquitt 448 27 14 Bibb 444 5 25 | Richmond | 574 | 13 | 23 |
| Carroll 511 1 24 Forsyth 502 7 13 Chatham 476 3 24 Sumter 460 1 41 Bartow 459 4 38 Colquitt 448 27 14 Bibb 444 5 25 | Douglas | 522 | 4 | 24 |
| Forsyth 502 7 13 Chatham 476 3 24 Sumter 460 1 41 Bartow 459 4 38 Colquitt 448 27 14 Bibb 444 5 25 | Habersham | 513 | 4 | 20 |
| Chatham 476 3 24 Sumter 460 1 41 Bartow 459 4 38 Colquitt 448 27 14 Bibb 444 5 25 | Carroll | 511 | 1 | 24 |
| Sumter 460 1 41 Bartow 459 4 38 Colquitt 448 27 14 Bibb 444 5 25 | Forsyth | 502 | 7 | 13 |
| Bartow 459 4 38 Colquitt 448 27 14 Bibb 444 5 25 | Chatham | 476 | 3 | 24 |
| Colquitt 448 27 14 Bibb 444 5 25 | Sumter | 460 | 1 | 41 |
| Bibb 444 5 25 | Bartow | 459 | 4 | 38 |
| | Colquitt | 448 | 27 | 14 |
| Mitchell 410 4 32 | Bibb | 444 | 5 | 25 |
| | Mitchell | 410 | 4 | 32 |
| Coweta 398 7 8 | Coweta | 398 | 7 | 8 |
| Lee 363 0 23 | Lee | 363 | 0 | 23 |
| Houston 362 4 16 | Houston | 362 | 4 | 16 |
| Unknown 1,497 0 | Unknown | 1,497 | | 0 |

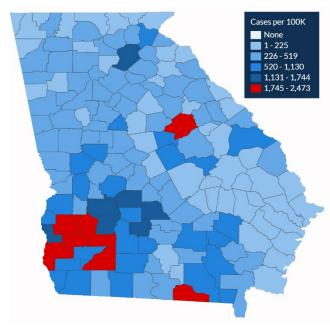
Based on patient county of residence when known *Change in cases from last report

Number in red indicates increase in cases

Cumulative Cases

| | Positives | Fatalities |
|---------|-----------|------------|
| Georgia | 45,070 | 1,962 |
| U.S. | 1,708,726 | 100,871 |
| World | 5,925,063 | 357,533 |

COVID-19 Confirmed Case Rate per 100,000 persons by County



*Current Confirmed COVID-19 Hospitalizations: 902

Hot Topic

Gov. Kemp, DPH, GEMA/HS, and Georgia Guard to Give Update on COVID-19

Governor Brian P. Kemp, Georgia Department of Public Health Commissioner Dr. Kathleen Toomey, Georgia Emergency Management and Homeland Security Agency Director Homer Bryson and Georgia National Guard Adjutant General Tom Carden will give a briefing on COVID-19 on Thursday, May 28, at 4 p.m. Watch online on Governor Kemp's Facebook page or at the link below.

https://www.gpb.org/coronavirus

| Fatality Statistics | | | | | | |
|---------------------|---------------------|--|--|--|--|--|
| Average Age | 73.6 years old | | | | | |
| Age Range | 17 to 90+ years old | | | | | |
| Male | 1020 | | | | | |
| Female | 940 | | | | | |
| Unknown | 2 | | | | | |

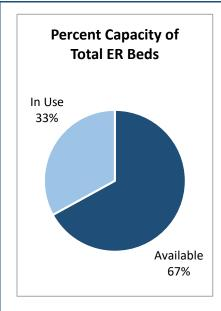
References

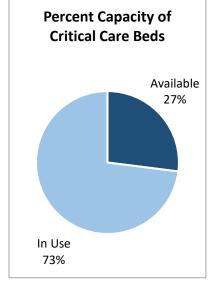
www.DoINeedaCOVID19Test.com www.dph.georgia.gov www.gema.ga.gov www.cdc.gov www.coronavirus.gov

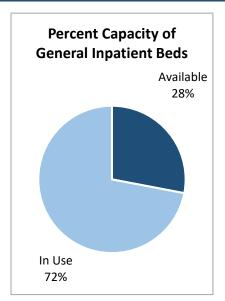
COVID-19 Hotline

^{***}Does not include persons under investigation for COVID-19

*** Pulled from DPH's 1:00 p.m. Status Report







| Adult Ventilator Statistics | | | | | | |
|-----------------------------|--------------------|--|--|--|--|--|
| Capacity | 2,833 | | | | | |
| In Use | 894 (32%) | | | | | |
| Availability | 1,939 (68%) | | | | | |

| | ER Beds | | | Critic | Critical Care Beds | | | General Inpatient Beds | | |
|----------|---------|-------|-------|--------|--------------------|-------|--------|------------------------|-------|--|
| | Сар | Use | Avail | Сар | Use | Avail | Сар | Use | Avail | |
| Region A | 133 | 30 | 103 | 47 | 30 | 17 | 464 | 220 | 244 | |
| Region B | 185 | 34 | 151 | 156 | 89 | 67 | 721 | 574 | 147 | |
| Region C | 210 | 54 | 156 | 174 | 104 | 70 | 815 | 698 | 117 | |
| Region D | 1,007 | 458 | 549 | 1,196 | 873 | 323 | 4,833 | 3,404 | 1,429 | |
| Region E | 142 | 40 | 102 | 70 | 58 | 12 | 614 | 441 | 173 | |
| Region F | 304 | 87 | 217 | 230 | 186 | 44 | 1,496 | 1,164 | 332 | |
| Region G | 231 | 92 | 139 | 182 | 144 | 38 | 1,291 | 973 | 318 | |
| Region H | 90 | 12 | 78 | 40 | 28 | 12 | 270 | 147 | 123 | |
| Region I | 142 | 51 | 91 | 105 | 83 | 22 | 777 | 504 | 273 | |
| Region J | 301 | 103 | 198 | 204 | 178 | 26 | 1,014 | 758 | 256 | |
| Region K | 161 | 26 | 135 | 162 | 91 | 71 | 158 | 496 | 262 | |
| Region L | 107 | 26 | 81 | 76 | 56 | 20 | 497 | 329 | 168 | |
| Region M | 84 | 26 | 58 | 60 | 30 | 30 | 325 | 239 | 86 | |
| Region N | 251 | 71 | 180 | 214 | 168 | 46 | 1,236 | 1,002 | 234 | |
| TOTALS | 3,348 | 1,110 | 2,238 | 2,916 | 2,118 | 798 | 15,111 | 10,949 | 4,162 | |





Published May 29, 2020 2:07 pm

Changes are in RED

Situation Report #074

Most Impacted Counties

| | • | | |
|-----------|-------|---------|------------|
| Counties | Cases | *Change | Fatalities |
| Fulton | 4,425 | 100 | 224 |
| Gwinnett | 3,681 | 132 | 126 |
| DeKalb | 3,662 | 58 | 112 |
| Cobb | 2,971 | 47 | 168 |
| Hall | 2,459 | 18 | 46 |
| Dougherty | 1,762 | -16 | 144 |
| Clayton | 1,208 | 9 | 45 |
| Cherokee | 880 | 20 | 32 |
| Henry | 681 | 13 | 22 |
| Muscogee | 594 | 6 | 17 |
| Richmond | 579 | 5 | 22 |
| Douglas | 537 | 15 | 24 |
| Carroll | 519 | 8 | 25 |
| Habersham | 518 | 5 | 20 |
| Forsyth | 510 | 8 | 12 |
| Chatham | 476 | 0 | 24 |
| Bartow | 470 | 11 | 38 |
| Sumter | 469 | 9 | 42 |
| Colquitt | 450 | 2 | 14 |
| Bibb | 449 | 5 | 25 |
| Coweta | 410 | 12 | 8 |
| Mitchell | 407 | -3 | 32 |
| Houston | 364 | 2 | 16 |
| Lee | 361 | -2 | 22 |
| Unknown | 1,274 | | 0 |

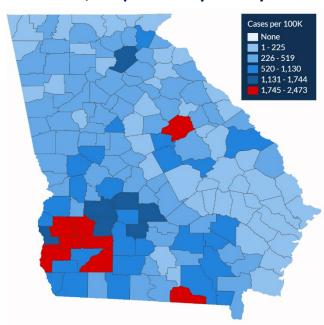
Based on patient county of residence when known *Change in cases from last report

Number in red indicates increase in cases

Cumulative Cases

| | Positives | Fatalities |
|---------|-----------|------------|
| Georgia | 45,670 | 1,974 |
| U.S. | 1,731,035 | 102,201 |
| World | 5,871,347 | 362,238 |

COVID-19 Confirmed Case Rate per 100,000 persons by County



*Current Confirmed COVID-19 Hospitalizations: 891

Hot Topic

Vaccines for Your Children

As communities reopen, it's essential for parents and doctors to work together to make sure children continue to be protected from deadly vaccine-preventable diseases.

On-time vaccination throughout childhood is vital because it helps provide immunity before children are exposed to potentially life-threatening diseases. Vaccines are tested to ensure that they are safe and effective for children to receive at the recommended ages.

Learn more at: https://bit.ly/2h9y4M7

| Fatality Statistics | | | | | |
|---------------------|---------------------|--|--|--|--|
| Average Age | 73.6 years old | | | | |
| Age Range | 17 to 90+ years old | | | | |
| Male | 1027 | | | | |
| Female | 946 | | | | |
| Unknown | 1 | | | | |

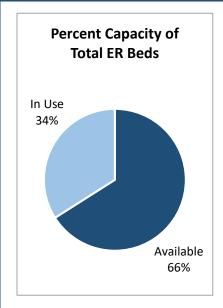
References

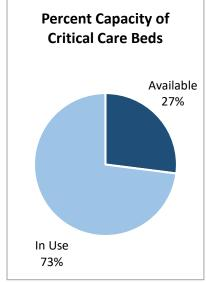
www.DoINeedaCOVID19Test.com www.dph.georgia.gov www.gema.ga.gov www.cdc.gov www.coronavirus.gov

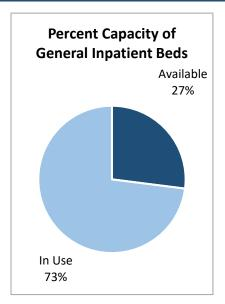
COVID-19 Hotline

^{***}Does not include persons under investigation for COVID-19

*** Pulled from DPH's 1:00 p.m. Status Report







| Adult Ventilator Statistics | | | | | |
|-----------------------------|--------------------|--|--|--|--|
| Capacity | 2,833 | | | | |
| In Use | 886 (31%) | | | | |
| Availability | 1,947 (69%) | | | | |

| | | ER Beds | | Critic | al Care E | Beds | Genera | l Inpatien | t Beds |
|----------|-------|---------|-------|--------|-----------|-------|--------|------------|--------|
| | Сар | Use | Avail | Сар | Use | Avail | Сар | Use | Avail |
| Region A | 133 | 22 | 111 | 47 | 27 | 20 | 464 | 209 | 255 |
| Region B | 185 | 55 | 130 | 156 | 94 | 62 | 729 | 535 | 194 |
| Region C | 210 | 66 | 144 | 174 | 107 | 67 | 815 | 690 | 125 |
| Region D | 1,007 | 468 | 539 | 1,196 | 858 | 338 | 4,841 | 3,490 | 1,351 |
| Region E | 142 | 39 | 103 | 70 | 59 | 11 | 633 | 465 | 168 |
| Region F | 304 | 102 | 202 | 230 | 190 | 40 | 1,495 | 1,190 | 305 |
| Region G | 231 | 76 | 155 | 182 | 138 | 44 | 1,291 | 961 | 330 |
| Region H | 90 | 17 | 73 | 40 | 33 | 7 | 269 | 148 | 121 |
| Region I | 142 | 49 | 93 | 105 | 85 | 20 | 777 | 504 | 273 |
| Region J | 301 | 94 | 207 | 204 | 180 | 24 | 1,014 | 750 | 264 |
| Region K | 161 | 36 | 125 | 162 | 90 | 72 | 776 | 499 | 277 |
| Region L | 107 | 31 | 76 | 76 | 54 | 22 | 497 | 363 | 134 |
| Region M | 84 | 24 | 60 | 60 | 32 | 28 | 325 | 232 | 93 |
| Region N | 251 | 70 | 181 | 211 | 174 | 37 | 1,218 | 1,000 | 218 |
| TOTALS | 3,348 | 1,149 | 2,199 | 2,913 | 2,121 | 792 | 15,144 | 11,036 | 4,108 |





Published May 30, 2020 2:00 pm

Changes are in RED

Situation Report #075

Most Impacted Counties

| | • | | |
|-----------|-------|---------|------------|
| Counties | Cases | *Change | Fatalities |
| Fulton | 4,505 | +80 | 230 |
| Gwinnett | 3,768 | +87 | 127 |
| DeKalb | 3,731 | +69 | 112 |
| Cobb | 3,002 | +31 | 171 |
| Hall | 2,467 | +8 | 47 |
| Dougherty | 1,770 | +8 | 145 |
| Clayton | 1,215 | +7 | 45 |
| Cherokee | 887 | +7 | 33 |
| Henry | 688 | +7 | 22 |
| Muscogee | 603 | +9 | 17 |
| Richmond | 595 | +16 | 22 |
| Douglas | 538 | +1 | 25 |
| Habersham | 520 | +2 | 23 |
| Carroll | 518 | -1 | 24 |
| Forsyth | 512 | +2 | 12 |
| Chatham | 500 | +24 | 24 |
| Bartow | 478 | +8 | 38 |
| Sumter | 476 | +7 | 43 |
| Colquitt | 465 | +15 | 14 |
| Bibb | 450 | +1 | 27 |
| Coweta | 415 | +5 | 8 |
| Mitchell | 408 | +1 | 32 |
| Houston | 366 | +2 | 17 |
| Lee | 361 | 0 | 22 |
| Unknown | 1,208 | | 0 |

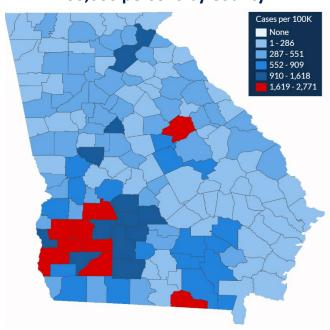
Based on patient county of residence when known *Change in cases from last report

Number in red indicates increase in cases

Cumulative Cases

| | Positives | Fatalities |
|---------|-----------|------------|
| Georgia | 46,286 | 2,003 |
| U.S. | 1,756,170 | 103,153 |
| World | 5,988,416 | 366,654 |

COVID-19 Confirmed Case Rate per 100,000 persons by County



*Current Confirmed COVID-19 Hospitalizations: 850

Hot Topic

Vaccines for Your Children

As communities reopen, it's essential for parents and doctors to work together to make sure children continue to be protected from deadly vaccine-preventable diseases.

On-time vaccination throughout childhood is vital because it helps provide immunity before children are exposed to potentially life-threatening diseases. Vaccines are tested to ensure that they are safe and effective for children to receive at the recommended ages.

Learn more at: https://bit.ly/2h9y4M7

| Fatality Statistics | | | | | |
|---------------------|---------------------|--|--|--|--|
| Average Age | 73.6 years old | | | | |
| Age Range | 17 to 90+ years old | | | | |
| Male | 1,042 | | | | |
| Female | 960 | | | | |
| Unknown | 1 | | | | |

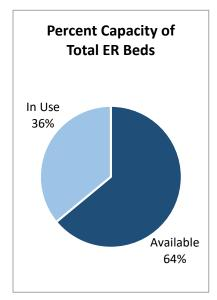
References

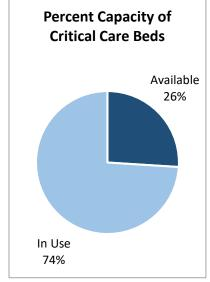
www.DolNeedaCOVID19Test.com www.dph.georgia.gov www.gema.ga.gov www.cdc.gov www.coronavirus.gov

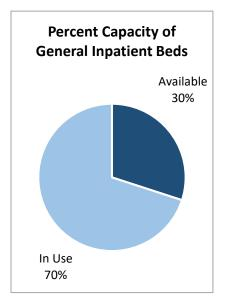
COVID-19 Hotline

^{***}Does not include persons under investigation for COVID-19

*** Pulled from DPH's 1:00 p.m. Status Report







| Adult Ventilator Statistics | | | | | |
|-----------------------------|--------------------|--|--|--|--|
| Capacity | 2,834 | | | | |
| In Use | 874 (31%) | | | | |
| Availability | 1,960 (69%) | | | | |

| | ا | ER Beds | | Critic | al Care E | Beds | Genera | ıl Inpatien | t Beds |
|----------|-------|---------|-------|--------|-----------|-------|--------|-------------|--------|
| | Сар | Use | Avail | Сар | Use | Avail | Сар | Use | Avail |
| Region A | 133 | 37 | 96 | 47 | 30 | 17 | 464 | 191 | 273 |
| Region B | 185 | 111 | 74 | 147 | 93 | 54 | 741 | 511 | 230 |
| Region C | 210 | 55 | 155 | 174 | 105 | 69 | 815 | 607 | 208 |
| Region D | 1,007 | 427 | 580 | 1,195 | 916 | 279 | 4,836 | 3,479 | 1,357 |
| Region E | 142 | 44 | 98 | 70 | 59 | 11 | 633 | 438 | 195 |
| Region F | 304 | 92 | 212 | 230 | 198 | 32 | 1,495 | 1,122 | 373 |
| Region G | 231 | 63 | 168 | 182 | 123 | 59 | 1,291 | 927 | 364 |
| Region H | 90 | 18 | 72 | 40 | 34 | 6 | 269 | 146 | 123 |
| Region I | 142 | 49 | 96 | 105 | 83 | 22 | 777 | 496 | 281 |
| Region J | 301 | 116 | 185 | 204 | 171 | 33 | 1,014 | 742 | 272 |
| Region K | 161 | 54 | 107 | 162 | 84 | 78 | 785 | 467 | 318 |
| Region L | 107 | 25 | 82 | 76 | 56 | 20 | 497 | 286 | 211 |
| Region M | 84 | 25 | 59 | 60 | 30 | 30 | 325 | 210 | 115 |
| Region N | 251 | 91 | 160 | 212 | 179 | 33 | 1,249 | 977 | 272 |
| TOTALS | 3,348 | 1,204 | 2,144 | 2,904 | 2,161 | 743 | 15,191 | 10,599 | 4,592 |





Published May 31, 2020 1:46 pm

Changes are in RED

Situation Report #076

Most Impacted Counties

| Counties | Cases | *Change | Fatalities |
|-----------|-------|---------|------------|
| Fulton | 4,519 | +14 | 233 |
| Gwinnett | 3,775 | +7 | 128 |
| DeKalb | 3,733 | +2 | 119 |
| Cobb | 3,025 | +23 | 174 |
| Hall | 2,467 | 0 | 47 |
| Dougherty | 1,770 | 0 | 148 |
| Clayton | 1,221 | +6 | 48 |
| Cherokee | 908 | +21 | 33 |
| Henry | 689 | +1 | 22 |
| Muscogee | 606 | +3 | 17 |
| Richmond | 595 | 0 | 22 |
| Douglas | 543 | +5 | 25 |
| Carroll | 525 | +7 | 24 |
| Habersham | 520 | 0 | 23 |
| Forsyth | 512 | 0 | 12 |
| Chatham | 501 | +1 | 24 |
| Bartow | 478 | 0 | 39 |
| Sumter | 475 | -1 | 44 |
| Colquitt | 467 | +2 | 14 |
| Bibb | 453 | +3 | 28 |
| Coweta | 416 | +1 | 9 |
| Mitchell | 409 | +1 | 32 |
| Houston | 366 | 0 | 17 |
| Whitfield | 366 | +21 | 7 |
| Unknown | 1,694 | | 1 |

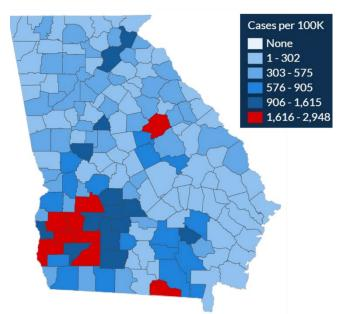
Based on patient county of residence when known *Change in cases from last report

Number in red indicates increase in cases

Cumulative Cases

| | Positives | Fatalities |
|---------|-----------|------------|
| Georgia | 46,986 | 2,042 |
| U.S. | 1,773,106 | 103,853 |
| World | 6,104,980 | 370,078 |

COVID-19 Confirmed Case Rate per 100,000 persons by County



*Current Confirmed COVID-19 Hospitalizations: 853

Hot Topic

Vaccines for Your Children

As communities reopen, it's essential for parents and doctors to work together to make sure children continue to be protected from deadly vaccine-preventable diseases.

On-time vaccination throughout childhood is vital because it helps provide immunity before children are exposed to potentially life-threatening diseases. Vaccines are tested to ensure that they are safe and effective for children to receive at the recommended ages.

Learn more at: https://bit.ly/2h9y4M7

| Fatality Statistics | | | | | |
|---------------------|---------------------|--|--|--|--|
| Average Age | 73.8 years old | | | | |
| Age Range | 17 to 90+ years old | | | | |
| Male | 1,066 | | | | |
| Female | 975 | | | | |
| Unknown | 1 | | | | |

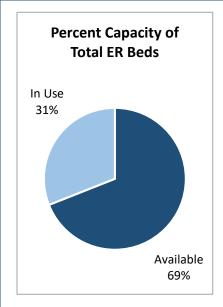
References

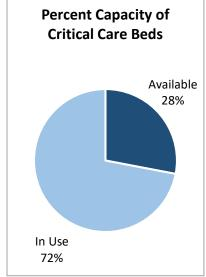
www.DolNeedaCOVID19Test.com www.dph.georgia.gov www.gema.ga.gov www.cdc.gov www.coronavirus.gov

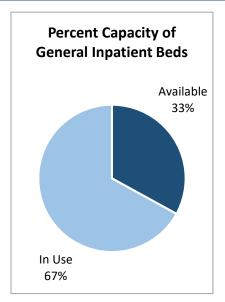
COVID-19 Hotline

^{***}Does not include persons under investigation for COVID-19

*** Pulled from DPH's 1:00 p.m. Status Report







| Adult Ventilator Statistics | | | | | | |
|-----------------------------|--------------------|--|--|--|--|--|
| Capacity | 2,840 | | | | | |
| In Use | 862 (30%) | | | | | |
| Availability | 1,978 (70%) | | | | | |

| | ER Beds | | | Critical Care Beds | | | General Inpatient Beds | | |
|----------|---------|-------|-------|--------------------|-------|-------|------------------------|--------|-------|
| | Сар | Use | Avail | Сар | Use | Avail | Сар | Use | Avail |
| Region A | 133 | 32 | 101 | 47 | 30 | 17 | 464 | 159 | 305 |
| Region B | 185 | 21 | 164 | 147 | 93 | 54 | 741 | 516 | 225 |
| Region C | 210 | 54 | 156 | 174 | 89 | 85 | 815 | 629 | 186 |
| Region D | 1,007 | 399 | 608 | 1,197 | 889 | 308 | 4,826 | 3,189 | 1,637 |
| Region E | 142 | 35 | 107 | 70 | 60 | 10 | 633 | 429 | 204 |
| Region F | 304 | 85 | 219 | 230 | 201 | 29 | 1,495 | 1,103 | 392 |
| Region G | 231 | 76 | 155 | 182 | 114 | 68 | 1,291 | 885 | 406 |
| Region H | 90 | 16 | 74 | 40 | 37 | 3 | 264 | 134 | 130 |
| Region I | 142 | 47 | 95 | 107 | 93 | 14 | 777 | 449 | 328 |
| Region J | 301 | 105 | 201 | 204 | 174 | 30 | 1,014 | 722 | 292 |
| Region K | 161 | 38 | 123 | 171 | 78 | 93 | 758 | 440 | 318 |
| Region L | 107 | 19 | 88 | 76 | 53 | 23 | 497 | 284 | 213 |
| Region M | 84 | 21 | 63 | 60 | 32 | 28 | 325 | 210 | 115 |
| Region N | 251 | 92 | 159 | 208 | 164 | 44 | 1,243 | 928 | 315 |
| TOTALS | 3,348 | 1,040 | 2,313 | 2,913 | 2,107 | 806 | 15,143 | 10,077 | 5,066 |

