

Published: March 20, 2020 3:29 pm

Most	Impa	cted	Counties

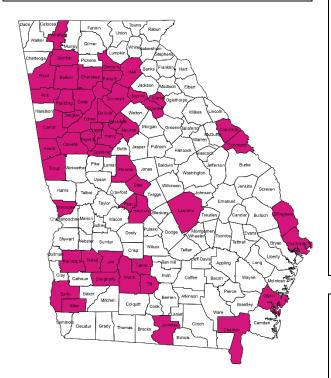
Most Impacted Counties			
Counties	Cases	*Change	Fatalities
Fulton	79	+13	2
Cobb	45	+8	1
Bartow	40	+14	0
Dougherty	38	+18	4
DeKalb	35	+13	0
Gwinnett	20	+8	0
Cherokee	13	-4	0
Fayette	10	+1	1
Clarke	9	+1	0
Clayton	9	+3	0
Lee	8	+5	0
Richmond	7	+5	0
Carroll	7	+7	0
Lowndes	6	0	0
Henry	6	+3	0
Floyd	6	0	2
Hall	5	0	0
Coweta	5	+2	0
Newton	4	+1	0
Paulding	3	0	0
Gordon	3	-1	0
Forsyth	3	0	0
Troup	2	0	0
Terrell	2	+2	0
Glynn	2	0	0
Worth	2	+2	0
Unknown	24		

Fatality numbers unavailable at the time of this report. Updated numbers will be reflected on tomorrow's report.

- * Change within the past 24 hours
- * Number in red indicates increase in cases

Changes in RED

Cumulative Cases Positives Fatalities Georgia 420 13 U.S. 14,631 210 World 266,082 11,153



COVID-19 cases positive counties: 50

Unknown counties have not yet been confirmed by DPH.

Situation Report # 005

Hot Topic

Relief Supplies Ordered

- 1. 1,450 Ventilators
- 2. 520,000 Surgical masks
- 3. 510,000 Pairs of surgical gloves
- 4. 295,000 Medical face shields
- 5. 260,000 Isolation gowns
- 6. 260,000 N95 masks
- 7. 25,000 Clean room bouffant (hair covers)
- 8. 25,000 Pairs of shoe covers
- 9. 25,000 Surgical gowns
- 10. 10,000 gallons of hand sanitizer from Old Fourth Distillery
- 11. 2,000 Tyvek suits
- 12. 1,000 Pairs of medical goggles
- 13. 13 Trailers for isolation site (with the 7 DPH bought we have 20 total)
- 14. 8 Tents for drive thru testing sites
- 15. 2 Aeroclave sanitizers These are used to disinfect and sanitize buildings the large unit can sanitize a high school gym in 15 minutes.
- 16. 1 Federal medical station

Reference

www.dph.georgia.gov www.gema.ga.gov www.cdc.gov www.coronavirus.gov www.gadoe.org

COVID-19 Hotline



Published: March 21, 2020 12:40 pm

Most Impacted Counties

Most Impacted Counties			
Counties	Cases	*Change	Fatalities
Fulton	92	+13	2
Bartow	56	+16	0
Cobb	49	+4	1
Dougherty	46	+8	6
DeKalb	37	+2	0
Gwinnett	23	+3	0
Cherokee	17	+4	0
Lee	14	+6	0
Clayton	11	+2	0
Clarke	10	+1	0
Fayette	9	-1	1
Richmond	9	+2	0
Floyd	8	+2	2
Carroll	7	0	0
Coweta	7	+2	0
Lowndes	7	+1	0
Hall	6	+1	0
Henry	6	0	0
Newton	4	0	0
Forsyth	3	0	0
Gordon	3	0	0
Paulding	3	0	0
Polk	3	+1	0
Troup	3	+1	0
Baldwin	2	+2	
Chatham	2	+1	0
Unknown	31	+7	

Fatality numbers unavailable at the time of this report. Updated numbers will be reflected on tomorrow's report.

- * Change within the past 24 hours
- * Number in red indicates increase in cases

Changes in RED

Cumulative Cases Positives Fatalities Georgia 507 14 U.S. 19,931 275 World 287,239 11,921



COVID-19 cases positive counties: 55

Unknown counties have not yet been confirmed by DPH.

Situation Report # 006

Hot Topic?

Relief Supplies Ordered

- 1. 1,450 Ventilators
- 2. 520,000 Surgical masks
- 3. 510,000 Pairs of surgical gloves
- 4. 295,000 Medical face shields
- 5. 260,000 Isolation gowns
- 6. 260,000 N95 masks
- 7. 25,000 Clean room bouffant (hair covers)
- 8. 25,000 Pairs of shoe covers
- 9. 25,000 Surgical gowns
- 10. 10,000 gallons of hand sanitizer from Old Fourth Distillery
- 11. 2,000 Tyvek suits
- 12. 1,000 Pairs of medical goggles
- 13. 13 Trailers for isolation site (with the 7 DPH bought we have 20 total)
- 14. 8 Tents for drive thru testing sites
- 15. 2 Aeroclave sanitizers These are used to disinfect and sanitize buildings the large unit can sanitize a high school gym in 15 minutes.
- 16. 1 Federal medical station

Reference

www.dph.georgia.gov www.gema.ga.gov www.cdc.gov www.coronavirus.gov www.gadoe.org

COVID-19 Hotline

(844) 442-2681

COVID2019 SITREP-V4



Published:

Most Impacted Counties

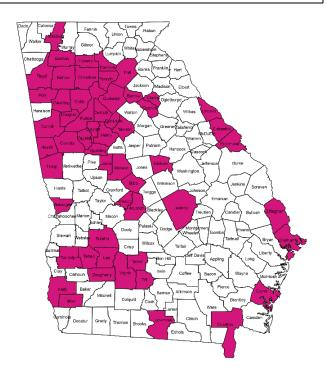
	i impacted		•
Counties	Cases	*Change	Fatalities
			·

*Change within the past 24 hours Number in red indicates increase in cases

Changes in RED

Cumulative Cases

	Positives	Fatalities
Georgia		
U.S.		
World		



COVID-19 cases positive counties:

*Based on patient county of residence when known

Situation Report #

Hot Topic

Access for Deaf and Hard of Hearing

GEMA/HS is working closely with the group All Hands On to provide critical information to the Deaf and Hard of Hearing Community in Georgia. A team of American Sign Language interpreters is embedded at the State Operations Center and is producing informational videos regarding COVID-19 in ASL that are broadcast across our social media platforms. They are also providing interpreting services for Governor's press conferences. Presidential Executive Order 13166 - "Improving Access to Services for Persons with Limited English Proficiency" requires meaningful access consistent with the fundamental mission of the agency. Georgia is in full compliance with this EO.

Fatality Statistics

Median age: 67

Median Age Range: **42-85 years**Sex: Male **11** Female **12**

Cases with pre-existing condition: 19 (3 unknown)

Reference

www.dph.georgia.gov www.gema.ga.gov www.cdc.gov www.coronavirus.gov

COVID-19 Hotline

(844) 442-2681

COVID2019 SITREP-V4



Published: March 23, 2020 1:01 pm

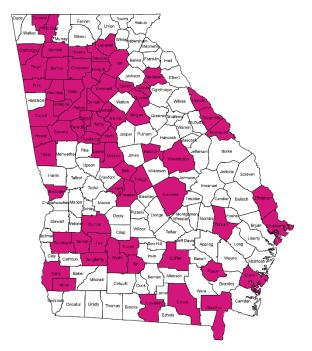
Most Impacted Counties			
Counties	Cases	*Change	Fatalities
Fulton	145	+37	2
Cobb	79	+18	5
DeKalb	75	+30	
Dougherty	64	+16	6
Bartow	61	+4	1
Gwinnett	34	+7	1
Carroll	21	+7	
Cherokee	20	+2	
Clayton	18	+5	1
Lee	16	0	
Clarke	14	+5	
Richmond	11	+1	
Fayette	10	+1	2
Floyd	10	+1	1
Hall	10	+1	
Coweta	9	+1	2
Henry	9	+2	1
Lowndes	8	0	
Douglas	7	+3	
Forsyth	7	+3	
Gordon	5	+1	
Paulding	5	+1	
Chatham	4	0	
Glynn	4	+1	
Unknown	45	+7	

^{*} Change within the past 24 hours

Number in red indicates increase in cases

Changes in RED

Cumulative Cases				
Positives Fatalities				
Georgia	772	25		
U.S.	35,530	473		
World 354,677 15,436				



COVID-19 cases positive counties: 67

Situation Report # 008

Hot Topic

Why are reporting numbers different?

In order for DPH to report a COVID-19 case or death, the case must be confirmed by the department through testing or postmortem examination. It is a necessary step in ensuring that the information released is accurate. The biggest current lag in reporting is providers receiving results and reporting them to the state, as the state does not directly receive many of the test results. Any private provider who orders a test receives the results and then must report them to the Department of Public Health since COVID-19 is now a reportable disease.

Fatality Statistics

Median age: 69

Age Range: **42-85 years**Sex: Male **12** Female: **13**

Cases with pre-existing condition: 20 (4 unknown)

Reference

www.dph.georgia.gov www.gema.ga.gov www.cdc.gov www.coronavirus.gov www.gadoe.org

COVID-19 Hotline

^{*}Based on patient county of residence when known



Published: March 24, 2020 1:06 pm

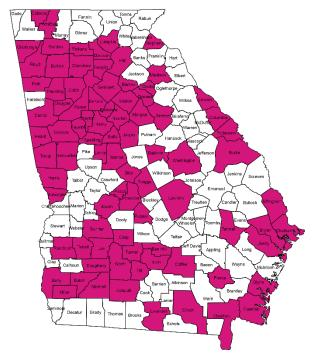
Most Impacted Counties			
Counties	Cases	*Change	Fatalities
Fulton	184	+39	4
DeKalb	94	+19	
Dougherty	90	+26	5
Cobb	86	+7	5
Bartow	75	+14	1
Gwinnett	45	+11	1
Cherokee	28	+8	
Carroll	26	+5	
Clayton	21	+3	1
Lee	20	+4	1
Clarke	16	+2	
Hall	14	+4	
Henry	13	+4	1
Fayette	12	+2	2
Douglas	11	+4	
Floyd	11	+1	1
Lowndes	11	+3	
Richmond	11	0	
Coweta	10	+1	2
Forsyth	8	+1	1
Polk	8	+4	
Chatham	7	+3	
Gordon	7	+2	1
Rockdale	7	+3	
Unknown	81	+36	

^{*} Change within the past 24 hours

Number in red indicates increase in cases

Changes in RED

Cumulative Cases				
Positives Fatalities				
Georgia	1,026	32		
U.S. 46,805 593				
World	398,107	17,454		



COVID-19 cases positive counties: 85

*Based on patient county of residence when known

Situation Report # 009

Hot Topic

Suspension of Service Cutoff by Utility Companies

In response to the loss of jobs and income during the COVID-19 pandemic, a number of Georgia utility companies, (light, gas, water, phone, etc.) have suspended disconnecting service due to nonpayment. To see if this applies to your provider, you may download a listing of companies currently providing this service on our website, https://gema.georgia.gov/ under Coronavirus Information.

Fatality Statistics

Median age: 68

Age Range: **33-95 years**Sex: Male **18** Female: **14**

Cases with pre-existing condition: 24 (7 unknown)

Reference

www.dph.georgia.gov www.gema.ga.gov www.cdc.gov www.coronavirus.gov www.gadoe.org

COVID-19 Hotline



Published: March 25, 2020 12:57 pm

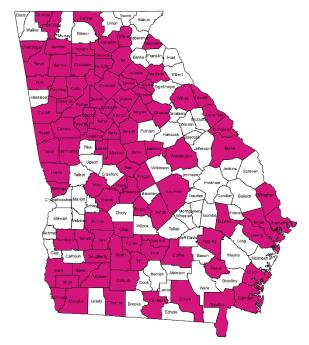
Most Impacted Counties			
Counties	Cases	*Change	Fatalities
Fulton	198	+14	4
DeKalb	116	+22	
Dougherty	109	+19	7
Cobb	101	+15	5
Bartow	78	+3	1
Gwinnett	48	+3	1
Cherokee	31	+3	
Carroll	27	+1	
Lee	25	+5	3
Clayton	22	+1	1
Clarke	19	+3	
Hall	19	+5	
Douglas	17	+6	1
Floyd	14	+3	1
Fayette	12	0	2
Henry	12	-1	1
Lowndes	11	0	
Coweta	10	0	2
Richmond	10	-1	
Forsyth	9	+1	1
Rockdale	9	+2	1
Gordon	8	+1	1
Polk	8	0	
Chatham	7	0	
Unknown	153	+72	

^{*} Change within the past 24 hours

Number in red indicates increase in cases

Changes in RED

Cumulative Cases					
Positives Fatalities					
Georgia 1,247 40					
U.S. 55,568 809					
World	World 441,187 19,784				



COVID-19 cases positive counties: 96

Hospitalized: 394

Situation Report # 010

Hot Topic

Quarantine vs Isolation

While you may have heard these terms used interchangeably, they mean very different things. Quarantine is what happens when a person is not sick, who has **NOT** tested positive for the virus, separates hin/herself by staying home or sheltering in place.

When a person has tested positive for COVID-19, whether they are well or sick, but do not need to be hospitalized, is placed in isolation, or should isolate from other household members and not go out into the public for any reason.

Fatality Statistics

Median age: 67

Age Range: 33-99 years

Sex: Male 23 Female: 17

Cases with pre-existing condition: 27

(12 unknown)

Reference

www.dph.georgia.gov www.gema.ga.gov www.cdc.gov www.coronavirus.gov www.gadoe.org

COVID-19 Hotline

^{*}Based on patient county of residence when known



Published: March 26, 2020 1:24 pm

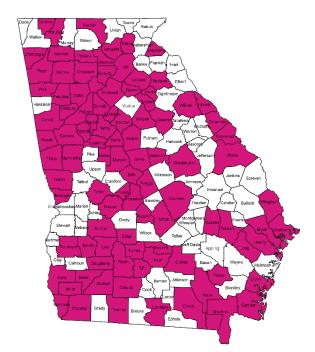
Most Impacted Counties			
Counties	Cases	*Change	Fatalities
Fulton	211	+13	7
Dougherty	156	+47	9
DeKalb	129	+13	1
Cobb	115	+14	5
Bartow	86	+8	1
Gwinnett	75	+27	1
Carroll	50	+23	
Cherokee	38	+7	
Clayton	32	+10	1
Lee	30	+5	3
Henry	25	+13	1
Clarke	24	+5	1
Hall	21	+2	
Douglas	18	+1	1
Floyd	16	+2	1
Forsyth	15	+6	1
Fayette	14	+2	2
Coweta	12	+2	2
Lowndes	12	+1	
Rockdale	12	+3	1
Spalding	11	+5	
Columbia	10	+4	
Mitchell	10	+6	
Newton	10	+3	
Unknown	166	+13	

^{*} Change within the past 24 hours

Number in red indicates increase in cases

Changes in RED

<u>Cumulative Cases</u>		
	Positives	Fatalities
Georgia	1,525	48
U.S.	69,684	1,049
World	495,086	22,295



COVID-19 cases positive counties: 97

Hospitalized: 473

Situation Report # 011

Hot Topic

Calling 911

In this era of COVID-19 pandemic, our Emergency Response Services, police, fire, and paramedic are having to respond to non emergencies. Do Not call 911 if you do not have a critical emergency. Businesses or individuals not adhering to social distancing nor shelter in place orders is NOT a critical emergency.

Some examples of critical emergency are:

- Heart Attacks
 - CrimesStrokes
- Car Accidents
- ShootingsFires
- Seizures
- Break-insDrownings

Fatality Statistics

Median age: 67

Age Range: 33-95 years
Sex: Male 25 Female: 23

Cases with pre-existing condition: 32

(15 unknown)

Reference

www.dph.georgia.gov www.gema.ga.gov www.cdc.gov www.coronavirus.gov www.gadoe.org

COVID-19 Hotline

^{*}Based on patient county of residence when known



Published: March 27, 2020 1:40 pm

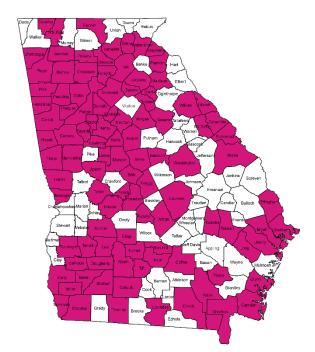
Mo	Most Impacted Counties			
Counties	Cases	*Change	Fatalities	
Fulton	307	+96	12	
Dougherty	193	+37	12	
DeKalb	181	+52	2	
Cobb	144	+29	5	
Gwinnett	102	+27	1	
Bartow	98	+12	1	
Carroll	55	+5		
Cherokee	46	+8		
Clayton	46	+14	1	
Henry	40	+15	1	
Lee	35	+5	5	
Clarke	32	+8	2	
Douglas	27	+9	1	
Hall	24	+3		
Floyd	20	+4	1	
Coweta	19	+7	2	
Fayette	19	+5	2	
Forsyth	19	+4	1	
Lowndes	16	+4	1	
Rockdale	16	+4	1	
Newton	15	+5		
Mitchell	14	+4		
Gordon	12	+3	1	
Paulding	12	+5		
Unknown	217	+51	2	

^{*} Change within the past 24 hours

Number in red indicates increase in cases

Changes in RED

<u>Cumulative Cases</u>		
	Positives	Fatalities
Georgia	2,001	64
U.S.	92,932	1,380
World	566,269	25,423



COVID-19 cases positive counties: 103

Hospitalized: 566

Situation Report # 012

Hot Topic

Working Together

GEMA/HS along with our state partners,
Department of Natural Resources (DNR), Georgia
Forestry Commission, Technical College System
of Georgia, Georgia National Guard, and many
others, are working together to collect and
distribute much needed medical resources to
combat COVID-19.

Trucks loaded with critical items are dispatched to medical facilities to ensure medical providers have what they need in our fight against COVID-19.

Fatality Statistics

Median age: 68

Age Range: **31-95 years**Sex: Male **31** Female: **31**

Cases with pre-existing condition: 44

(19 unknown)

Reference

www.dph.georgia.gov www.gema.ga.gov www.cdc.gov www.coronavirus.gov www.gadoe.org

COVID-19 Hotline

^{*}Based on patient county of residence when known



Published: March 28, 2020 4:08 pm

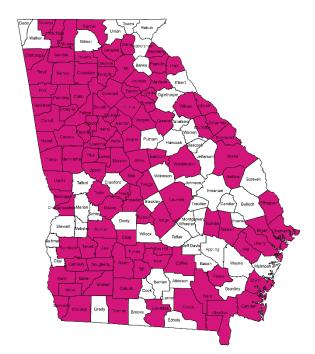
Me	Most Impacted Counties			
Counties	Cases	*Change	Fatalities	
Fulton	373	+66	12	
DeKalb	240	+59	2	
Dougherty	205	+12	13	
Cobb	181	+37	8	
Gwinnett	129	+27	1	
Bartow	116	+18	1	
Carroll	64	+9		
Clayton	57	+11	1	
Cherokee	52	+6	1	
Henry	50	+10	1	
Lee	37	+2	5	
Clarke	35	+3	2	
Douglas	35	+8	1	
Hall	31	+7		
Floyd	27	+7	1	
Fayette	25	+6	2	
Forsyth	21	+2	1	
Lowndes	20	+4	1	
Coweta	19	0	2	
Paulding	19	+7		
Rockdale	17	+1	1	
Chatham	15	+5		
Early	15	+5	1	
Newton	15	0		
Unknown	230	+13	2	

^{*} Change within the past 24 hours

Number in red indicates increase in cases

Changes in RED

<u>Cumulative Cases</u>		
	Positives	Fatalities
Georgia	2,366	69
U.S.	116,505	1,925
World	652,079	30,313



COVID-19 cases positive counties: 103

Hospitalized: 617

*Based on patient county of residence when known

Situation Report # 013

Hot Topic

Coronavirus Risk to Pets

CDC has not received any reports of pets or other animals becoming sick with COVID-19. Currently, in the United States, there is no evidence to suggest that any animals, including pets, livestock, or wildlife, might be a source of COVID-19 infection. However, because all animals can carry germs that may make people sick, it's always a good idea to practice healthy habits around pets and other animals.

- Wash your hands after handling animals, their food, waste, or supplies.
- Practice good pet hygiene and clean up after your pets properly.
- Take pets to the veterinarian regularly and ask if you have questions about your pet's health.

For more information, visit CDC's Healthy Pets, Healthy People website.

Fatality Statistics

Median age: 68

Age Range: 31-95 years Sex: Male 35 Female: 32

Reference

www.dph.georgia.gov www.gema.ga.gov www.cdc.gov

www.coronavirus.gov

www.gadoe.org

COVID-19 Hotline



Published: March 29, 2020 2:12 pm

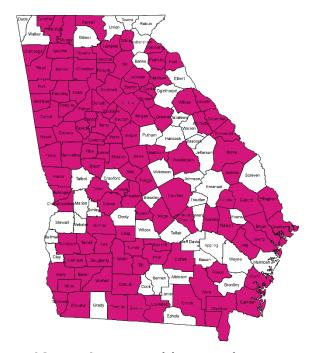
Me	Most Impacted Counties				
Counties	Counties Cases *Change Fatalities				
Fulton	407	34	12		
DeKalb	272	32	3		
Dougherty	239	34	17		
Cobb	222	41	9		
Gwinnett	143	14	1		
Bartow	119	3	1		
Carroll	64	0	0		
Clayton	59	2	1		
Cherokee	56	4	1		
Henry	55	5	1		
Lee	43	6	6		
Douglas	37	2	1		
Clarke	35	0	2		
Hall	32	1			
Floyd	27	0	2		
Fayette	26	1	3		
Forsyth	25	4	1		
Paulding	23	4			
Coweta	22	3	2		
Lowndes	20	0	1		
Rockdale	18	1	1		
Newton	17	2			
Early	16	1	1		
Chatham	15	0			
Unknown	262	32	2		

^{*} Change within the past 24 hours

Number in red indicates increase in cases

Changes in RED

<u>Cumulative Cases</u>			
Positives Fatalities			
Georgia	2,651	80	
U.S.	132,637	2,197	
World	704,095	32,137	



COVID-19 cases positive counties: 114

Hospitalized: 666

Situation Report # 014

Hot Topic

How to protect pets if you are sick

If you are sick with COVID-19 (either suspected or confirmed), you should restrict contact with pets and other animals, just like you would around other people. Although there have not been reports of pets or other animals becoming sick with COVID-19, it is still recommended that people sick with COVID-19 limit contact with animals until more information is known about the virus. When possible, have another member of your household care for your animals while you are sick. Avoid contact with your pet including, petting, snuggling, being kissed or licked, and sharing food. If you must care for your pet or be around animals while you are sick, wash your hands before and after you interact with them.

Fatality Statistics

Median age: 68

Age Range: **29-95 years**Sex: Male **43** Female: **36**

<u>Reference</u>

www.dph.georgia.gov www.gema.ga.gov www.cdc.gov

www.coronavirus.gov

www.gadoe.org

COVID-19 Hotline

(844) 442-2681

COVID2019 SITREP-V4

^{*}Based on patient county of residence when known



Published: March 30, 2020 4:50 pm

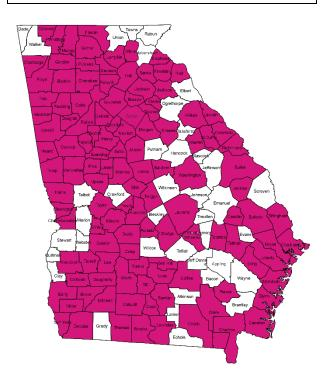
Me	Most Impacted Counties			
Counties	Cases	*Change	Fatalities	
Fulton	463	56	14	
DeKalb	281	9	3	
Dougherty	267	28	17	
Cobb	245	23	9	
Gwinnett	158	15	1	
Bartow	121	2	1	
Carroll	81	17	0	
Cherokee	61	5	1	
Clayton	61	2	1	
Henry	58	3	1	
Lee	44	1	6	
Clarke	41	6	5	
Douglas	39	2	1	
Hall	34	2		
Forsyth	33	8	1	
Fayette	32	5	3	
Coweta	28	6	2	
Floyd	28	1	2	
Paulding	24	1		
Lowndes	20	0	1	
Tift	19	6		
Newton	18	1		
Rockdale	18	0	1	
Chatham	16	1		
Unknown	175		0	

^{*} Change within the past 24 hours

Number in red indicates increase in cases

Changes in RED

Cumulative Cases Positives Fatalities Georgia 2,809 87 U.S. 153,246 2,828 World 766,336 36,873



COVID-19 cases positive counties: 121

Hospitalized: 707

Situation Report # 015

Hot Topic

Emotional Health

The outbreak of coronavirus disease 2019 (COVID-19) may be stressful for people. Fear and anxiety about a disease can be overwhelming and cause strong emotions in adults and children. Coping with stress will make you, the people you care about, and your community stronger.

Everyone reacts differently to stressful situations. How you respond to the outbreak can depend on your background, the things that make you different from other people, and the community you live in.

Learn more about taking care of your emotional health here:

https://emergency.cdc.gov/coping/selfcare.asp

Fatality Statistics

Median age: 68

Age Range: **29-95 years**Sex: Male **48** Female: **38**

Reference

www.dph.georgia.gov www.gema.ga.gov www.cdc.gov www.coronavirus.gov

www.coronavirus.gov

www.gadoe.org

COVID-19 Hotline

(844) 442-2681

COVID2019 SITREP-V4

^{*}Based on patient county of residence when known



Published: March 31, 2020 3:50 pm

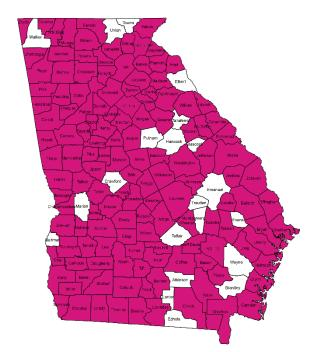
Me	Most Impacted Counties			
Counties	Cases	*Change	Fatalities	
Fulton	547	+84	17	
Dougherty	455	+188	18	
DeKalb	325	+44	3	
Cobb	272	+27	11	
Gwinnett	233	+75	2	
Bartow	129	+8	2	
Carroll	122	+41	1	
Clayton	96	+35	3	
Lee	85	+41	6	
Henry	76	+18	2	
Cherokee	74	+13	2	
Hall	65	+31	0	
Clarke	50	+9	5	
Douglas	48	+9	1	
Fayette	44	+12	4	
Forsyth	43	+10	1	
Coweta	40	+12	2	
Richmond	40	+23	0	
Terrell	39	+19	2	
Rockdale	34	+16	2	
Floyd	33	+5	2	
Sumter	32	+15	2	
Mitchell	31	+15	1	
Newton	29	+7	0	
Unknown	159		0	

^{*} Change within the past 24 hours

Number in red indicates increase in cases

Changes in RED

Cumulative Cases			
Positives Fatalities			
Georgia	3,817	108	
U.S. 177,452 3,440			
World 838,061 41,261			



COVID-19 cases positive counties: 139

Hospitalized: 818

Situation Report # 016

Hot Topic

Caring for Someone at Home with COVID-19

Most people who get sick with COVID-19 will have only mild illness and should recover at home. Care at home can help stop the spread of COVID-19. If you are caring for someone at home, monitor for emergency signs, prevent the spread of germs, treat symptoms, and carefully consider when to end home isolation.

If you develop emergency warning signs, get medical attention immediately. Emergency warning signs include*:

- Trouble breathing
- Persistent pain or pressure in the chest
- New confusion or inability to arouse
- Bluish lips or face

Fatality Statistics

Median age: 69

Age Range: **29-95 years**Sex: Male **60** Female: **48**

<u>Reference</u>

www.dph.georgia.gov www.gema.ga.gov www.cdc.gov www.coronavirus.gov www.gadoe.org

COVID-19 Hotline

^{*}Based on patient county of residence when known

^{*}This list is not all inclusive. Please consult your medical provider for any other symptoms that are severe or concerning.



Published: April 1, 2020 1:45 pm

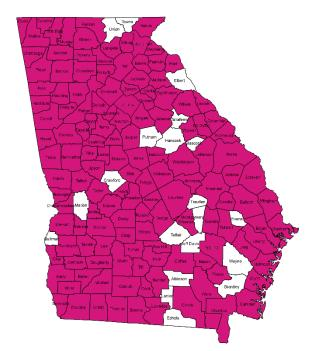
Me	Most Impacted Counties			
Counties	Cases	*Change	Fatalities	
Fulton	624	+77	19	
Dougherty	480	+25	27	
DeKalb	365	+40	4	
Cobb	293	+21	15	
Gwinnett	250	+17	4	
Bartow	144	+15	4	
Carroll	131	+9	1	
Clayton	122	+26	3	
Lee	94	+9	7	
Henry	90	+14	2	
Cherokee	83	+9	4	
Hall	69	+4	0	
Floyd	60	+27	2	
Douglas	55	+7	2	
Clarke	51	+1	5	
Fayette	48	+4	4	
Forsyth	48	+5	1	
Terrell	46	+7	2	
Rockdale	45	+11	2	
Coweta	42	+2	2	
Richmond	41	+1	0	
Mitchell	38	+7	1	
Sumter	37	+5	2	
Chatham	36	+11	2	
Unknown	516	+357	0	

^{*} Change within the past 24 hours

Number in red indicates increase in cases

Changes in RED

<u>Cumulative Cases</u>		
Positives Fatalities		
Georgia	4,638	139
U.S. 199,092 4,127		
World 905,279 45,371		



COVID-19 cases positive counties: 139

Hospitalized: 952

Situation Report # 017

Hot Topic

CDC's COVID-19 Apple App

Apple Inc., in partnership with the White House Coronavirus Task Force and the U.S. Department of Health and Human Services, including the Centers for Disease Control and Prevention (CDC), released an app and website that guides Americans through a series of questions about their health and exposure, to determine if they should seek care for COVID-19 symptoms.

The tool provides CDC recommendations on next steps including guidance on social distancing and self-isolating, how to closely monitor symptoms, recommendations on testing, and when to contact a medical provider.

Users can download the free app from Apple's App Store or access the tool online at **www.apple.com/covid19**. Everyone has a role to play as we work together to stop the spread of COVID-19.

Fatality Statistics

Median age: 71

Age Range: **29-95 years**Sex: Male **76** Female: **57**

Reference

www.dph.georgia.gov www.gema.ga.gov www.cdc.gov www.coronavirus.gov www.gadoe.org

COVID-19 Hotline

^{*}Based on patient county of residence when known



Published: April 2, 2020 3:30 pm

Most Impacted Counties				
Counties	Counties Cases *Change Fatalities			
Fulton	712	+88	22	
Dougherty	507	+27	29	
DeKalb	396	+31	6	
Cobb	329	+36	17	
Gwinnett	282	+32	6	
Clayton	148	+26	5	
Bartow	147	+3	4	
Carroll	133	+2	2	
Henry	108	+18	2	
Lee	100	+6	7	
Cherokee	92	+9	4	
Hall	72	+3	0	
Floyd	71	+11	2	
Douglas	60	+5	3	
Clarke	54	+3	7	
Rockdale	54	+9	2	
Fayette	52	+4	4	
Forsyth	51	+3	1	
Houston	47	+12	5	
Terrell	46	0	2	
Sumter	45	+8	3	
Chatham	44	+8	2	
Coweta	44	+2	2	
Early	41	+7	1	
Unknown	778	+262	1	

^{*} Change within the past 24 hours

Number in red indicates increase in cases

Changes in RED

<u>Cumulative Cases</u>		
Positives Fatalities		
Georgia	5,348	163
U.S. 234,462 5,607		
World	998,047	51,335



COVID-19 cases positive counties: 142

Hospitalized: 1,056

*Based on patient county of residence when known

Situation Report # 018

Hot Topic

Domestic Violence resources during COVID-19

People who are surviving violence in their relationships and families may be experiencing increased isolation and danger caused by social distancing measures during the Coronavirus pandemic. Survivors often have specific needs around safety, health and confidentiality. Remember that you are not alone and support remains available to you.

- The National Domestic Violence Hotline is 24/7, confidential and free: 1-800-799-7233 and through chat.
- The National Sexual Assault Hotline is 24/7, confidential and free: 800.656.HOPE (4673) and through chat.

Fatality Statistics

Median age: 73

Age Range: **29-96 years** Sex: Male **94** Female: **67**

Reference

www.dph.georgia.gov www.gema.ga.gov www.cdc.gov

www.coronavirus.gov www.gadoe.org

COVID-19 Hotline



Published: April 3, 2020 3:05 pm

Mo	Most Impacted Counties			
Counties	Cases	*Change	Fatalities	
Fulton	882	+170	23	
Dougherty	560	+53	30	
DeKalb	448	+52	8	
Cobb	381	+52	18	
Gwinnett	329	+47	8	
Clayton	195	+47	6	
Bartow	154	+7	3	
Carroll	143	+10	2	
Henry	125	+17	3	
Lee	115	+15	8	
Cherokee	104	+12	5	
Hall	79	+7	0	
Floyd	77	+6	2	
Douglas	71	+11	4	
Rockdale	63	+9	2	
Forsyth	60	+9	1	
Sumter	59	+14	3	
Chatham	58	+14	3	
Fayette	58	+6	4	
Clarke	57	+3	8	
Coweta	53	+9	2	
Houston	53	+6	5	
Richmond	50	+9	1	
Terrell	50	+4	2	
Unknown	507		4	

^{*} Change within the past 24 hours

Number in red indicates increase in cases

Changes in RED

Cumulative Cases			
Positives Fatalities			
Georgia 5,831 184			
U.S. 261,438 6,699			
World 1,076,017 58,004			



COVID-19 cases positive counties: 147

Hospitalized: 1,158

*Based on patient county of residence when known

Situation Report # 019

Hot Topic

Executive Order and Essential Businesses

Do I need a letter to prove that I can keep working?

You do not need a letter from your company or the government to prove that you fall into one of the exceptions for Essential Services, Necessary Travel, Critical Infrastructure, or Minimum Basic Operations businesses.

If you have questions about Critical Infrastructure, please contact the Department of Economic Development. You can email **covidcomments@georgia.org** for assistance or visit **georgia.org** for more information.

Fatality Statistics

Median age: 75

Age Range: 29-98 years

Sex: Male 111 Female: 72

Reference

www.dph.georgia.gov www.gema.ga.gov

www.cdc.gov

www.coronavirus.gov

www.gadoe.org

COVID-19 Hotline



Published: April 4, 2020 2:30 pm

Most Impacted Counties			
Counties	Cases	*Change	Fatalities
Fulton	941	+59	26
Dougherty	636	+76	30
DeKalb	500	+52	8
Cobb	428	+47	20
Gwinnett	364	+35	8
Clayton	224	+29	9
Bartow	160	+6	7
Henry	150	+25	3
Carroll	149	+6	2
Lee	128	+13	8
Cherokee	114	+10	5
Hall	84	+5	0
Douglas	80	+9	4
Sumter	80	+21	4
Floyd	79	+2	3
Rockdale	70	+7	2
Chatham	64	+6	3
Forsyth	63	+3	1
Early	62	+14	1
Fayette	62	+4	4
Clarke	60	+3	8
Coweta	58	+5	2
Houston	58	+5	5
Mitchell	52	+9	1
Unknown	245		4

^{*} Change within the past 24 hours

Number in red indicates increase in cases

Changes in RED

<u>Cumulative Cases</u>			
Positives Fatalities			
Georgia 6,160 201			
U.S. 290,606 8,098			
World 1,159,515 62,376			



COVID-19 cases positive counties: 147

Hospitalized: 1,239

*Based on patient county of residence when known

Situation Report # 020

Hot Topic

Shelter In Place Issues?

To report observations or complaints related to the Shelter In Place Order, contact **Your Local Sheriff's Department**.

Department of Public Safety Communications Centers:

- Troop A Cartersville 770-387-3702
- Troop B Gainesville 770-535-6922
- Troop C Atlanta 404-624-6077
- Troop D Newnan 770-254-7201
- Troop E Grovetown 706-210-2050
- Troop F Statesboro 912-688-6999
- Troop G Americus 229-931-7000
- Troop H Tifton 229-386-3333
- Troop I Brunswick 912-262-2380

Department of Natural Resources

800-241-4113

Fatality Statistics

Median age: 73

Age Range: 29-98 years
Sex: Male 121 Female: 79

Reference

www.dph.georgia.gov www.gema.ga.gov www.cdc.gov

www.coronavirus.gov www.gadoe.org

COVID-19 Hotline



Published: April 5, 2020 2:45 pm

Mo	Most Impacted Counties				
Counties	Counties Cases *Change Fatalities				
Fulton	962	21	27		
Dougherty	686	50	30		
DeKalb	543	43	9		
Cobb	456	28	23		
Gwinnett	408	44	7		
Clayton	238	14	9		
Henry	167	17	3		
Bartow	160	0	7		
Carroll	158	9	2		
Lee	136	8	8		
Cherokee	122	8	5		
Hall	117	33	0		
Douglas	86	6	5		
Chatham	83	19	3		
Sumter	83	3	4		
Floyd	81	2	3		
Rockdale	76	6	2		
Forsyth	72	9	1		
Coweta	67	9	2		
Fayette	67	5	4		
Early	64	2	1		
Clarke	62	2	8		
Houston	62	4	6		
Terrell	58	6	2		
Unknown	278		5		

^{*} Change within the past 24 hours

Number in red indicates increase in cases

Changes in RED

Cumulative Cases		
Positives Fatalities		
Georgia	6,647	211
U.S.	321,762	9,132
World	1,249,107	67,260



COVID-19 cases positive counties: 147

Hospitalized: 1,283

*Based on patient county of residence when known

Situation Report # 021

Hot Topic

Price Gouging

On March 14, Governor Kemp issued an Executive Order and declared a Public Health State of Emergency in the State of Georgia. He further ordered that during preparation, response and recovery activities for this Public Health Emergency, price gouging of goods and services necessary to support Public Health would be detrimental to the social and economic welfare of the citizens of this State. Accordingly, he enacted price gouging controls for the State of Georgia.

For more information, visit
http://consumer.ga.gov/form/price-gouging-form?fbclid=lwAR2jdtKj2p0blasI2OPQd-FI5VLQjQYNBFnRjI-WlcRruEsJshqbKOeTQE

Fatality Statistics

Median age: 73

Age Range: **29-98 years** Sex: Male **127** Female: **82**

Reference

www.dph.georgia.gov www.gema.ga.gov www.cdc.gov www.coronavirus.gov www.gadoe.org

COVID-19 Hotline



Published: April 6, 2020 2:15 pm

Most Impacted Counties					
Counties	Counties Cases *Change Fatalities				
Fulton	1027	65	28		
Dougherty	716	30	31		
DeKalb	579	36	10		
Cobb	515	59	25		
Gwinnett	443	35	10		
Clayton	244	6	9		
Bartow	179	19	7		
Henry	178	11	3		
Carroll	163	5	2		
Lee	147	11	9		
Cherokee	133	11	5		
Hall	131	14	0		
Chatham	104	21	3		
Douglas	102	16	5		
Sumter	87	4	4		
Floyd	84	3	3		
Forsyth	80	8	1		
Rockdale	80	4	2		
Coweta	76	9	2		
Early	76	12	1		
Fayette	74	7	4		
Clarke	69	7	8		
Terrell	65	7	3		
Houston	64	2	6		
Unknown	320		5		

^{*} Change within the past 24 hours

Number in red indicates increase in cases

Changes in RED

<u>Cumulative Cases</u>			
Positives Fatalities			
Georgia	7,314	229	
U.S.	347,003	9,683	
World 1,292,564 70,798			



COVID-19 cases positive counties: 152

Hospitalized: 1,332

*Based on patient county of residence when known

Situation Report # 022

Hot Topic

New guidance clarifies eligibility of faithbased organizations participating in the Paycheck Protection Program and Economic Injury Disaster Loan program.

The Small Business Administration issued guidance clarifying that all faith-based organizations impacted by Coronavirus are eligible to participate in the Paycheck Protection Program and the Economic Injury Disaster Loan program, without restrictions based on their religious identity or activities, to the extent they meet the eligibility criteria outlined in the CARES Act that was passed by Congress, signed into law by President Trump. For more information, visit https://www.sba.gov/about-sba/sba-newsroom/press-releases-media-advisories/sba-clarifies-eligibility-faith-based-organizations-participate-paycheck-protection-and-economic.

Fatality Statistics

Median age: 73

Age Range: **29-98 years** Sex: Male **140** Female: **88**

Reference

www.dph.georgia.gov www.gema.ga.gov www.cdc.gov www.coronavirus.gov www.gadoe.org

COVID-19 Hotline



Published: April 7, 2020 1:05 pm

Mo	Most Impacted Counties			
Counties	Cases	*Change	Fatalities	
Fulton	1,124	+97	36	
Dougherty	939	+223	52	
DeKalb	645	+66	11	
Cobb	550	+35	29	
Gwinnett	525	+82	10	
Clayton	266	+22	10	
Hall	196	+65	0	
Lee	195	+48	15	
Henry	194	+16	3	
Bartow	187	+8	11	
Carroll	177	+14	4	
Sumter	147	+60	6	
Cherokee	144	+11	5	
Chatham	117	+13	4	
Douglas	111	+9	5	
Forsyth	94	+14	1	
Early	92	+16	5	
Mitchell	90	+31	10	
Floyd	89	+5	3	
Terrell	87	+22	9	
Rockdale	85	+5	2	
Randolph	81	+55	4	
Coweta	79	+3	2	
Fayette	79	+5	4	
Unknown	489		7	

^{*} Change within the past 24 hours

Number in red indicates increase in cases

Changes in RED

<u>Cumulative Cases</u>		
Positives Fatalities		
Georgia	8,818	329
U.S.	378,289	11,830
World 1,381,014 78,269		



COVID-19 cases positive counties: 155

Hospitalized: 1,774

Situation Report # 023

Hot Topic

Georgia COVID-19 Emotional Support Line

The Georgia COVID-19 Emotional Support Line provides **24/7** free and confidential assistance to callers needing emotional support or resource information, as a result of the COVID-19 pandemic.

The Emotional Support Line is staffed by volunteers, including mental health professionals and others who have received training in crisis counseling.

Call **866.399.8938** for additional information.

Fatality Statistics

Median age: 73

Age Range: **29-100 years**Sex: Male **195** Female: **134**

Reference

www.dph.georgia.gov www.gema.ga.gov www.cdc.gov www.coronavirus.gov www.gadoe.org

COVID-19 Hotline

^{*}Based on patient county of residence when known



Published: April 8, 2020 1:15 pm

Me	Most Impacted Counties			
Counties	Cases	*Change	Fatalities	
Fulton	1240	116	41	
Dougherty	986	47	61	
DeKalb	706	61	11	
Cobb	588	38	29	
Gwinnett	565	40	15	
Clayton	293	27	11	
Hall	228	32	0	
Henry	215	21	3	
Lee	208	13	15	
Bartow	192	5	12	
Carroll	183	6	4	
Sumter	168	21	5	
Cherokee	151	7	6	
Chatham	125	8	4	
Douglas	122	11	5	
Mitchell	108	18	11	
Forsyth	99	5	2	
Early	98	6	5	
Floyd	93	4	3	
Terrell	93	6	9	
Houston	92	13	7	
Rockdale	86	1	2	
Fayette	85	6	4	
Randolph	82	1	3	
Unknown	857		6	

^{*} Change within the past 24 hours

Number in red indicates increase in cases

Changes in RED

<u>Cumulative Cases</u>			
Positives Fatalities			
Georgia 9,901 362			
U.S. 401,166 12,936			
World 1,452,378 83,615			



COVID-19 cases positive counties: 155

Hospitalized: 1,993

*Based on patient county of residence when known

Situation Report # 024

Hot Topic

Georgia Leaders Plan to Extend Public Health State of Emergency

Today, Governor Brian Kemp, Lieutenant Governor Geoff Duncan, and House Speaker David Ralston announced plans to extend Georgia's public health state of emergency through **May 13, 2020** in order to mitigate the spread of COVID-19.

Extending the public health state of emergency through May 13, 2020 will allow for the continual deployment of resources to communities in need, lend support to frontline medical providers, and prepare for potential patient surge in healthcare facilities.

Fatality Statistics

Median age: 74

Age Range: **29-100 years**Sex: Male **215** Female: **145**

Reference

www.dph.georgia.gov www.gema.ga.gov www.cdc.gov www.coronavirus.gov www.gadoe.org

COVID-19 Hotline



Published: April 9, 2020 12:50 pm

Mo	Most Impacted Counties			
Counties	Cases	*Change	Fatalities	
Fulton	1,276	+36	45	
Dougherty	1,020	+34	62	
DeKalb	742	+36	12	
Cobb	629	+41	29	
Gwinnett	603	+38	17	
Clayton	297	+4	11	
Hall	238	+10	0	
Henry	225	+10	3	
Lee	212	+4	14	
Bartow	196	+4	12	
Sumter	190	+22	5	
Carroll	183	+0	4	
Cherokee	159	+8	6	
Chatham	131	+6	4	
Douglas	127	+5	5	
Mitchell	116	+8	14	
Early	105	+7	5	
Forsyth	104	+5	2	
Houston	103	+11	7	
Floyd	99	+6	4	
Muscogee	98	+41	2	
Terrell	96	+3	9	
Randolph	91	+9	4	
Fayette	89	+4	3	
Unknown	1,020		8	

^{*} Change within the past 24 hours

Number in red indicates increase in cases

Changes in RED

<u>Cumulative Cases</u>				
Positives Fatalities				
Georgia	orgia 10,566 379			
U.S. 432,596 14,831				
World 1,506,936 90,057				



COVID-19 cases positive counties: 155

Hospitalized: 2,159

*Based on patient county of residence when known

Situation Report # 025

Hot Topic

Statewide Shelter in Place Extended

On April 8, 2020 at his press briefing, as well as the updated Public Health Executive Order, Governor Brian P. Kemp announced the extension of his Executive Order to Ensure a Safe & Healthy Georgia, also known as the **Statewide Shelter In Place**, through April 30, 2020.

All visitors and residents of the State of Georgia, except for those providing essential services, are required to shelter in place in their homes or places of residence and take every possible precaution to limit social interaction.

Fatality Statistics

Median age: 74

Age Range: **29-100 years**Sex: Male **226** Female: **153**

Reference

www.dph.georgia.gov www.gema.ga.gov www.cdc.gov www.coronavirus.gov www.gadoe.org

COVID-19 Hotline



Published: April 10, 2020 1:00 pm

Mo	Most Impacted Counties			
Counties	Cases	*Change	Fatalities	
Fulton	1,364	+88	48	
Dougherty	1,062	+42	67	
DeKalb	795	+53	13	
Cobb	662	+33	33	
Gwinnett	646	+43	17	
Clayton	310	+13	11	
Hall	250	+12	0	
Henry	242	+17	3	
Lee	222	+10	15	
Sumter	211	+21	9	
Bartow	207	+11	15	
Carroll	197	+14	5	
Cherokee	170	+11	7	
Douglas	142	+15	5	
Chatham	136	+5	5	
Mitchell	131	+15	13	
Muscogee	127	+29	3	
Forsyth	113	+9	2	
Houston	111	+8	7	
Early	105	0	5	
Terrell	100	+4	10	
Floyd	99	0	5	
Randolph	98	+7	5	
Richmond	95	+11	4	
Unknown	1,246		5	

^{*} Change within the past 24 hours

Number in red indicates increase in cases

Changes in RED

Cumulative Cases				
Positives Fatalities				
Georgia	Georgia 11,483 416			
U.S.	473,093	17,836		
World 1,631,310 98,401				



COVID-19 cases positive counties: 155

Hospitalized: 2,351

*Based on patient county of residence when known

Situation Report # 026

Hot Topic

Severe Weather Sheltering During the Current Pandemic

Severe weather is expected across Georgia over the weekend. The American Meteorological Society released guidance regarding sheltering during the COVID-19 pandemic since public tornado shelter options will be limited or non-existent.

You can find more information at the link below.

https://www.ametsoc.org/index.cfm/ams/abo ut-ams/ams-statements/statements-of-theams-in-force/tornado-sheltering-guidelinesduring-the-covid-19-pandemic/

Fatality Statistics

Median age: 74

Age Range: 27-100 years Sex: Male 248 Female: 168

Reference

www.dph.georgia.gov www.gema.ga.gov www.cdc.gov www.coronavirus.gov www.gadoe.org

COVID-19 Hotline



Published: April 11, 2020 1:20 pm

Most Impacted Counties			
Counties	Cases	*Change	Fatalities
Fulton	1,422	+58	50
Dougherty	1,076	+14	69
DeKalb	835	+40	13
Cobb	696	+34	33
Gwinnett	675	+29	18
Clayton	331	+21	11
Hall	275	+25	0
Henry	249	+7	3
Lee	234	+12	15
Sumter	222	+11	9
Bartow	209	+2	15
Carroll	201	+4	5
Cherokee	182	+12	7
Douglas	147	+5	5
Muscogee	144	+17	4
Chatham	142	+6	5
Richmond	138	+43	3
Mitchell	135	+4	13
Forsyth	121	+8	4
Houston	113	+2	7
Early	106	+1	6
Floyd	105	+6	5
Terrell	104	+4	10
Randolph	103	+5	5
Unknown	1,397		4

^{*} Change within the past 24 hours

Number in red indicates increase in cases

Changes in RED

Cumulative Cases			
Positives Fatalities			
Georgia 12,159 428			
U.S. 503,594 18,860			
World 1,724,736 104,938			



COVID-19 cases positive counties: 155

Hospitalized: 2,479

*Based on patient county of residence when known

Situation Report # 027

Hot Topic

Weighing Your Risk

With severe weather, you need to weigh the risks of the storms versus your risk of exposure. If you cannot take refuge in your home, discuss sheltering with neighbors, friends, or family. Hotels can also be an option.

If you need to shelter with family or neighbors, do your best to maintain distance and follow CDC guidance.

If your community has shelters, verify now which will be open and operating during the pandemic. https://www.cdc.gov/coronavirus/2019-ncov/prevent-getting-sick/prevention.html

Fatality Statistics

Median age: 74

Age Range: 22-100 years
Sex: Male 253 Female: 175

Reference

www.dph.georgia.gov www.gema.ga.gov www.cdc.gov www.coronavirus.gov www.gadoe.org

COVID-19 Hotline



Published: April 12, 2020 1:25 pm

Mo	Most Impacted Counties			
Counties	Cases	*Change	Fatalities	
Fulton	1,467	45	50	
Dougherty	1,154	78	72	
DeKalb	869	34	14	
Cobb	714	18	32	
Gwinnett	690	15	19	
Clayton	362	31	11	
Hall	279	4	0	
Henry	260	11	3	
Lee	239	5	15	
Sumter	227	5	9	
Bartow	212	3	15	
Carroll	204	3	5	
Cherokee	186	4	7	
Douglas	153	6	5	
Chatham	147	5	5	
Muscogee	146	2	4	
Richmond	140	2	3	
Mitchell	136	1	13	
Forsyth	130	9	5	
Early	121	15	6	
Houston	115	2	7	
Floyd	108	3	5	
Terrell	107	3	10	
Randolph	105	2	5	
Unknown	773		0	

^{*} Change within the past 24 hours

Number in red indicates increase in cases

Changes in RED

<u>Cumulative Cases</u>			
Positives Fatalities			
Georgia 12,452 433			
U.S. 530,830 20,614			
World	1,793,224	110,052	



COVID-19 cases positive counties: 157

Hospitalized: 2,505

Situation Report # 028

Hot Topic

Tornado Sheltering Guidelines during the COVID-19 Pandemic

Don't let the virus prevent you from seeking refuge from a tornado. If a public tornado shelter is your best available refuge from severe weather, take steps to ensure you follow CDC guidelines for physical distancing and disease prevention. If you cannot take refuge in your home, shelter with neighbors, friends or family. If your community has shelters, reach out to your local EMA to verify which will be open and operating during the pandemic. For more information, visit http://tiny.cc/qlnwmz

Fatality Statistics

Median age: 74

Age Range: 22-100 years
Sex: Male 255 Female: 178

Reference

www.dph.georgia.gov www.gema.ga.gov www.cdc.gov www.coronavirus.gov www.gadoe.org

COVID-19 Hotline

^{*}Based on patient county of residence when known



Published: April 13, 2020 1:20 pm

Me	Most Impacted Counties			
Counties	Cases	*Change	Fatalities	
Fulton	1,598	131	52	
Dougherty	1,217	63	77	
DeKalb	980	111	14	
Cobb	782	68	35	
Gwinnett	739	49	22	
Clayton	391	29	12	
Hall	292	13	0	
Henry	280	20	4	
Lee	253	14	15	
Sumter	245	18	9	
Bartow	216	4	16	
Carroll	214	10	5	
Cherokee	198	12	7	
Douglas	167	14	5	
Muscogee	161	15	4	
Chatham	152	5	5	
Mitchell	147	11	15	
Richmond	147	7	4	
Forsyth	138	8	5	
Houston	129	14	8	
Early	126	5	6	
Coweta	119	15	2	
Randolph	117	12	6	
Terrell	114	7	10	
Unknown	663		0	

^{*} Change within the past 24 hours

Number in red indicates increase in cases

Changes in RED

<u>Cumulative Cases</u>			
Positives Fatalities			
Georgia	13,315	464	
U.S.	558,526	22,146	
World	1,870,076	116,052	



COVID-19 cases positive counties: 157

Hospitalized: 2,589

*Based on patient county of residence when known

Situation Report # 029

Hot Topic

Sign-up for DPH COVID-19 Alerts

Given the recent COVID-19 pandemic the Georgia Department of Public Health is partnering with Georgia Poison Center and PunchAlert to provide you with the latest alerts, information and recommendations from local governmental officials. PunchAlert is free and allows you to receive instant updates for COVID-19.

Text one of the following phrases to 77297:

- COVIDGAGEN for General Public Messages (English)
- COVIDGAESP for General Public Messages (Spanish)

Fatality Statistics

Median age: 74

Age Range: 22-100 years Sex: Male 268 Female: 193

<u>Reference</u>

www.dph.georgia.gov www.gema.ga.gov www.cdc.gov www.coronavirus.gov www.gadoe.org

COVID-19 Hotline



Published: April 14, 2020 12:55 pm

Most Impacted Counties					
Counties	Cases	*Change	Fatalities		
Fulton	1,774	+176	57		
Dougherty	1,286	+69	78		
Dekalb	1,067	+87	15		
Cobb	874	+92	39		
Gwinnett	794	+55	26		
Clayton	427	+36	12		
Hall	339	+47	0		
Henry	302	+22	4		
Sumter	265	+20	11		
Lee	257	+4	15		
Carroll	230	+16	6		
Bartow	224	+8	17		
Cherokee	211	+13	7		
Douglas	184	+17	5		
Muscogee	172	+11	4		
Chatham	156	+4	5		
Richmond	156	+9	7		
Mitchell	151	+4	15		
Forsyth	148	+10	5		
Houston	136	+7	9		
Early	132	+6	6		
Terrell	129	+15	11		
Coweta	126	+7	2		
Randolph	126	+9	6		
Unknown	442		0		

^{*} Change within the past 24 hours

Number in red indicates increase in cases

Changes in RED

Cumulative Cases				
Positives Fatalities				
Georgia	14,223	501		
U.S.	584,073	23,709		
World	1,945,055	121,897		

Medical Facility Essential Elements

ER Bed 3,429 Capacity	ER Beds 837 In Use	ER Bed 2,592 Availability
Critical Care 2,898 Capacity	Critical Care 2,044 In Use	Critical Care 854 Availability
General Inpatient 14,242 Bed Capacity	General Inpatient 8,670 Beds In Use	General Inpatient 5,575 Bed Availability
Adult Ventilators 2,780 Capacity	Adult Ventilators 1,077 In Use	Adult Ventilators 1,703 Availability

COVID-19 cases positive counties: 157

Hospitalized: 2,769

Situation Report # 030

Hot Topic

Social Distancing During Storm Recovery

Georgia is known for its community spirit, and neighbors helping neighbors during disasters. As we recover from this weekend's severe storms, it's still important to practice social distancing.

If you're lending a hand to a neighbor, be aware of the number of people on the property and maintain at least six feet between people whenever possible. Wear a mask and be sure to wash your hands!

Fatality Statistics

Median age: 74

Age Range: **22-100 years**Sex: Male **286** Female: **215**

Reference

www.dph.georgia.gov www.gema.ga.gov www.cdc.gov www.coronavirus.gov www.gadoe.org

COVID-19 Hotline

^{*}Based on patient county of residence when known



Published: April 15, 2020 1:25 pm

Most Impacted Counties					
Counties	Cases	*Change	Fatalities		
Fulton	1844	+70	62		
Dougherty	1308	+22	83		
Dekalb	1191	+124	15		
Cobb	924	+50	43		
Gwinnett	852	+58	29		
Clayton	456	+29	13		
Hall	374	+35	1		
Henry	321	+19	5		
Sumter	273	+8	12		
Lee	264	+7	15		
Carroll	237	+7	6		
Bartow	235	+11	17		
Cherokee	225	+14	8		
Douglas	197	+13	6		
Muscogee	177	+5	4		
Mitchell	172	+21	20		
Richmond	168	+12	8		
Chatham	160	+4	5		
Forsyth	153	+5	5		
Houston	142	+6	9		
Early	141	+9	6		
Coweta	136	+10	3		
Terrell	135	+6	11		
Upson	135	+11	5		
Unknown	263		0		

^{*} Change within the past 24 hours

Number in red indicates increase in cases

Changes in RED

Cumulative Cases				
Positives Fatalities				
Georgia	14,987	552		
U.S.	610,774	26,119		
World	2,008,850	129,045		

Medical Facility Essential Elements

ER Bed 3,432 Capacity	ER Beds 804 In Use	ER Bed 2,628 Availability
Critical Care 2,950 Capacity	Critical Care 2,071 In Use	Critical Care 879 Availability
General Inpatient 14,409 Bed Capacity	General Inpatient 8,916 Beds In Use	General Inpatient 5,493 Bed Availability

COVID-19 cases positive counties: 157

Hospitalized: 2,922

Situation Report # 031

Hot Topic

DPH increases testing access

Effective immediately, all symptomatic individuals will be eligible for COVID-19 testing. Priority will be given to health care workers, first responders, law enforcement, long-term care facility residents and staff. Individuals can now be referred either by their health care provider or their local health department. Local health departments can be found on the DPH homepage at https://dph.georgia.gov/, under COVID-19 in Georgia.

Fatality Statistics

Median age: 73

Age Range: **22-100 years**Sex: Male **315** Female: **236**

Reference

www.dph.georgia.gov www.gema.ga.gov www.cdc.gov www.coronavirus.gov www.gadoe.org

COVID-19 Hotline

^{*}Based on patient county of residence when known



Published: April 16, 2020 1:25 pm

Most Impacted Counties					
Counties	Cases	*Change	Fatalities		
Fulton	1,929	+85	63		
Dougherty	1,338	+30	83		
Dekalb	1,247	+56	18		
Cobb	990	+66	47		
Gwinnett	896	+44	32		
Clayton	468	+12	13		
Hall	411	+37	5		
Henry	330	+9	5		
Sumter	277	+4	14		
Lee	265	+1	15		
Carroll	243	+6	7		
Cherokee	242	+17	8		
Bartow	237	+2	21		
Douglas	202	+5	6		
Muscogee	192	+15	4		
Richmond	189	+21	8		
Mitchell	183	+11	20		
Forsyth	162	+9	5		
Chatham	161	+1	5		
Houston	154	+12	9		
Early	146	+5	6		
Coweta	140	+4	3		
Upson	139	+4	5		
Terrell	137	+2	12		
Unknown	144		0		

^{*} Change within the past 24 hours

Number in red indicates increase in cases

Changes in RED

Cumulative Cases					
Positives Fatalities					
Georgia	15,669	587			
U.S.	640,291 31,59				
World	2,090,110	140,773			

Medical Facility Essential Elements

ER Bed 3,488 Capacity	ER Beds 799 In Use	ER Bed 2,689 Availability
Critical Care 2,985 Capacity	Critical Care 2,098 In Use	Critical Care 887 Availability
General Inpatient 14,255 Bed Capacity	General Inpatient 8,594 Beds In Use Previous: 8,783 Decrease: -189	General Inpatient 5,661 Bed Availability

COVID-19 cases positive counties: 157

Hospitalized: 3,108

Situation Report # 032

Hot Topic

Stress Awareness during COVID-19

The outbreak of COVID-19 has brought stress to many households. If you, or someone you care about, are feeling overwhelmed with emotions like sadness, depression, or anxiety, or feel like you want to harm yourself or others, then take action by doing the following:

- Call 911
- Disaster Distress Helpline call
 1-800-985-5990, or text TalkWithUs to
 66746

Fatality Statistics

Median age: 73

Age Range: 22-100 years
Sex: Male 335 Female: 252

Reference

www.dph.georgia.gov www.gema.ga.gov www.cdc.gov www.coronavirus.gov www.gadoe.org

COVID-19 Hotline

^{*}Based on patient county of residence when known



Published April 17, 2020 2:40 pm

Most Impacted Counties					
Counties	Cases	*Change	Fatalities		
Fulton	2,025	+96	73		
Dougherty	1,381	+43	91		
Dekalb	1,349	+102	23		
Cobb	1,072	+82	51		
Gwinnett	1,017	+121	36		
Hall	563	+152	6		
Clayton	491	+23	14		
Henry	344	+14	5		
Sumter	302	+25	14		
Lee	269	+4	15		
Cherokee	266	+24	8		
Carroll	260	+17	7		
Bartow	242	+5	22		
Richmond	238	+49	10		
Douglas	220	+18	6		
Muscogee	207	+15	4		
Mitchell	203	+20	22		
Bibb	188	+70	1		
Forsyth	184	+22	6		
Chatham	173	+12	5		
Houston	164	+10	10		
Early	163	+17	8		
Upson	162	+23	8		
Coweta	149	+9	3		
Unknown	255		0		

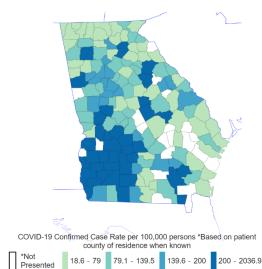
^{*} Change within the past 24 hours

Number in red indicates increase in cases

Changes in RED

<u>Cumulative Cases</u>				
	Positives	Fatalities		
Georgia	17,194	650		
U.S.	662,045	28,998		
World	2,204,511	149,378		

COVID-19 Confirmed Case Rate per 100,000 persons by County



Rate indicates the number of cases among Georgia residents per 100,000 population using 2019 Census data projections as the denominator. Rates for counties with fewer than 5 cases may not be accurate and are not presented in this report.

COVID-19 cases positive counties157

Hospitalized3,324

*Based on patient county of residence when known

Situation Report # 033

Hot Topic

DPH Testing Access

All symptomatic individuals will be eligible for COVID-19 testing. Priority will be given to health care workers, first responders, law enforcement, long-term care facility residents and staff.

Individuals can now be referred either by their health care provider or their local health department. Local health departments can be found on the DPH homepage athttps//dph.georgia.gov/, under COVID-19 in Georgia.

Fatality Statistics

Median age**75**Age Range**22-100 years**SexMale **362** Female **287**

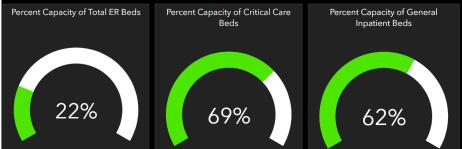
Reference

www.dph.georgia.gov www.gema.ga.gov www.cdc.gov www.coronavirus.gov www.gadoe.org

COVID-19 Hotline

RCH Regions

В M.



Medical Facility Essential Elements

	E	ER Beds Critical Care Beds Beds			Critical Care Beds		tient		
	Сар	Use	Avail	Сар	Use	Avail	Сар	Use	Avail
Region A	133	25	108	47	36	11	461	206	255
Region B	185	27	158	156	106	50	691	455	236
Region C	210	47	163	199	130	69	837	545	292
Region D	1,089	264	825	1,234	834	400	4,497	2,644	1,853
Region E	142	13	129	70	45	25	633	389	244
Region F	304	69	235	236	209	27	1,535	1,050	485
Region G	231	39	192	182	99	83	1,291	720	571
Region H	90	18	72	43	32	11	263	142	121
Region I	142	44	98	133	92	41	622	413	209
Region J	301	56	245	205	141	64	1,004	594	410
Region K	177	47	130	136	99	37	678	436	242
Region L	107	20	87	73	55	18	481	276	205
Region M	84	22	62	60	39	21	325	152	173
Region N	251	67	184	278	197	81	1,127	795	332

Cap – Capacity Use – In Use Avail - Availability



Published April 18, 2020 1:05 pm

Most Impacted Counties						
Counties	Cases	*Change	Fatalities			
Fulton	2,054	+29	74			
Dougherty	1,406	+25	91			
Dekalb	1,396	+47	24			
Cobb	1,100	+28	51			
Gwinnett	1,050	+33	36			
Hall	607	+44	6			
Clayton	505	+14	17			
Henry	353	+9	7			
Sumter	311	+9	14			
Cherokee	276	+10	8			
Lee	272	+3	15			
Carroll	270	+10	9			
Richmond	258	+20	10			
Bartow	246	+4	22			
Douglas	226	+6	6			
Mitchell	212	+9	23			
Muscogee	211	+4	4			
Bibb	192	+4	1			
Forsyth	188	+4	7			
Chatham	177	+4	5			
Upson	170	+8	8			
Early	165	+2	8			
Houston	164	0	10			
Coweta	156	+7	3			
Unknown	220		0			

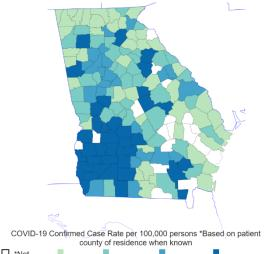
^{*} Change within the past 24 hours

Number in red indicates increase in cases

Changes in RED

<u>Cumulative Cases</u>						
Positives Fatalities						
Georgia	17,669	673				
U.S.	694,296	31,456				
World	2,284,018	156,901				

COVID-19 Confirmed Case Rate per 100,000 persons by County



Rate indicates the number of cases among Georgia residents per 100,000 population using 2019 Census data projections as the denominator. Rates for counties with fewer than 5 cases may not be accurate and are not presented

COVID-19 cases positive counties: 157

Hospitalized: 3,420

*Based on patient county of residence when known

Situation Report # 034

Hot Topic

DPH Testing Access

All symptomatic individuals will be eligible for COVID-19 testing. Priority will be given to health care workers, first responders, law enforcement, long-term care facility residents and staff.

Individuals can now be referred either by their health care provider or their local health department. Local health departments can be found on the DPH homepage at:

https//dph.georgia.gov/, under COVID-19 in Georgia.

Fatality Statistics

Median age: 75

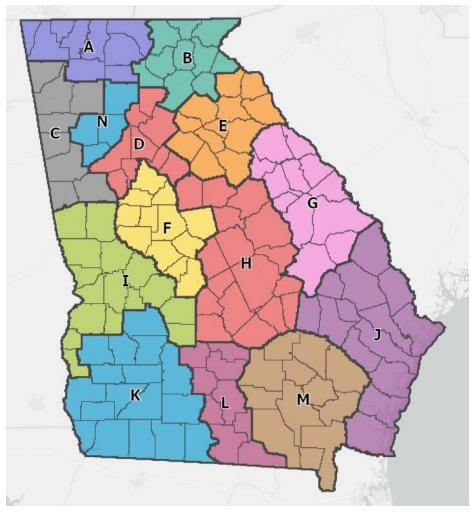
Age Range: 22-100 years Sex: Male 375 Female 297

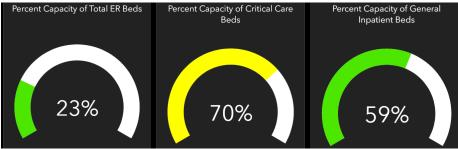
Reference

www.dph.georgia.gov www.gema.ga.gov www.cdc.gov www.coronavirus.gov www.gadoe.org

COVID-19 Hotline

RCH Regions





Medical Facility Essential Elements

	ER Beds			Critical Care Beds		General Inpatient Beds			
	Сар	Use	Avail	Сар	Use	Avail	Сар	Use	Avail
Region A	133	22	111	47	36	11	459	210	249
Region B	185	22	163	156	112	44	684	444	240
Region C	210	55	155	199	119	80	837	519	318
Region D	1,089	316	773	1,233	848	385	4,571	2,589	1,982
Region E	142	32	110	70	46	24	633	371	262
Region F	304	66	238	236	205	31	1,531	1,052	479
Region G	231	34	197	182	113	69	1,291	711	580
Region H	90	17	73	45	29	16	270	125	145
Region I	142	40	102	130	98	32	625	382	243
Region J	301	59	242	205	142	63	1,004	574	430
Region K	177	36	141	145	104	41	680	434	246
Region L	107	19	88	73	54	19	481	279	202
Region M	84	19	65	60	37	23	325	139	186
Region N	251	61	190	273	199	74	1,126	787	339

Cap – Capacity Use – In Use Avail - Availability



Published April 19, 2020 1:05 pm

Most Impacted Counties						
Counties	Cases	*Change	Fatalities			
Fulton	2110	56	75			
Dekalb	1452	56	24			
Dougherty	1422	16	94			
Cobb	1125	25	51			
Gwinnett	1099	49	38			
Hall	621	14	6			
Clayton	519	14	17			
Henry	367	14	7			
Sumter	332	21	14			
Cherokee	293	17	8			
Carroll	281	11	9			
Lee	272	0	15			
Richmond	264	6	10			
Bartow	248	2	22			
Douglas	230	4	6			
Muscogee	219	8	4			
Mitchell	213	1	23			
Forsyth	200	12	7			
Bibb	199	7	1			
Chatham	179	2	5			
Upson	170	0	8			
Early	169	4	8			
Houston	166	2	10			
Coweta	161	5	3			
Unknown	254		0			

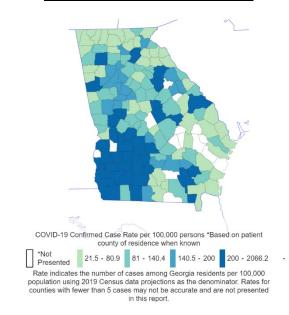
^{*} Change within the past 24 hours

Number in red indicates increase in cases

Changes in RED

<u>Cumulative Cases</u>						
	Positives	Fatalities				
Georgia	18,301	687				
U.S.	735,366	39,095				
World 2,356,475 162,070						

COVID-19 Confirmed Case Rate per 100,000 persons by County



COVID-19 cases positive counties: 157

Hospitalized: 3,464

*Based on patient county of residence when known

Situation Report # 035

Hot Topic

DPH Testing Access

All symptomatic individuals will be eligible for COVID-19 testing. Priority will be given to health care workers, first responders, law enforcement, long-term care facility residents and staff.

Individuals can now be referred either by their health care provider or their local health department. Local health departments can be found on the DPH homepage at: https//dph.georgia.gov/. under COVID-19 in

https://dph.georgia.gov/, under COVID-19 in Georgia.

Fatality Statistics

Median age: 75

Age Range: **22-101 years**Sex: Male **381** Female **305**

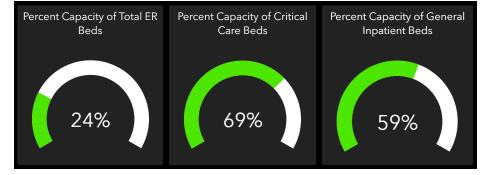
Reference

www.dph.georgia.gov www.gema.ga.gov www.cdc.gov www.coronavirus.gov www.gadoe.org

COVID-19 Hotline

RCH Regions

G K



Medical Facility Essential Elements

	ER Beds		Crit	Critical Care Beds			General Inpatient Beds		
	Сар	Use	Avail	Сар	Use	Avail	Сар	Use	Avail
Region A	133	19	114	47	38	9	459	208	251
Region B	185	72	113	156	95	61	692	410	282
Region C	210	36	174	199	120	79	837	523	314
Region D	1,089	306	783	1,234	814	420	4,549	2,580	1,969
Region E	142	24	118	70	50	20	633	361	272
Region F	304	62	242	225	201	24	1,491	1,019	472
Region G	231	67	164	182	120	62	1,291	651	640
Region H	90	22	68	45	33	12	270	116	154
Region I	142	39	103	130	99	31	625	383	242
Region J	301	45	256	205	155	50	1,004	572	432
Region K	177	32	145	146	98	48	685	442	243
Region L	107	14	93	73	53	20	481	266	215
Region M	84	20	64	60	33	27	325	154	171
Region N	251	60	191	273	193	80	1,126	800	326

Cap – Capacity Use – In Use Avail - Availability



Published April 20, 2020 1:20 pm

Most Impacted Counties						
Counties	Cases	*Change	Fatalities			
Fulton	2,174	64	78			
Dekalb	1,508	56	25			
Dougherty	1,436	14	97			
Cobb	1,174	49	54			
Gwinnett	1,164	65	42			
Hall	649	28	9			
Clayton	535	16	18			
Henry	380	13	8			
Sumter	332	0	16			
Cherokee	312	19	8			
Carroll	282	1	9			
Lee	273	1	16			
Richmond	273	9	10			
Bartow	250	2	22			
Douglas	239	9	6			
Muscogee	228	9	4			
Mitchell	206	7	23			
Forsyth	205	5	7			
Bibb	204	5	1			
Chatham	185	6	6			
Houston	178	12	10			
Upson	174	4	10			
Early	173	4	8			
Coweta	168	7	3			
Unknown	266		0			

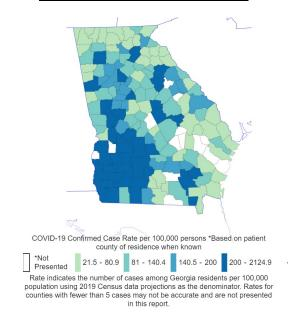
^{*} Change within the past 24 hours

Number in red indicates increase in cases

Changes in RED

<u>Cumulative Cases</u>						
Positives Fatalities						
Georgia	18,947	733				
U.S.	761,991	40,724				
World	2,432,092	166,794				

COVID-19 Confirmed Case Rate per 100,000 persons by County



COVID-19 cases positive counties: 157

Hospitalized: 3,550

*Based on patient county of residence when known

Situation Report # 036

Hot Topic

DPH Testing Access

All symptomatic individuals will be eligible for COVID-19 testing. Priority will be given to health care workers, first responders, law enforcement, long-term care facility residents and staff.

Individuals can now be referred either by their health care provider or their local health department. Local health departments can be found on the DPH homepage at:

https://dph.georgia.gov/, under COVID-19 in Georgia.

Fatality Statistics

Median age: 75

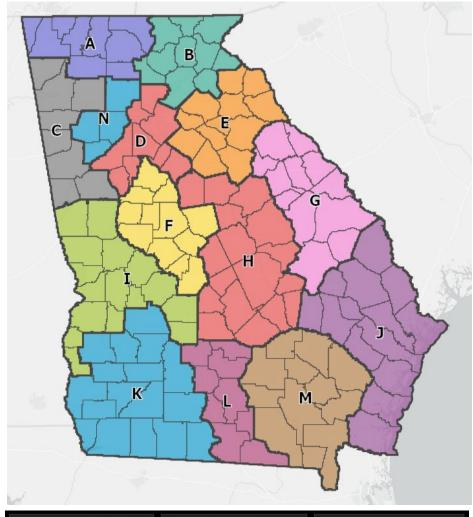
Age Range: 22-101 years Sex: Male 410 Female 323

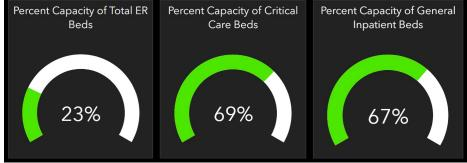
<u>Reference</u>

www.dph.georgia.gov www.gema.ga.gov www.cdc.gov www.coronavirus.gov www.gadoe.org

COVID-19 Hotline

RCH Regions





Medical Facility Essential Elements

	ER Beds		Crit	Critical Care Beds		General Inpatient Beds			
	Сар	Use	Avail	Сар	Use	Avail	Сар	Use	Avail
Region A	133	17	116	47	25	22	461	183	278
Region B	185	24	161	156	93	63	686	460	226
Region C	210	49	161	199	113	86	837	1,649	-812
Region D	1,089	324	765	1,233	830	403	4,551	2,523	2,028
Region E	142	22	120	70	49	21	633	377	256
Region F	304	72	232	228	221	7	1,491	1,069	422
Region G	231	45	186	182	112	70	1,291	675	616
Region H	90	15	75	45	30	15	270	124	146
Region I	142	40	102	130	92	38	625	386	239
Region J	301	45	256	204	148	56	1,004	592	412
Region K	177	33	144	152	100	52	714	445	269
Region L	107	19	88	73	50	23	481	253	228
Region M	84	19	65	60	29	31	325	164	161
Region N	251	80	171	272	199	73	1,096	810	286

Cap – Capacity

Use – In Use

Avail - Availability



Published April 21, 2020 1:25 pm

Most Impacted Counties						
Counties	Cases	*Change	Fatalities			
Fulton	2,208	+34	82			
Dekalb	1,534	+26	29			
Dougherty	1,446	+10	103			
Gwinnett	1,222	+58	42			
Cobb	1,215	+41	59			
Hall	720	+71	9			
Clayton	546	+11	20			
Henry	384	+4	11			
Sumter	333	+1	18			
Cherokee	322	+10	10			
Carroll	307	+25	11			
Richmond	295	+22	12			
Lee	277	+4	17			
Bartow	256	+6	24			
Douglas	244	+5	7			
Muscogee	234	+6	4			
Mitchell	214	+8	23			
Forsyth	213	+8	8			
Bibb	203	(1)	2			
Chatham	185	0	6			
Houston	185	+7	12			
Upson	179	+5	11			
Early	173	0	10			
Coweta	170	+2	4			
Unknown	470		0			

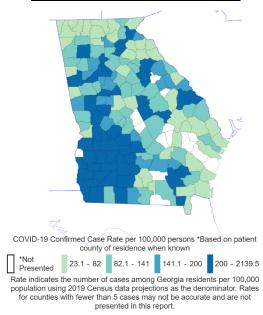
^{*} Change within the past 24 hours

Number in red indicates increase in cases

Changes in RED

<u>Cumulative Cases</u>					
Positives Fatalities					
Georgia	19,881	799			
U.S.	788,920	42,458			
World	2,501,156	171,810			

COVID-19 Confirmed Case Rate per 100,000 persons by County



COVID-19 cases positive counties: 157

Hospitalized: 3,779

*Based on patient county of residence when known

Situation Report # 037

Hot Topic

Virtual Screening for COVID-19

Free virtual screenings for COVID-19 are now available 24/7 through Augusta University Health's website or through the AU Health ExpressCare App.

Learn more at:

https://www.augustahealth.org/expresscare/covid-19-virtual-screening.

Fatality Statistics

Median age: 75

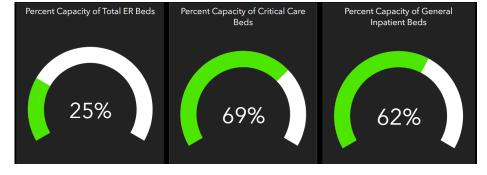
Age Range: **22-101 years**Sex: Male **434** Female **365**

Reference

www.dph.georgia.gov www.gema.ga.gov www.cdc.gov www.coronavirus.gov www.gadoe.org

COVID-19 Hotline

G K M.



Medical Facility Essential Elements

	ER Beds		Critical Care Beds		General Inpatient Beds				
	Сар	Use	Avail	Сар	Use	Avail	Сар	Use	Avail
Region A	133	27	106	47	25	22	461	186	275
Region B	185	26	159	156	97	59	694	491	203
Region C	210	42	168	191	117	74	837	553	284
Region D	1,089	328	761	1,234	829	402	4,757	2,711	2,046
Region E	142	31	111	70	48	22	632	383	249
Region F	304	68	236	228	200	28	1,494	1,098	396
Region G	231	55	176	182	115	67	1,291	724	567
Region H	90	24	66	45	35	10	265	136	129
Region I	142	42	100	133	103	30	636	425	211
Region J	301	62	239	204	147	57	1,004	629	375
Region K	177	43	134	147	98	49	701	447	254
Region L	107	25	82	73	55	18	481	260	221
Region M	84	19	65	60	33	27	325	184	141
Region N	251	73	178	277	200	77	1,167	844	323



Published April 22, 2020 1:25 pm

Most Impacted Counties					
Counties	Cases	*Change	Fatalities		
Fulton	2,222	+14	84		
Dekalb	1,587	+53	30		
Dougherty	1,468	+22	107		
Gwinnett	1,263	+41	46		
Cobb	1,259	+44	61		
Hall	778	+58	9		
Clayton	548	+2	21		
Henry	388	+4	10		
Sumter	341	+8	20		
Cherokee	331	+9	10		
Carroll	311	+4	11		
Richmond	309	+14	13		
Lee	292	+15	17		
Mitchell	278	+64	23		
Bartow	258	+2	27		
Douglas	253	+9	8		
Muscogee	237	+3	4		
Forsyth	223	+10	8		
Bibb	217	+14	4		
Chatham	193	+8	6		
Houston	188	+3	13		
Upson	186	+7	12		
Early	176	+3	12		
Coweta	168	(2)	4		
Unknown	667		0		

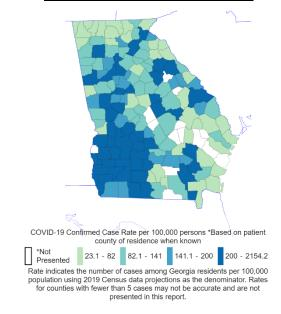
^{*} Change within the past 24 hours

Number in red indicates increase in cases

Changes in RED

Cumulative Cases				
	Positives	Fatalities		
Georgia	20,740	836		
U.S.	830,789	45,638		
World	2,603,147	180,784		

COVID-19 Confirmed Case Rate per 100,000 persons by County



COVID-19 cases positive counties: 157

Hospitalized: 3,959

*Based on patient county of residence when known

Situation Report # 038

Hot Topic

Expanded COVID-19 Testing

COVID-19 testing has expanded in Georgia, but you still need a referral. There are three ways to get one: You can be referred by your healthcare provider. You can also call your local Health Department for a referral. Augusta University Health provides 24/7 free virtual screenings on their website or on the AU Health ExpressCare app. You can learn more by visiting their website: https://www.augustahealth.org/ex.../covid-19-virtual-screening. All testing is free.

Fatality Statistics

Median age: **75**

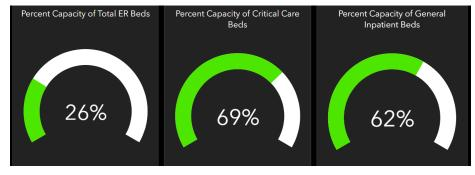
Age Range: **22-101 years**Sex: Male **457** Female **379**

Reference

www.dph.georgia.gov www.gema.ga.gov www.cdc.gov www.coronavirus.gov www.gadoe.org

COVID-19 Hotline

G K M.



Medical Facility Essential Elements

	ER Beds		Crit	ical Ca Beds	are	General Inpatient Beds			
	Сар	Use	Avail	Сар	Use	Avail	Сар	Use	Avail
Region A	133	28	105	47	31	16	461	182	279
Region B	185	41	144	156	98	58	666	475	191
Region C	210	55	155	191	116	75	837	553	284
Region D	1,089	352	737	1,235	838	397	4,682	2,784	1,898
Region E	142	30	112	70	43	27	630	390	240
Region F	304	73	231	230	194	36	1,496	1,104	392
Region G	231	46	185	182	108	74	1,291	768	523
Region H	90	21	69	45	35	10	270	157	113
Region I	142	44	98	133	104	29	753	437	316
Region J	301	56	245	204	139	65	1,004	636	368
Region K	161	33	128	149	91	58	745	456	289
Region L	107	16	91	73	56	17	481	268	213
Region M	84	21	63	60	40	20	325	202	123
Region N	251	68	183	280	217	63	1,301	890	411



Published April 23, 2020 1:25 pm

Most Impacted Counties					
Counties	Cases	*Change	Fatalities		
Fulton	2,308	+86	86		
Dekalb	1,639	+52	33		
Dougherty	1,479	+11	110		
Gwinnett	1,304	+41	46		
Cobb	1,284	+25	65		
Hall	932	+154	9		
Clayton	600	+52	21		
Henry	402	+14	10		
Cherokee	348	+17	10		
Sumter	344	+3	21		
Richmond	331	+22	14		
Carroll	305	(6)	11		
Lee	295	+3	18		
Mitchell	284	+6	23		
Douglas	262	+9	8		
Bartow	259	+1	27		
Muscogee	252	+15	4		
Forsyth	231	+8	8		
Bibb	227	+10	5		
Chatham	199	+6	6		
Houston	191	+3	13		
Upson	188	+2	14		
Early	186	+10	15		
Coweta	173	+5	4		
Unknown	536		1		

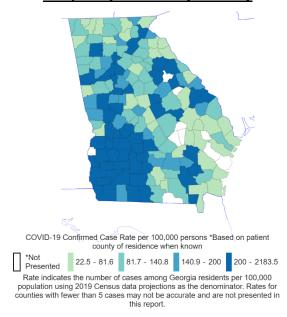
^{*} Change within the past 24 hours

Number in red indicates increase in cases

Changes in RED

Cumulative Cases				
	Positives	Fatalities		
Georgia	21,512	872		
U.S.	845,959	46,972		
World	2,665,122	186,131		

COVID-19 Confirmed Case Rate per 100,000 persons by County



COVID-19 cases positive counties: 157

Hospitalized: 4,069

*Based on patient county of residence when known

Situation Report # 039

Hot Topic

Walgreens to Open Drive-Thru Rapid COVID-19
Testing in Alpharetta

Governor Brian P. Kemp announced today that Walgreens will open a drive-thru rapid COVID-19 testing site at one of their locations in Alpharetta beginning Friday, April 24. Testing at this location is available by appointment only, and only to individuals who meet eligibility criteria established by the Centers for Disease Control and Prevention (CDC).

Fatality Statistics

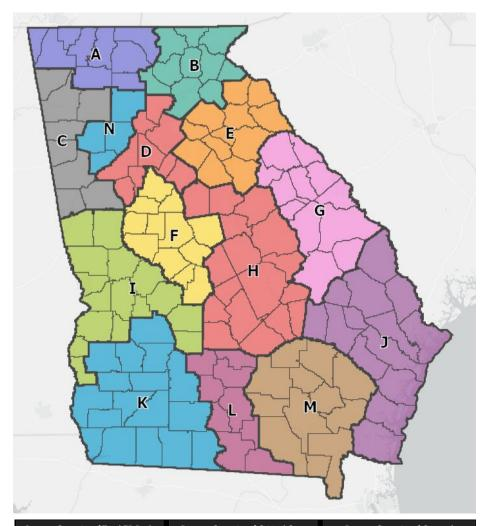
Median age: 75

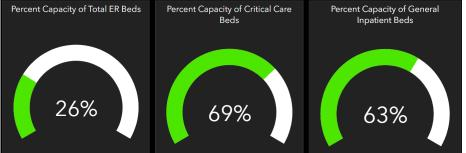
Age Range: **22-101 years**Sex: Male **478** Female **393**

Reference

www.dph.georgia.gov www.gema.ga.gov www.cdc.gov www.coronavirus.gov www.gadoe.org

COVID-19 Hotline





Medical Facility Essential Elements

	ER Beds		Crit	ical Ca Beds	are	Gen	eral Inpa Beds	tient	
	Сар	Use	Avail	Сар	Use	Avail	Сар	Use	Avail
Region A	133	22	111	47	31	16	461	172	289
Region B	185	108	77	156	119	37	696	514	182
Region C	210	62	148	191	113	78	837	552	285
Region D	1,089	305	784	1,217	817	400	4,598	2,679	1,919
Region E	142	21	121	70	44	26	633	413	220
Region F	304	63	241	230	206	24	1,490	1,113	377
Region G	231	48	183	182	112	70	1,291	789	502
Region H	90	18	72	45	39	6	270	160	110
Region I	142	47	95	126	104	22	776	459	317
Region J	301	72	229	204	139	65	1,004	633	371
Region K	161	25	136	147	88	59	743	461	282
Region L	107	18	89	73	49	24	481	267	214
Region M	84	14	70	60	40	20	325	185	140
Region N	251	62	189	288	205	83	1,152	882	270



Published April 24, 2020 2:45 pm

Most Impacted Counties						
Counties	Cases	*Change	Fatalities			
Fulton	2,468	+160	90			
Dekalb	1,709	+70	35			
Dougherty	1,487	+8	108			
Gwinnett	1,366	+62	46			
Cobb	1,343	+59	69			
Hall	984	+52	9			
Clayton	623	+23	21			
Henry	418	+16	10			
Cherokee	365	+17	10			
Richmond	344	+13	14			
Sumter	344	0	21			
Carroll	317	+12	11			
Lee	298	+3	19			
Mitchell	290	+6	24			
Douglas	274	+12	8			
Bartow	265	+6	28			
Muscogee	258	+6	4			
Forsyth	240	+9	8			
Bibb	236	+9	5			
Houston	203	+12	13			
Chatham	200	+1	6			
Upson	193	+5	14			
Early	184	(2)	15			
Coweta	182	+9	4			
Unknown	412		0			

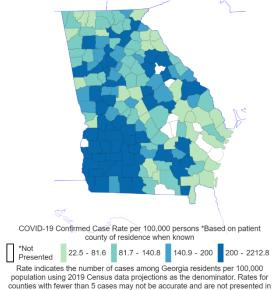
^{*} Change within the past 24 hours

Number in red indicates increase in cases

Changes in RED

<u>Cumulative Cases</u>				
	Positives	Fatalities		
Georgia	22,147	892		
U.S.	883,826	50,373		
World	2,766,611	194,456		

COVID-19 Confirmed Case Rate per 100,000 persons by County



COVID-19 cases positive counties: 157

Hospitalized: 4,221

*Based on patient county of residence when known

Situation Report # 040

Hot Topic

Walgreens to Open Drive-Thru Rapid **COVID-19 Testing in Alpharetta**

Governor Brian P. Kemp announced that Walgreens will open a drive-thru rapid COVID-19 testing site at one of their locations in Alpharetta beginning today, April 24, 2020.

Testing at this location is available by appointment only, and only to individuals who meet eligibility criteria established by the Centers for Disease Control and Prevention (CDC). The testing site will be open seven days a week, 9 AM to 5 PM.

Fatality Statistics

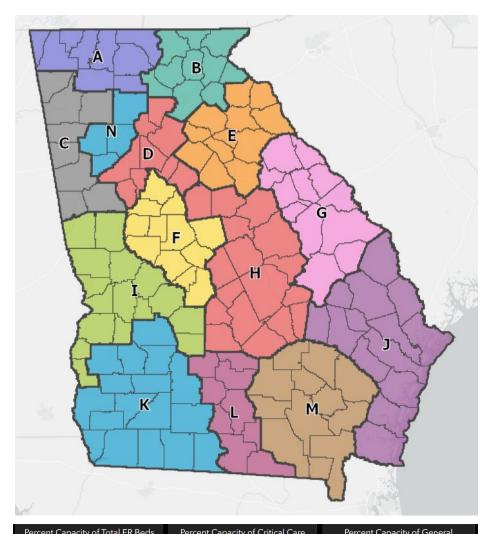
Median age: 75

Age Range: 22-101 years Sex: Male **486** Female **405**

Reference

www.dph.georgia.gov www.gema.ga.gov www.cdc.gov www.coronavirus.gov www.gadoe.org

COVID-19 Hotline



referr Capacity of Total Ex Beds	Beds	Inpatient Beds
25%	70%	62%

Medical Facility Essential Elements

	ER		Crit	Critical Care		General Inpatient			
	Beds		Beds			Beds			
	Сар	Use	Avail	Сар	Use	Avail	Сар	Use	Avail
Region A	133	19	114	47	27	20	461	171	290
Region B	185	35	150	156	102	54	701	465	236
Region C	210	56	154	191	103	88	837	571	266
Region D	1,089	336	753	1,219	842	377	4,581	2,699	1,882
Region E	142	27	115	70	46	24	633	418	215
Region F	304	72	232	230	200	30	1,489	1,120	369
Region G	231	61	170	182	122	60	1,291	743	548
Region H	90	12	78	45	36	9	269	143	126
Region I	142	41	101	124	99	25	776	450	326
Region J	301	43	258	204	137	67	1,004	612	392
Region K	161	30	131	135	90	45	720	451	269
Region L	107	22	85	73	47	26	481	275	206
Region M	84	12	72	60	43	17	325	165	160
Region N	251	77	174	283	208	75	1,159	886	273



Published April 25, 2020 1:15 pm

Most Impacted Counties						
Counties	Cases	*Change	Fatalities			
Fulton	2,509	+41	91			
Dekalb	1,734	+25	36			
Dougherty	1,467	(20)	108			
Gwinnett	1,421	+55	46			
Cobb	1,377	+34	73			
Hall	1,027	+43	9			
Clayton	632	+9	21			
Henry	424	+6	10			
Cherokee	371	+6	10			
Richmond	355	+11	14			
Sumter	349	+5	21			
Carroll	321	+4	11			
Lee	297	(1)	18			
Mitchell	288	(2)	25			
Douglas	276	+2	8			
Bartow	274	+9	28			
Muscogee	260	+2	4			
Bibb	244	+8	6			
Forsyth	244	+4	8			
Chatham	206	+6	6			
Houston	206	+3	13			
Upson	194	+1	14			
Early	188	+4	15			
Coweta	187	+5	4			
Unknown	441		0			

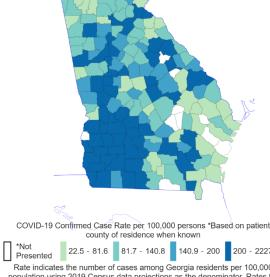
^{*} Change within the past 24 hours

Number in red indicates increase in cases

Changes in RED

<u>Cumulative Cases</u>							
Positives Fatalities							
Georgia	22,695	904					
U.S.	919,066	52,100					
World	2,858,489	199,874					

COVID-19 Confirmed Case Rate per 100,000 persons by County



Rate indicates the number of cases among Georgia residents per 100,000 population using 2019 Census data projections as the denominator. Rates for counties with fewer than 5 cases may not be accurate and are not presented in this report.

COVID-19 cases positive counties: 157

Hospitalized: 4,326

*Based on patient county of residence when known

Situation Report # 041

Hot Topic

Additional COVID-19 Testing Sites Online in Georgia

The Georgia Department of Public Health has released a list of all active specimen collection sites for COVID-19 testing in Georgia. The list contains 48 active testing sites across the state.

Visits to these sites are by **referral or appointment only**, and Georgians should contact their medical provider, local public health officials, or other contacts listed for information.

To see the specimen collection site list, visit: https://gov.georgia.gov/press-releases/2020-04-24/additional-covid-19-testing-sites-online-georgia.

Fatality Statistics

Median age: **75**

Age Range: **22-101 years**Sex: Male **489** Female **412**

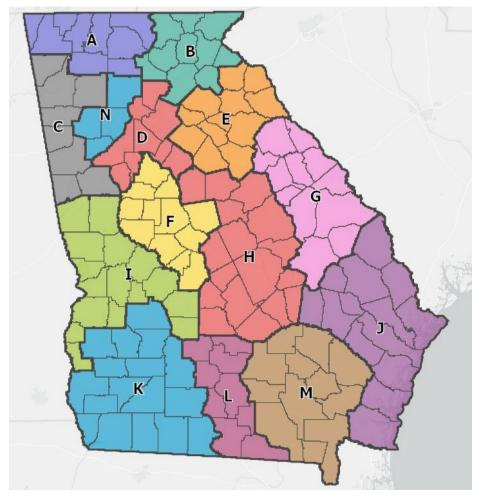
<u>Reference</u>

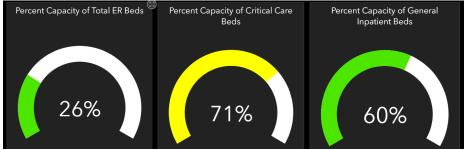
www.dph.georgia.gov www.gema.ga.gov www.cdc.gov www.coronavirus.gov www.gadoe.org

COVID-19 Hotline

(844) 442-2681

COVID2019 SITREP-V5





Medical Facility Essential Elements

	ER Beds		Critical Care Beds		General Inpatient Beds				
	Сар	Use	Avail	Сар	Use	Avail	Сар	Use	Avail
Region A	133	27	106	47	30	17	461	151	310
Region B	185	93	92	156	96	60	702	458	244
Region C	210	65	145	191	109	82	837	538	299
Region D	1,089	324	765	1,266	882	384	4,664	2,699	1,965
Region E	142	25	117	70	53	17	633	426	207
Region F	304	72	232	229	215	14	1,489	1,077	412
Region G	231	46	185	182	119	63	1,291	755	536
Region H	90	19	71	45	33	12	260	114	146
Region I	142	52	90	124	97	27	776	429	347
Region J	301	32	269	204	139	65	1,004	545	459
Region K	161	26	135	137	89	48	701	412	289
Region L	107	21	86	73	48	25	481	249	232
Region M	84	14	70	59	42	17	325	140	185
Region N	251	75	176	283	211	72	1,159	885	274



Published April 26, 2020 2:30 pm

Most Impacted Counties						
Counties	Cases	*Change	Fatalities			
Fulton	2,542	33	92			
Dekalb	1,798	64	36			
Gwinnett	1,495	74	46			
Dougherty	1,469	2	108			
Cobb	1,411	34	75			
Hall	1,033	6	11			
Clayton	641	9	21			
Henry	450	26	10			
Cherokee	374	3	10			
Richmond	356	1	14			
Sumter	355	6	21			
Carroll	325	4	11			
Lee	300	3	18			
Mitchell	290	2	26			
Bartow	285	11	28			
Douglas	276	0	8			
Muscogee	273	13	4			
Forsyth	252	8	8			
Bibb	248	4	6			
Houston	209	3	13			
Chatham	205	(1)	6			
Upson	197	3	14			
Early	196	8	15			
Spalding	189	20	8			
Unknown	620		0			

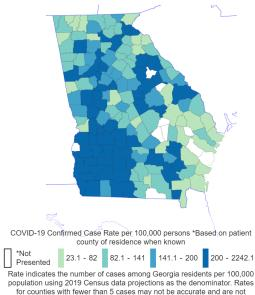
^{*} Change within the past 24 hours

Number in red indicates increase in cases

Changes in RED

<u>Cumulative Cases</u>							
Positives Fatalities							
Georgia	23,401	912					
U.S.	941,628	54,024					
World	2,920,660	203,670					

COVID-19 Confirmed Case Rate per 100,000 persons by County



presented in this report.

COVID-19 cases positive counties: 157

Hospitalized: 4,359

*Based on patient county of residence when known

Situation Report # 042

Hot Topic

Day of Prayer Service

Governor Brian P. Kemp, Lieutenant Governor Geoff Duncan, Speaker David Ralston and faith leaders from across Georgia will hold a Day of Prayer service in the rotunda of the Georgia State Capitol on April 27 at 10 a.m.

As the state continues to battle COVID-19, Kemp, Duncan, and Ralston are calling on all Georgians and members of the faith community around the state to participate by posting videos of their prayers on social media throughout the day.For more information, visit https://gov.georgia.gov/press-releases/2020-04-24/gov-kemp-lt-gov-duncan-speaker-ralston-faith-leaders-hold-day-prayer

Fatality Statistics

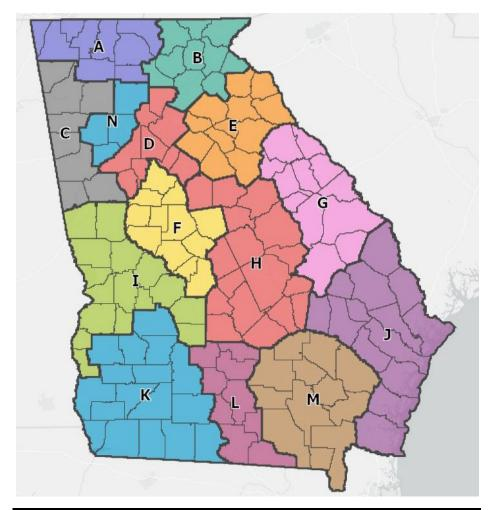
Median age: 75

Age Range: **22-101 years**Sex: Male **497** Female **415**

Reference

www.dph.georgia.gov www.gema.ga.gov www.cdc.gov www.coronavirus.gov www.gadoe.org

COVID-19 Hotline





Medical Facility Essential Elements

	ER Beds		Critical Care Beds		General Inpatient Beds				
	Сар	Use	Avail	Сар	Use	Avail	Сар	Use	Avail
Region A	133	20	113	47	38	9	461	128	333
Region B	185	33	152	156	81	75	702	451	251
Region C	210	54	156	191	109	82	837	529	308
Region D	1,089	352	737	1,266	843	423	4,808	2,845	1,963
Region E	142	36	106	70	44	26	633	422	211
Region F	304	76	228	228	205	23	1,489	1,026	463
Region G	231	70	161	182	103	79	1,291	742	549
Region H	90	17	73	45	32	13	260	142	118
Region I	142	54	88	124	99	25	776	389	387
Region J	301	56	254	204	141	63	1,004	539	465
Region K	161	31	130	139	90	49	701	436	265
Region L	107	12	95	73	52	21	481	254	227
Region M	84	16	68	60	42	18	325	153	172
Region N	251	79	172	283	204	79	1,159	873	286



Published April 27, 2020 2:00 pm

Most Impacted Counties										
Counties Cases *Change Fatalities										
Fulton	2,593	51	95							
DeKalb	1,821	23	36							
Gwinnett	1,520	25	50							
Dougherty	1,474	5	108							
Cobb	1,452	41	75							
Hall	1,039	6	11							
Clayton	643	2	21							
Henry	455	5	10							
Cherokee	376	2	10							
Richmond	369	13	14							
Sumter	361	6	23							
Carroll	329	4	12							
Lee	302	2	18							
Mitchell	293	3	26							
Bartow	288	3	28							
Douglas	281	5	10							
Muscogee	280	7	4							
Forsyth	260	8	8							
Bibb	252	4	7							
Houston	211	2	13							
Chatham	206	1	7							
Upson	200	3	15							
Early	199	3	15							
Spalding	192	3	8							
Unknown	633	13	1							

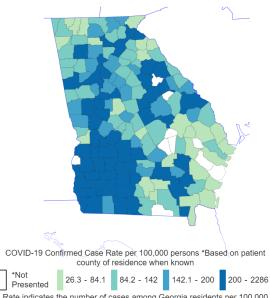
^{*} Change within the past 24 hours

Number in red indicates increase in cases

Changes in RED

<u>Cumulative Cases</u>							
Positives Fatalities							
Georgia	23,773	942					
U.S.	972,969	55,118					
World	3,002,303	208,131					

COVID-19 Confirmed Case Rate per 100,000 persons by County



Rate indicates the number of cases among Georgia residents per 100,000 population using 2019 Census data projections as the denominator. Rates for counties with fewer than 5 cases may not be accurate and are not presented in this report.

COVID-19 cases positive counties: 157

Hospitalized: 4,433

*Based on patient county of residence when known

Situation Report # 043

Hot Topic

Department of Public Health Antibody Testing

The Georgia Department of Public Health, Fulton County Board of Health and DeKalb County Board of Health are working with the CDC to learn more about the spread of COVID-19 in the community. From April 28 through May 4, teams will be visiting randomly selected homes in DeKalb and Fulton to ask residents questions about their health and collect blood samples for an antibody test. The antibody test can tell us whether a person might have had a past infection with the virus that causes COVID-19. The antibody test is not meant to diagnose whether a person has COVID-19 now. Participation is voluntary. For more information, visit https://dph.georgia.gov/covid-19-antibody-testing

Fatality Statistics

Median age: 75

Age Range: 22-101 years

Sex: Male 515 Female 426 (Unknown: 1)

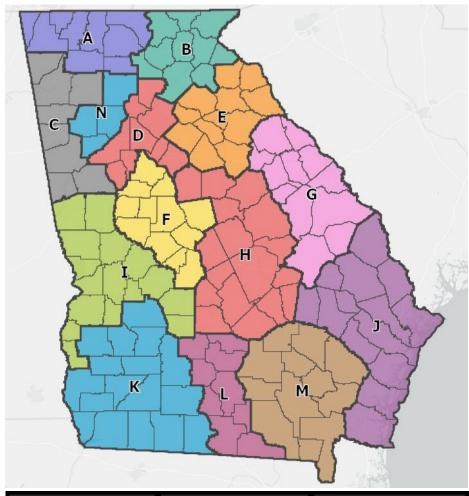
Reference

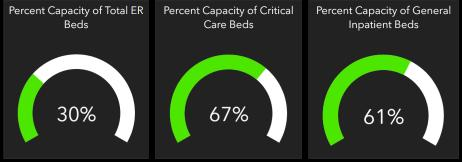
www.dph.georgia.gov www.gema.ga.gov www.cdc.gov www.coronavirus.gov www.gadoe.org

COVID-19 Hotline

(844) 442-2681

COVID2019 SITREP-V5





Medical Facility Essential Elements

	ER Beds		Critical Care Beds			General Inpatient Beds			
	Сар	Use	Avail	Сар	Use	Avail	Сар	Use	Avail
Region A	133	33	100	47	26	21	461	162	299
Region B	185	23	162	156	86	70	698	501	197
Region C	210	50	160	191	109	82	837	549	288
Region D	987	393	594	1,266	825	441	4,975	2,961	2,014
Region E	142	40	102	70	47	23	633	444	189
Region F	304	69	235	228	199	29	1,489	1,055	434
Region G	231	54	177	182	115	67	1,291	732	559
Region H	90	23	67	45	31	14	269	139	130
Region I	142	46	96	124	99	25	776	408	368
Region J	301	71	230	204	138	66	1,004	542	462
Region K	161	37	124	139	88	51	701	449	252
Region L	107	15	92	73	47	26	481	254	227
Region M	84	35	49	60	36	24	325	175	150
Region N	251	110	141	283	197	86	1,159	869	290



Published April 28, 2020 3:54 pm

M	Most Impacted Counties						
Counties	Cases	*Change	Fatalities				
Fulton	2,718	+125	108				
Dekalb	1,880	+59	43				
Gwinnett	1,584	+64	54				
Cobb	1,516	+64	81				
Dougherty	1,492	+18	117				
Hall	1,160	+121	15				
Clayton	663	+20	24				
Henry	481	+26	11				
Cherokee	439	+54	10				
Richmond	381	+12	15				
Sumter	369	+8	26				
Carroll	333	+4	13				
Lee	311	+9	19				
Bartow	299	+11	30				
Douglas	292	+11	11				
Mitchell	290	(3)	29				
Muscogee	291	+11	6				
Forsyth	282	+22	8				
Bibb	269	+17	8				
Houston	217	+6	13				
Chatham	211	+5	7				
Upson	206	+6	17				
Early	202	+3	15				
Baldwin	202	+21	6				
Unknown	611		1				

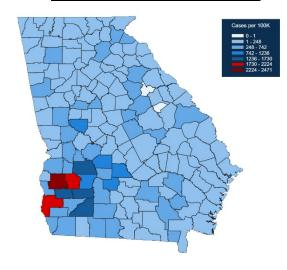
^{*} Change within the past 24 hours

Number in red indicates increase in cases

Changes in RED

Cumulative Cases							
Positives Fatalities							
Georgia	24,722	1,032					
U.S.	994,625	56,749					
World	3,074,948	213,273					

COVID-19 Confirmed Case Rate per 100,000 persons by County



COVID-19 cases positive counties: 157

Hospitalized: 4,857

Situation Report # 044

Hot Topic

Department of Public Health Antibody Testing

The Georgia Department of Public Health, Fulton County Board of Health and DeKalb County Board of Health are working with the CDC to learn more about the spread of COVID-19 in the community. From April 28 through May 4, teams will be visiting randomly selected homes in DeKalb and Fulton to ask residents questions about their health and collect blood samples for an antibody test. The antibody test can tell us whether a person might have had a past infection with the virus that causes COVID-19. The antibody test is not meant to diagnose whether a person has COVID-19 now. Participation is voluntary. For more information, visit https://dph.georgia.gov/covid-19-antibody-testing

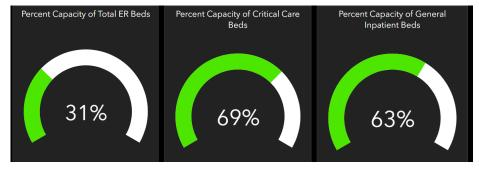
Reference

www.dph.georgia.gov www.gema.ga.gov www.cdc.gov www.coronavirus.gov www.gadoe.org

COVID-19 Hotline

^{*}Based on patient county of residence when known

G



Medical Facility Essential Elements

	ER Beds		Crit	Critical Care Beds		General Inpatient Beds			
	Сар	Use	Avail	Сар	Use	Avail	Сар	Use	Avail
Region A	133	31	102	47	33	14	461	163	298
Region B	185	73	112	156	100	56	701	426	275
Region C	210	40	170	191	114	77	837	566	271
Region D	991	382	609	1,266	824	442	4,817	3,094	1,723
Region E	142	30	112	70	60	10	633	401	232
Region F	304	81	223	228	198	30	1,489	1,077	412
Region G	231	64	167	182	117	65	1,291	764	527
Region H	90	21	69	45	32	13	260	146	114
Region I	142	50	92	123	92	31	776	424	352
Region J	301	63	238	204	153	51	1,004	565	439
Region K	161	35	126	154	98	56	724	469	255
Region L	107	14	93	73	49	24	481	266	215
Region M	84	28	56	60	40	20	325	171	154
Region N	251	112	139	283	202	81	1,159	885	274



Published April 29, 2020 3:50 pm

Most Impacted Counties							
Counties	Cases	*Change	Fatalities				
Fulton	2770	+52	110				
DeKalb	1925	+45	44				
Gwinnett	1690	+106	55				
Cobb	1563	+47	83				
Dougherty	1496	+4	119				
Hall	1233	+73	20				
Clayton	686	+23	25				
Henry	490	+9	12				
Cherokee	444	+5	11				
Richmond	388	+7	14				
Sumter	372	+3	28				
Carroll	345	+12	13				
Lee	313	+2	20				
Douglas	311	+19	11				
Bartow	307	+8	30				
Mitchell	304	+14	30				
Bibb	297	+28	8				
Muscogee	292	+1	7				
Forsyth	286	+4	9				
Chatham	221	+10	9				
Habersham	219	+22	7				
Houston	218	+1	13				
Early	210	+8	21				
Upson	210	+4	17				
Unknown	554		0				

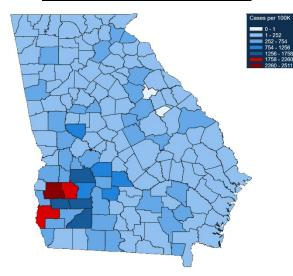
^{*} Change within the past 24 hours

Number in red indicates increase in cases

Changes in RED

Cumulative Cases						
Positives Fatalities						
Georgia	25,520	1,076				
U.S.	1,023,304	58,965				
World	3,157,459	219,611				

COVID-19 Confirmed Case Rate per 100,000 persons by County



COVID-19 cases positive counties: 157

Hospitalized: 5,025

Situation Report # 045

Hot Topic

Department of Public Health Antibody Testing

The Georgia Department of Public Health, Fulton County Board of Health and DeKalb County Board of Health are working with the CDC to learn more about the spread of COVID-19 in the community.

From April 28 through May 4, teams will be visiting randomly selected homes in DeKalb and Fulton to ask residents questions about their health and collect blood samples for an antibody test. The antibody test can tell us whether a person might have had a past infection with the virus that causes COVID-19. The antibody test is not meant to diagnose whether a person has COVID-19 now. Participation is voluntary.

For more information, visit https://dph.georgia.gov/covid-19-antibody-testing.

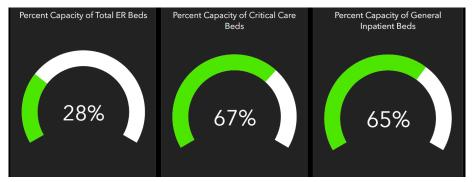
Reference

www.dph.georgia.gov www.gema.ga.gov www.cdc.gov www.coronavirus.gov www.gadoe.org

COVID-19 Hotline

^{*}Based on patient county of residence when known

G



Medical Facility Essential Elements

	ER Beds		Critical Care Beds			General Inpatient Beds			
	Сар	Use	Avail	Сар	Use	Avail	Сар	Use	Avail
Region A	133	25	108	47	35	12	461	163	298
Region B	185	98	87	156	80	76	706	461	245
Region C	210	56	154	191	76	115	837	585	252
Region D	991	379	612	1,266	830	436	4,830	3,213	1,617
Region E	142	31	111	70	58	12	633	403	230
Region F	304	87	217	228	184	44	1,489	1,119	370
Region G	231	37	194	182	131	51	1,291	835	456
Region H	90	16	74	40	31	9	260	153	107
Region I	142	40	102	124	94	30	776	439	337
Region J	301	46	255	204	157	47	1,004	575	429
Region K	161	25	136	152	98	54	704	441	263
Region L	107	19	88	73	51	22	481	286	195
Region M	84	10	74	60	41	19	325	176	149
Region N	251	76	175	290	212	78	1,159	910	249



Published April 30, 2020 1:25 pm

Most Impacted Counties							
Counties	Cases	*Change	Fatalities				
Fulton	2803	33	118				
DeKalb	1998	73	47				
Gwinnett	1768	78	55				
Cobb	1589	26	91				
Dougherty	1500	4	119				
Hall	1300	67	20				
Clayton	699	13	27				
Henry	501	11	12				
Cherokee	458	14	11				
Richmond	398	10	14				
Sumter	379	7	28				
Carroll	350	5	14				
Lee	315	2	20				
Douglas	311	0	11				
Bartow	310	3	30				
Mitchell	306	2	30				
Bibb	305	8	10				
Muscogee	302	10	7				
Forsyth	293	7	9				
Habersham	252	33	7				
Chatham	223	2	9				
Houston	220	2	13				
Upson	215	5	17				
Early	213	3	20				
Unknown	466		0				

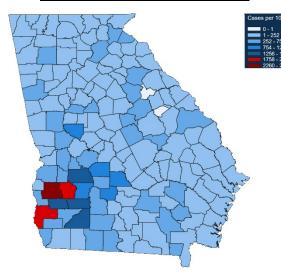
^{*} Change within the past 24 hours

Number in red indicates increase in cases

Changes in RED

<u>Cumulative Cases</u>							
Positives Fatalities							
Georgia	26,094	1,111					
U.S.	1,043,595	61,187					
World	3,224,079	228,908					

COVID-19 Confirmed Case Rate per 100,000 persons by County



COVID-19 cases positive counties: 157

Hospitalized: 5,129

Situation Report # 046

Hot Topic

Department of Public Health Antibody Testing

The Georgia Department of Public Health, Fulton County Board of Health and DeKalb County Board of Health are working with the CDC to learn more about the spread of COVID-19 in the community.

From April 28 through May 4, teams will be visiting randomly selected homes in DeKalb and Fulton to ask residents questions about their health and collect blood samples for an antibody test. The antibody test can tell us whether a person might have had a past infection with the virus that causes COVID-19. The antibody test is not meant to diagnose whether a person has COVID-19 now.

Participation is voluntary. For more information, visit https://dph.georgia.gov/covid-19-antibodytesting.

Fatality Statistics

Median age: 73

Age Range: 22-106 years

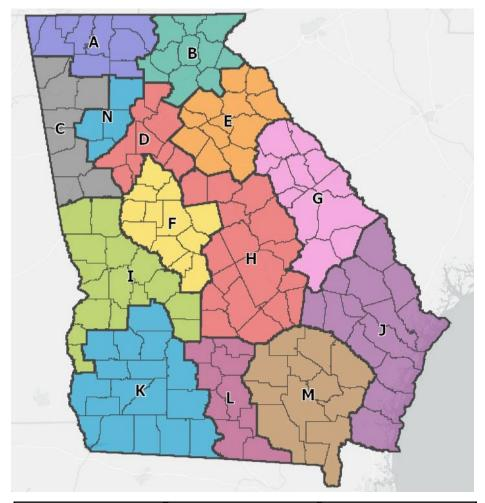
Sex: Male **592** Female **517** (2 unknown)

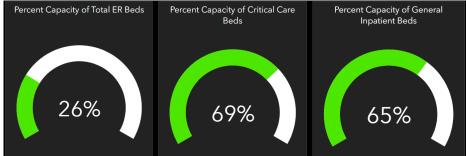
Reference

www.dph.georgia.gov www.gema.ga.gov www.cdc.gov www.coronavirus.gov www.gadoe.org

COVID-19 Hotline

^{*}Based on patient county of residence when known





Medical Facility Essential Elements

	ER Beds		Critical Care Beds			General Inpatient Beds			
	Сар	Use	Avail	Сар	Use	Avail	Сар	Use	Avail
Region A	133	32	101	47	30	17	461	168	293
Region B	185	29	156	156	88	68	702	480	222
Region C	210	50	160	191	94	97	837	569	268
Region D	991	384	607	1,265	836	429	4,801	3,104	1,697
Region E	142	27	115	70	58	12	633	449	184
Region F	304	70	234	228	198	30	1,495	1,135	366
Region G	231	38	193	182	132	50	1,291	864	427
Region H	90	13	77	40	37	3	252	144	108
Region I	142	29	113	120	90	30	776	454	322
Region J	301	50	251	204	157	47	1,004	613	391
Region K	161	25	136	163	107	56	765	445	320
Region L	107	16	91	73	54	19	481	288	193
Region M	84	10	74	60	39	21	325	169	156
Region N	251	87	164	267	205	62	1,156	873	283



Published May 1, 2020 1:09 pm

Most Impacted Counties							
Counties	Cases	*Change	Fatalities				
Fulton	2,850	+47	118				
Dekalb	2,051	+53	47				
Gwinnett	1,829	+61	57				
Cobb	1,664	+75	94				
Dougherty	1,523	+23	123				
Hall	1,379	+79	21				
Clayton	720	+21	33				
Henry	492	(9)	12				
Cherokee	477	+19	12				
Richmond	408	+10	15				
Sumter	381	+2	28				
Carroll	371	+21	14				
Douglas	324	+13	11				
Habersham	320	+68	8				
Lee	320	+5	20				
Bartow	318	+8	30				
Mitchell	314	+8	31				
Bibb	312	+7	11				
Muscogee	310	+8	7				
Forsyth	304	+11	9				
Chatham	229	+6	9				
Houston	225	+5	14				
Baldwin	223	+11	8				
Upson	217	+2	18				
Unknown	651		1				

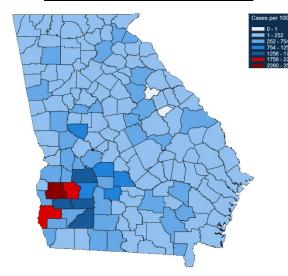
^{*} Change within the past 24 hours

Number in red indicates increase in cases

Changes in RED

Cumulative Cases						
Positives Fatalities						
Georgia	27,134	1,147				
U.S.	1,070,032	63,019				
World	3,276,373	233,998				

COVID-19 Confirmed Case Rate per 100,000 persons by County



COVID-19 cases positive counties: 157

COVID Hospitalization: 1,500

Situation Report # 047

Hot Topic

Department of Public Health Seeking Contact Tracers

The Georgia Department of Public Health (DPH) is seeking Contact Tracers to support the Department of Public Health and Local Boards of Health to perform COVID-19 contact tracing.

DPH will hire, train and supervise a team of community contact tracing staff across Georgia. The aim will be to call each person diagnosed with COVID-19, gather their contacts, and proceed to call every contact in Georgia. This will fortify efforts to control the pandemic in Georgia.

For more information and to apply, visit: https://www.governmentjobs.com/careers/georg iadph/jobs/2772139/georgia-contact-tracer-coronavirus-response?sort=PostingDate%7CDes cending&pagetype=jobOpportunitiesJobs.

Fatality Statistics

Median age: 75

Age Range: **22-106 years**Sex: Male **608** Female **539**

Reference

www. DoINeeda COVID 19 Test. com

www.dph.georgia.gov www.gema.ga.gov

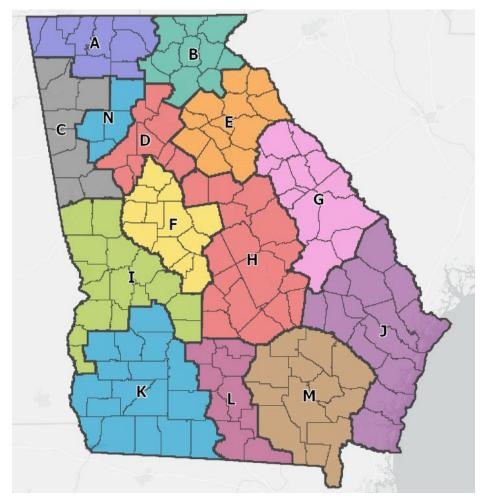
www.cdc.gov

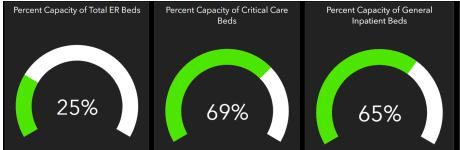
www.coronavirus.gov

www.gadoe.org

COVID-19 Hotline

^{*}Based on patient county of residence when known





Medical Facility Essential Elements

	ER Beds		Critical Care Beds			General Inpatient Beds			
	Сар	Use	Avail	Сар	Use	Avail	Сар	Use	Avail
Region A	133	27	106	47	26	21	461	171	290
Region B	185	25	160	156	92	64	706	473	233
Region C	210	47	163	191	102	89	837	573	264
Region D	991	377	614	1,256	852	404	4,642	2,913	1,729
Region E	142	22	120	70	51	19	633	460	173
Region F	304	64	240	230	188	42	1,495	1,126	369
Region G	231	53	178	182	123	59	1,291	871	420
Region H	90	18	72	40	31	9	264	153	111
Region I	142	47	95	120	96	24	764	437	327
Region J	301	60	241	204	145	59	1,004	665	339
Region K	161	28	133	161	97	64	778	427	351
Region L	107	13	94	74	60	14	481	306	175
Region M	84	6	78	60	33	27	325	185	140
Region N	251	59	192	274	227	47	1,163	887	276



Published May 2, 2020 1:05 pm

Most Impacted Counties							
Counties	Cases	*Change	Fatalities				
Fulton	2,924	+74	122				
Dekalb	2,133	+82	51				
Gwinnett	1,920	+91	58				
Cobb	1,749	+85	96				
Hall	1,637	+258	22				
Dougherty	1,534	+11	124				
Clayton	777	+57	33				
Henry	510	+18	13				
Cherokee	481	+4	13				
Richmond	413	+5	16				
Carroll	383	+12	14				
Sumter	383	+2	28				
Habersham	343	+23	8				
Douglas	336	+12	11				
Forsyth	329	+25	10				
Lee	327	+7	20				
Bartow	324	+6	31				
Muscogee	320	+10	7				
Mitchell	318	+4	31				
Bibb	317	+5	10				
Houston	237	+12	14				
Chatham	230	+1	9				
Baldwin	229	+6	8				
Upson	225	+8	18				
Unknown	651		0				

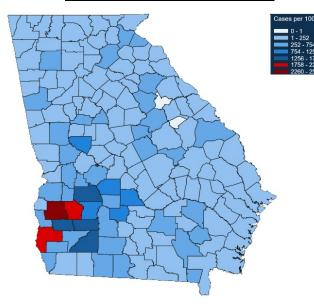
Based on patient county of residence when known

Number in red indicates increase in cases

Changes in RED

Cumulative Cases							
Positives Fatalities							
Georgia	28,215	1,172					
U.S.	1,115,848	65,244					
World	3,386,519	240,654					

COVID-19 Confirmed Case Rate per 100,000 persons by County



COVID-19 cases positive counties: 157

Situation Report # 048

Hot Topic

Georgia DPH Seeking Contact Tracers

The Georgia Department of Public Health (DPH) is seeking Contact Tracers to support the Department of Public Health and Local Boards of Health to perform COVID-19 contact tracing.

DPH will hire, train and supervise a team of community contact tracing staff across Georgia. The aim will be to call each person diagnosed with COVID-19, gather their contacts, and proceed to call every contact in Georgia. This will fortify efforts to control the pandemic in Georgia.

For more information and to apply, visit: https://www.governmentjobs.com/careers/georg iadph/jobs/2772139/georgia-contact-tracer-coronavirus-response?sort=PostingDate%7CDes cending&pagetype=jobOpportunitiesJobs.

Fatality Statistics

Median age: **75**

Age Range: **11 – 106 years**

Sex: Male 620 Female 551 (1 unknown)

<u>Reference</u>

www.DolNeedaCOVID19Test.com

www.dph.georgia.gov

www.gema.ga.gov

www.cdc.gov

www.coronavirus.gov

www.gadoe.org

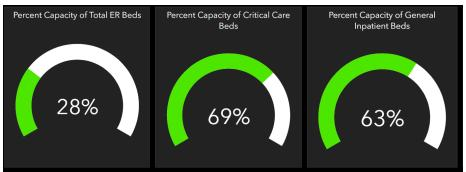
COVID-19 Hotline

^{*} Change within the past 24 hours

^{**}Current Confirmed COVID Hospitalization: 1,440

^{**}Does not include persons under investigation for COVID

G



Medical Facility Essential Elements

	ER Beds		Crit	ical Ca Beds	are	General Inpatient Beds			
	Сар	Use	Avail	Сар	Use	Avail	Сар	Use	Avail
Region A	133	23	110	47	24	23	461	167	294
Region B	185	28	157	156	98	58	706	435	271
Region C	210	48	162	191	110	81	837	564	273
Region D	991	398	593	1,249	848	401	4,643	2,824	1,819
Region E	142	33	109	70	58	12	633	449	184
Region F	304	92	212	228	192	36	1,491	1,146	351
Region G	231	40	191	182	107	75	1,291	824	467
Region H	90	15	75	37	33	4	254	138	116
Region I	142	50	92	112	85	27	764	447	317
Region J	301	48	253	204	140	64	1,004	638	366
Region K	161	39	122	163	98	65	778	505	273
Region L	107	28	79	74	63	11	481	265	216
Region M	84	13	71	60	37	23	325	166	159
Region N	251	76	175	265	216	49	1,151	839	312



Published May 3, 2020 2:45 pm

Most Impacted Counties						
Counties	Cases	*Change	Fatalities			
Fulton	2,973	49	122			
DeKalb	2,180	47	52			
Gwinnett	1,970	50	58			
Cobb	1,762	13	96			
Hall	1,695	58	22			
Dougherty	1,534	0	124			
Clayton	786	9	33			
Henry	517	7	13			
Cherokee	488	7	13			
Richmond	416	3	16			
Sumter	388	5	28			
Carroll	384	1	14			
Habersham	343	0	8			
Douglas	340	4	11			
Forsyth	332	3	10			
Lee	328	1	20			
Bartow	324	0	31			
Muscogee	323	3	7			
Bibb	321	4	11			
Mitchell	319	1	31			
Houston	237	0	14			
Chatham	233	3	9			
Baldwin	231	2	8			
Upson	228	3	19			
Unknown	681		0			

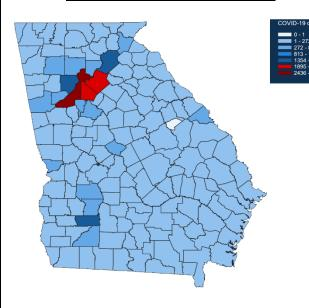
Based on patient county of residence when known

Number in red indicates increase in cases

Changes in RED

<u>Cumulative Cases</u>							
Positives Fatalities							
Georgia	28,602	1,177					
U.S.	1,138,690	66,570					
World	3,462,682	244,320					

COVID-19 Confirmed Case Rate per 100,000 persons by County



COVID-19 cases positive counties: 158

Situation Report # 049

Hot Topic

Department of Public Health Antibody Testing

The Georgia Department of Public Health, Fulton County Board of Health and DeKalb County Board of Health are working with the CDC to learn more about the spread of COVID-19 in the community. Tomorrow, May 4, will be the last day teams are visiting randomly selected homes in DeKalb and Fulton to ask residents questions about their health and collect blood samples for an antibody test. The antibody test is not meant to diagnose whether a person has COVID-19 now. Participation is voluntary.

For more information, visit https://dph.georgia.gov/covid-19-antibody-testing.

Fatality Statistics

Median age: **75**

Age Range: 22 – 106 years Sex: Male 624 Female 553

<u>Reference</u>

www. DoINeeda COVID 19 Test. com

www.dph.georgia.gov www.gema.ga.gov

www.cdc.gov

www.coronavirus.gov

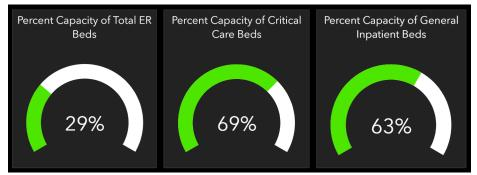
www.gadoe.org

COVID-19 Hotline

^{*} Change within the past 24 hours

^{**}Current Confirmed COVID Hospitalization: 1,410

^{**}Does not include persons under investigation for COVID



Medical Facility Essential Elements

	ER Beds		Crit	Critical Care Beds		General Inpatient Beds			
	Сар	Use	Avail	Сар	Use	Avail	Сар	Use	Avail
Region A	133	27	106	47	25	22	467	173	294
Region B	185	33	152	156	88	68	706	471	235
Region C	210	46	164	191	106	85	837	527	310
Region D	991	405	586	1,243	840	403	4,638	2,780	1,858
Region E	142	40	102	70	57	13	633	439	194
Region F	304	105	199	228	189	39	1,491	1,166	325
Region G	231	40	191	182	110	72	1,291	800	491
Region H	90	19	71	40	36	4	260	150	110
Region I	142	48	94	112	87	25	764	425	339
Region J	301	62	239	204	145	59	1,004	613	391
Region K	161	30	131	163	94	69	700	424	276
Region L	107	28	79	76	57	19	481	268	213
Region M	84	8	76	60	42	18	325	158	167
Region N	251	86	165	269	209	60	1,158	847	311



Published May 4, 2020 1:15 pm

Most Impacted Counties							
Counties	Cases	*Change	Fatalities				
Fulton	3,051	78	127				
DeKalb	2,245	65	57				
Gwinnett	2,039	69	60				
Cobb	1,818	56	98				
Hall	1,718	23	23				
Dougherty	1,545	11	125				
Clayton	802	16	33				
Henry	529	12	13				
Cherokee	500	12	13				
Richmond	422	6	16				
Carroll	389	5	15				
Sumter	389	1	28				
Habersham	349	6	9				
Douglas	342	2	11				
Forsyth	336	4	10				
Muscogee	336	13	7				
Bibb	334	13	12				
Bartow	328	4	31				
Lee	328	0	20				
Mitchell	319	0	31				
Houston	247	10	14				
Upson	242	14	19				
Chatham	241	8	9				
Baldwin	238	7	8				
Unknown	700		1				

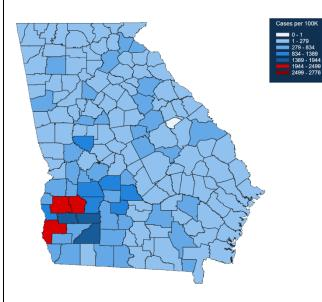
Based on patient county of residence when known

Number in red indicates increase in cases

Changes in RED

<u>Cumulative Cases</u>						
Positives Fatalities						
Georgia	29,177	1,211				
U.S.	1,161,805	67,798				
World	3,534,544	248,164				

COVID-19 Confirmed Case Rate per 100,000 persons by County



COVID-19 cases positive counties: 158

**Current Confirmed COVID Hospitalization: 1,377

*** Pulled from DPH's 12:25 p.m. Status Report

Situation Report # 050

Hot Topic

SBA to Make Economic Injury Disaster Loans Available to U.S. Agricultural Businesses Impacted by COVID-19 Pandemic

Agricultural businesses are now eligible for Small Business Administration's Economic Injury Disaster Loan and EIDL Advance programs. SBA's EIDL portal will reopen today as a result of funding authorized by Congress through the Paycheck Protection Program and Healthcare Enhancement Act. The legislation provides additional funding for farmers and ranchers and certain other agricultural businesses affected by the Coronavirus (COVID-19) pandemic.

For more information, visit

https://www.sba.gov/about-sba/sbanewsroom/press-releases-media-advisories/sbamake-economic-injury-disaster-loans-available-usagricultural-businesses-impacted-covid-19

Fatality Statistics

Median age: 75

Age Range: 22 – 106 years

Sex: Male 643 Female 567 (Unknown: 1)

<u>Reference</u>

www. DoINeeda COVID 19 Test. com

www.dph.georgia.gov

www.gema.ga.gov

www.cdc.gov

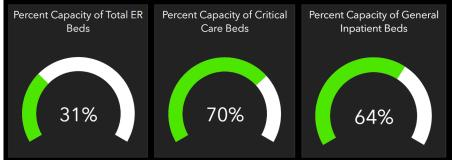
www.coronavirus.gov

www.gadoe.org

COVID-19 Hotline

^{*} Change within the past 24 hours

^{**}Does not include persons under investigation for COVID



Medical Facility Essential Elements

	ER Beds		Crit	Critical Care Beds		General Inpatient Beds			
	Сар	Use	Avail	Сар	Use	Avail	Сар	Use	Avail
Region A	133	33	100	47	27	20	467	195	272
Region B	185	47	138	156	92	64	704	417	287
Region C	210	60	150	191	109	82	837	528	309
Region D	979	406	573	1,236	838	298	4,786	2,941	1,845
Region E	142	29	113	70	58	12	633	447	186
Region F	304	102	202	230	193	37	1,491	1,128	363
Region G	231	60	171	182	108	74	1,291	817	474
Region H	90	13	77	39	36	3	270	160	110
Region I	142	57	85	105	87	18	764	434	330
Region J	301	73	228	204	169	35	1,004	664	340
Region K	161	33	128	163	97	66	702	438	264
Region L	107	17	90	74	57	17	481	290	191
Region M	84	25	59	60	36	24	325	179	146
Region N	251	79	172	271	210	61	1,170	848	322



Published May 5, 2020 2:15 pm

Most Impacted Counties						
Counties	Cases	*Change	Fatalities			
Fulton	3,084	+33	129			
DeKalb	2,260	+15	58			
Gwinnett	2,078	+39	76			
Cobb	1,866	+48	101			
Hall	1,818	+100	23			
Dougherty	1,547	+2	126			
Clayton	806	+4	32			
Henry	527	(2)	14			
Cherokee	513	+13	14			
Richmond	425	+3	15			
Sumter	391	+2	29			
Carroll	386	(3)	15			
Habersham	357	+8	9			
Douglas	352	+10	11			
Bibb	349	+15	12			
Bartow	348	+20	31			
Forsyth	346	+10	10			
Muscogee	334	(2)	8			
Lee	330	+2	21			
Mitchell	330	+11	33			
Houston	264	+17	14			
Chatham	257	+16	10			
Baldwin	243	+5	9			
Coweta	242	+29	4			
Unknown	704		3			

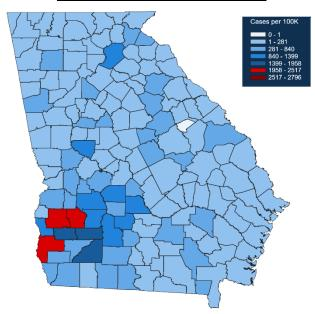
Based on patient county of residence when known

Number in red indicates increase in cases

Changes in RED

Cumulative Cases						
Positives Fatalities						
Georgia	29,642	1,272				
U.S.	1,192,119	70,115				
World	3,628,824	254,430				

COVID-19 Confirmed Case Rate per 100,000 persons by County



COVID-19 cases positive counties: 158

**Current Confirmed COVID Hospitalization: 1,343

**Does not include persons under investigation for COVID

*** Pulled from DPH's 12:25 p.m. Status Report

Situation Report # 051

Hot Topic

Temporary Medical Facility at Phoebe **Putney Memorial Hospital**

This morning, Governor Brian Kemp toured a temporary medical facility in Albany, Dougherty County, Georgia. The facility is expected to be operational on Wednesday, May 6.

Dougherty County is one of the areas hit hardest by COVID-19. The 24-bed facility will treat patients in Dougherty County and overflow patients from the surrounding area.

Governor Kemp stated that this facility will not only be used for COVID-19 response, but will also serve as a valuable resource for future incidents in the State of Georgia.

Fatality Statistics

Median age: 75

Age Range: **22 – 106 years**

Sex: Male 673 Female 598 (Unknown: 1)

Reference

www.DoINeedaCOVID19Test.com

www.dph.georgia.gov

www.gema.ga.gov

www.cdc.gov

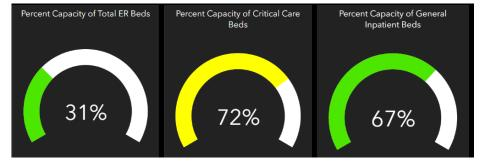
www.coronavirus.gov

www.gadoe.org

COVID-19 Hotline

^{*} Change within the past 24 hours

G M



Medical Facility Essential Elements

	ER Beds			ical Ca Beds	are	General Inpatient Beds			
	Сар	Use	Avail	Сар	Use	Avail	Сар	Use	Avail
Region A	133	32	101	47	30	17	467	173	294
Region B	185	27	158	156	100	56	687	514	173
Region C	210	54	156	191	122	69	837	628	209
Region D	979	413	566	1,237	872	365	4,798	3,136	1,662
Region E	142	27	115	70	57	13	633	458	175
Region F	304	103	201	230	187	43	1,490	1,174	316
Region G	231	54	177	182	125	57	1,291	842	449
Region H	90	20	70	40	34	6	270	154	116
Region I	142	41	101	105	91	14	764	460	304
Region J	301	103	198	204	155	49	1,004	696	308
Region K	161	45	116	163	93	70	702	465	237
Region L	107	14	93	74	61	13	481	286	195
Region M	84	16	68	60	38	22	325	187	138
Region N	251	87	164	242	204	38	1,186	903	283



Published May 6, 2020 1:05 pm

Most Impacted Counties							
Counties	Cases	*Change	Fatalities				
Fulton	3,242	+158	130				
Dekalb	2,354	+94	59				
Gwinnett	2,207	+129	79				
Cobb	1,988	+122	101				
Hall	1,885	+67	27				
Dougherty	1,556	+9	126				
Clayton	844	+38	33				
Cherokee	546	+33	16				
Henry	542	+15	14				
Richmond	428	+3	15				
Carroll	390	+4	15				
Sumter	385	(6)	29				
Habersham	372	+15	13				
Bibb	366	+17	14				
Bartow	356	+8	31				
Douglas	354	+2	11				
Forsyth	354	+8	10				
Muscogee	345	+11	9				
Lee	333	+3	22				
Mitchell	333	+3	33				
Chatham	282	+25	12				
Houston	272	+8	14				
Baldwin	263	+20	10				
Coweta	245	+3	4				
Unknown	535		0				

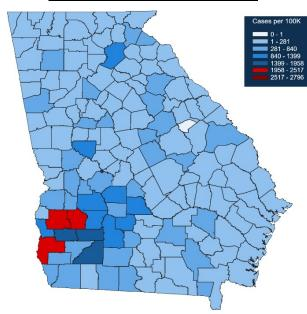
Based on patient county of residence when known

Number in red indicates increase in cases

Changes in RED

<u>Cumulative Cases</u>						
Positives Fatalities						
Georgia	30,602	1,306				
U.S.	1,210,822	71,463				
World	3,709,800	259,695				

COVID-19 Confirmed Case Rate per 100,000 persons by County



COVID-19 cases positive counties: 158

**Current Confirmed COVID Hospitalization: 1,339

**Does not include persons under investigation for COVID

*** Pulled from DPH's 12:25 p.m. Status Report

Situation Report # 052

Hot Topic

GEMA/HS & DPH Distribute Largest PPE Shipment to Date

Governor Brian P. Kemp announced that the Georgia Emergency Management and Homeland Security Agency (GEMA/HS) and the Georgia Department of Public Health (DPH) distributed the largest shipment of personal protective equipment (PPE) to date.

More than 600 orders, equaling 150 pallets of PPE and supplies, left the DPH warehouse bound for hospitals, healthcare facilities, and test sites throughout the State. Additionally, the team delivered four urgent PPE resupplies to the Georgia Department of Agriculture, the CVS Test Site at Georgia Tech, and the Georgia Department of Corrections. The shipment yesterday totaled 38,420 face shields, 423,000 gloves, 432,150 surgical masks, and 81,120 coveralls to frontline healthcare workers.

Fatality Statistics

Median age: **75**

Age Range: **22 – 106 years**Sex: Male **688** Female **618**

References

www. DoINeeda COVID 19 Test. com

www.dph.georgia.gov

www.gema.ga.gov

www.cdc.gov

www.coronavirus.gov

www.gadoe.org

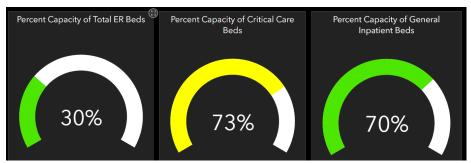
COVID-19 Hotline

(844) 442-2681

COVID2019 SITREP-V7

^{*} Change within the past 24 hours

G



Medical Facility Essential Elements

	ER Beds		Critical Care Beds			General Inpatient Beds			
	Сар	Use	Avail	Сар	Use	Avail	Сар	Use	Avail
Region A	133	17	116	47	34	13	467	173	294
Region B	185	17	168	156	98	58	687	521	166
Region C	210	43	167	191	121	70	837	639	198
Region D	1,007	430	577	1,239	886	353	4,804	3,271	1,533
Region E	142	25	117	70	49	21	633	472	161
Region F	304	80	224	230	203	27	1,490	1,204	286
Region G	231	56	175	182	139	43	1,291	866	425
Region H	90	16	74	40	31	9	264	164	100
Region I	142	45	97	105	93	12	764	494	270
Region J	301	85	216	204	153	51	1,004	702	302
Region K	161	48	113	163	99	64	748	476	272
Region L	107	32	75	74	62	12	481	293	188
Region M	84	15	69	60	36	24	325	194	131
Region N	251	79	172	232	195	37	1,195	954	241



Published May 7, 2020 12:59 pm

Most Impacted Counties							
Counties	Cases	*Change	Fatalities				
Fulton	3,250	+8	137				
Dekalb	2,391	+37	61				
Gwinnett	2,236	+29	82				
Cobb	2,011	+23	107				
Hall	1,933	+48	27				
Dougherty	1,555	(1)	126				
Clayton	876	+32	33				
Cherokee	554	+8	16				
Henry	551	+9	14				
Richmond	430	+2	15				
Carroll	389	(1)	15				
Sumter	387	+2	29				
Habersham	379	+7	12				
Bibb	368	+2	14				
Douglas	365	+11	11				
Bartow	359	+3	32				
Forsyth	359	+5	10				
Muscogee	350	+5	12				
Lee	338	+5	22				
Mitchell	338	+5	31				
Chatham	283	+1	12				
Houston	281	+9	14				
Baldwin	265	+2	10				
Coweta	248	+3	4				
Unknown	833		0				

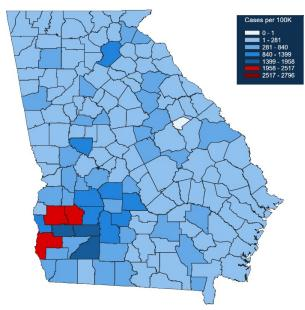
Based on patient county of residence when known

Number in red indicates increase in cases

Changes in RED

<u>Cumulative Cases</u>						
Positives Fatalities						
Georgia	31,309	1,336				
U.S.	1,231,992	73,573				
World	3,784,085	264,679				

COVID-19 Confirmed Case Rate per 100,000 persons by County



Counties with COVID-19 Cases: 158

*Current Confirmed COVID-19 Hospitalizations: 1,309

**Does not include persons under investigation for COVID-19

*** Pulled from DPH's 12:25 p.m. Status Report

Situation Report # 053

Hot Topic

Gov. Kemp, DPH, GEMA/HS, Georgia Guard, and Augusta University President to Update Georgians on COVID-19

Governor Brian P. Kemp, Georgia Department of Public Health Commissioner Dr. Kathleen Toomey, Georgia Emergency Management and Homeland Security Agency Director Homer Bryson, Georgia National Guard Adjutant General Tom Carden, and Augusta University President Dr. Brooks Keel will give a briefing on COVID-19 on Thursday, May 7 at 3:30 p.m. Watch online on Governor Kemp's Facebook page or at the link below.

https://www.gpb.org/coronavirus

Fatality Statistics

Median Age: 75

Age Range: 22 – 106 years Sex: Male 705 Female 631

References

www.DoINeedaCOVID19Test.com

www.dph.georgia.gov

www.gema.ga.gov

www.cdc.gov

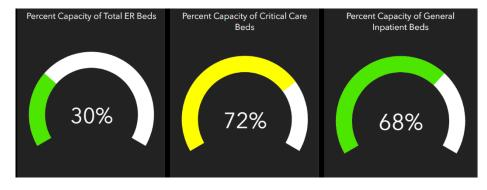
www.coronavirus.gov

www.gadoe.org

COVID-19 Hotline

^{*} Change within the past 24 hours

G



Medical Facility Essential Elements

	ER Beds		Critical Care Beds			General Inpatient Beds			
	Сар	Use	Avail	Сар	Use	Avail	Сар	Use	Avail
Region A	133	28	105	47	32	15	467	177	290
Region B	185	22	163	156	99	57	889	531	358
Region C	210	53	157	191	114	77	837	608	229
Region D	1,007	375	632	1,239	846	393	4,799	3,267	1,532
Region E	142	25	117	70	54	16	633	463	170
Region F	304	93	211	230	202	28	1,493	1,181	300
Region G	231	65	166	182	141	41	1,291	877	414
Region H	90	14	76	40	35	5	273	166	107
Region I	142	35	107	105	89	16	777	495	282
Region J	301	92	209	204	160	44	1,004	708	296
Region K	161	54	107	151	104	47	722	486	236
Region L	107	30	77	74	56	18	481	260	221
Region M	84	19	65	60	32	28	325	180	145
Region N	251	87	164	232	193	39	1,254	939	315



Published May 8, 2020 1:05 pm

Most Impacted Counties							
Counties	Cases	*Change	Fatalities				
Fulton	3,302	+52	137				
Dekalb	2,435	+44	62				
Gwinnett	2,318	+82	85				
Cobb	2,062	+51	109				
Hall	1,993	+60	27				
Dougherty	1,572	+17	126				
Clayton	883	+7	34				
Cherokee	578	+24	17				
Henry	564	+13	14				
Richmond	438	+8	15				
Sumter	391	+4	29				
Carroll	389	0	16				
Habersham	385	+6	16				
Bibb	381	+13	14				
Douglas	380	+15	11				
Forsyth	364	+5	10				
Bartow	360	+1	31				
Muscogee	356	+6	12				
Mitchell	340	+2	31				
Lee	339	+1	22				
Chatham	291	+8	12				
Houston	281	0	15				
Baldwin	270	+5	10				
Coweta	259	+11	4				
Unknown	852		0				

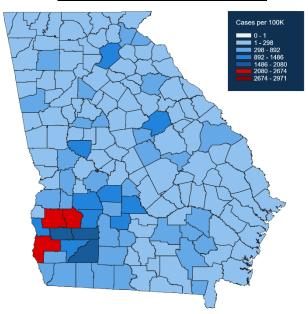
Based on patient county of residence when known

Number in red indicates increase in cases

Changes in RED

Cumulative Cases						
Positives Fatalities						
Georgia	32,016	1,357				
U.S.	1,263,052	75,852				
World 3,877,914 270,537						

COVID-19 Confirmed Case Rate per 100,000 persons by County



Counties with COVID-19 Cases: 159

*Current Confirmed COVID-19 Hospitalizations: 1,227

**Does not include persons under investigation for COVID-19

*** Pulled from DPH's 12:25 p.m. Status Report

Situation Report # 054

Hot Topic

COVID-19 Testing Available For All Georgians!

Effective **immediately**, testing is available to all Georgians who request it, whether they have symptoms or not. There are more than 65 specimen point of collection sites (SPOC) throughout the state, with an additional 30 mobile SPOCs. Locations and hours vary daily.

Individuals wanting to be tested can contact any Georgia public health department to schedule an appointment at a SPOC location convenient to them. Contact information for local health departments can be found on the DPH homepage at https://dph.georgia.gov/.

Fatality Statistics

Median Age: 75

Age Range: **22 – 106 years** Sex: Male **717** Female **640**

References

www.DoINeedaCOVID19Test.com

www.dph.georgia.gov

www.gema.ga.gov

www.cdc.gov

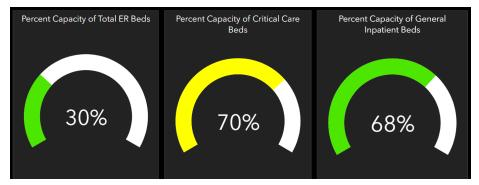
www.coronavirus.gov

www.gadoe.org

COVID-19 Hotline

^{*} Change within the past 24 hours

G



Medical Facility Essential Elements

	ER Beds			Critical Care Beds			General Inpatient Beds		
	Сар	Use	Avail	Сар	Use	Avail	Сар	Use	Avail
Region A	133	26	107	47	23	24	467	173	294
Region B	185	87	98	156	97	59	750	477	273
Region C	210	51	159	191	101	90	837	624	213
Region D	1,007	393	614	1,234	847	387	4,796	3,254	1,542
Region E	142	28	114	70	51	19	633	455	178
Region F	304	91	213	230	197	33	1,493	1,165	328
Region G	231	66	165	182	137	45	1,291	856	435
Region H	90	19	71	40	30	10	282	180	102
Region I	142	38	104	105	81	24	777	467	310
Region J	301	82	219	204	145	59	1,014	718	296
Region K	161	31	130	151	95	56	741	505	236
Region L	107	13	94	74	57	17	481	283	198
Region M	84	13	71	60	40	20	325	176	149
Region N	251	72	179	232	188	44	1,250	926	324



Published May 9, 2020 12:57 pm

Most Impacted Counties								
Counties	Cases	*Change	Fatalities					
Fulton	3,381	+79	144					
Dekalb	2,485	+50	69					
Gwinnett	2,398	+80	87					
Cobb	2,109	+47	114					
Hall	2,002	+9	28					
Dougherty	1,586	+14	126					
Clayton	901	+18	34					
Cherokee	593	+15	17					
Henry	590	+26	14					
Richmond	444	+6	16					
Douglas	399	+19	11					
Sumter	398	+7	32					
Carroll	393	+4	17					
Habersham	386	+1	16					
Bibb	367	(14)	15					
Forsyth	366	+2	10					
Muscogee	364	+8	12					
Bartow	361	+1	31					
Mitchell	344	+4	31					
Lee	339	0	22					
Chatham	297	+6	12					
Houston	285	+4	15					
Baldwin	270	0	12					
Coweta	261	+2	4					
Unknown	767		0					

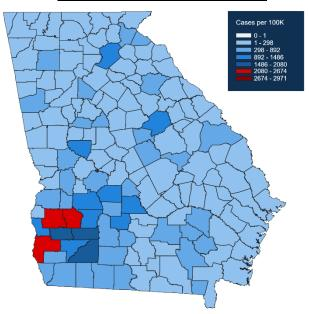
Based on patient county of residence when known

Number in red indicates increase in cases

Changes in RED

Cumulative Cases							
Positives Fatalities							
Georgia	32,504	1,400					
U.S.	1,288,569	77,344					
World 3,974,036 276,007							

COVID-19 Confirmed Case Rate per 100,000 persons by County



Counties with COVID-19 Cases: 159

*Current Confirmed COVID-19 Hospitalizations: 1,179

**Does not include persons under investigation for COVID-19

*** Pulled from DPH's 12:25 p.m. Status Report

Situation Report # 055

Hot Topic

COVID-19 Testing Available For All Georgians!

Effective **immediately**, testing is available to all Georgians who request it, whether they have symptoms or not. There are more than 65 specimen point of collection sites (SPOC) throughout the state, with an additional 30 mobile SPOCs. Locations and hours vary daily.

Individuals wanting to be tested can contact any Georgia public health department to schedule an appointment at a SPOC location convenient to them. Contact information for local health departments can be found on the DPH homepage at https://dph.georgia.gov/.

Fatality Statistics

Median Age: 75

Age Range: 22 – 106 years Sex: Male 742 Female 658

References

www.DoINeedaCOVID19Test.com

www.dph.georgia.gov

www.gema.ga.gov

www.cdc.gov

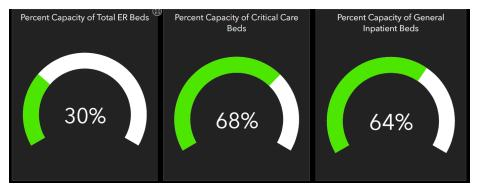
www.coronavirus.gov

www.gadoe.org

COVID-19 Hotline

^{*} Change within the past 24 hours

RCH Regions



Medical Facility Essential Elements

		ER Beds		Crit	Critical Care Beds			General Inpatient Beds		
	Сар	Use	Avail	Сар	Use	Avail	Сар	Use	Avail	
Region A	133	23	110	47	28	19	467	128	339	
Region B	185	86	99	156	105	51	746	460	286	
Region C	210	52	158	191	100	91	837	602	235	
Region D	1,007	401	606	1,235	838	397	4,787	3,138	1,649	
Region E	142	28	114	70	52	18	633	434	199	
Region F	304	75	229	230	197	33	1,496	1,111	385	
Region G	231	66	165	182	116	66	1,291	801	490	
Region H	90	24	66	40	30	10	272	139	133	
Region I	142	60	82	105	81	24	777	438	339	
Region J	301	68	233	204	148	56	1,014	673	341	
Region K	161	33	128	163	96	67	741	450	291	
Region L	107	24	83	74	55	19	481	264	217	
Region M	84	8	76	60	27	33	325	168	157	
Region N	251	42	209	232	173	59	1,260	910	350	

Cap – Capacity Use – In Use Avail – Availability



Published May 10, 2020 1:05 pm

Most Impacted Counties								
Counties	Cases	*Change	Fatalities					
Fulton	3,466	85	144					
DeKalb	2,513	28	69					
Gwinnett	2,440	42	87					
Cobb	2,151	42	117					
Hall	2,009	7	28					
Dougherty	1,589	3	126					
Clayton	923	22	34					
Henry	603	13	14					
Cherokee	597	4	17					
Richmond	445	1	16					
Douglas	402	3	11					
Sumter	400	2	32					
Carroll	393	0	17					
Forsyth	386	20	10					
Habersham	386	0	16					
Bibb	367	0	15					
Muscogee	366	2	12					
Bartow	364	3	31					
Mitchell	350	6	31					
Lee	339	0	22					
Chatham	301	4	12					
Houston	285	0	15					
Coweta	274	13	4					
Baldwin	272	2	12					
Unknown	751		1					

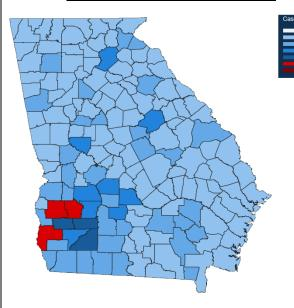
Based on patient county of residence when known

Number in red indicates increase in cases

Changes in RED

<u>Cumulative Cases</u>							
Positives Fatalities							
Georgia	32,976	1,404					
U.S.	1,311,923	78,855					
World	4,053,701	279,892					

COVID-19 Confirmed Case Rate per 100,000 persons by County



Counties with COVID-19 Cases: 159

*Current Confirmed COVID-19 Hospitalizations: 1,144

**Does not include persons under investigation for COVID-19

*** Pulled from DPH's 12:25 p.m. Status Report

Situation Report # 056

Hot Topic

COVID-19 Testing Available For All Georgians

Testing is available to all Georgians who request it, regardless of whether or not they have symptoms. There are more than 65 Specimen Point of Collection Sites (SPOC) throughout the state, with an additional 30 mobile SPOCs. Locations and hours vary daily.

Individuals wanting to be tested can contact any Georgia Public Health Department to schedule an appointment at a SPOC location convenient to them. For more information on testing locations, visit: https://dph.georgia.gov/locations/covid-19-testing-site

Fatality Statistics

Median Age: 75

Age Range: 22 - 106 years

Sex: Male 743 Female 659 (Unknown: 2)

References

www.DoINeedaCOVID19Test.com

www.dph.georgia.gov

www.gema.ga.gov

www.cdc.gov

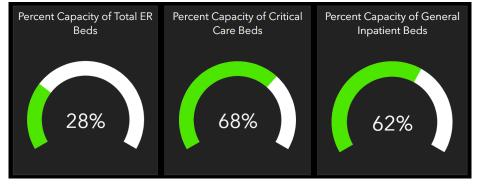
www.coronavirus.gov

www.gadoe.org

COVID-19 Hotline

^{*} Change within the past 24 hours

RCH Regions



Medical Facility Essential Elements

		ER Beds		Crit	Critical Care Beds			General Inpatient Beds		
	Сар	Use	Avail	Сар	Use	Avail	Сар	Use	Avail	
Region A	133	26	107	47	23	24	467	133	334	
Region B	185	58	127	156	106	50	746	439	307	
Region C	210	46	164	191	89	102	837	556	281	
Region D	1,007	379	628	1,229	834	395	4,784	3,022	1,762	
Region E	142	40	102	70	53	17	633	423	210	
Region F	304	74	230	230	193	37	1,496	1,070	426	
Region G	231	63	168	182	114	68	1,291	818	473	
Region H	90	20	70	40	30	10	273	129	144	
Region I	142	62	80	105	76	29	777	405	372	
Region J	301	62	239	202	150	52	986	640	346	
Region K	161	30	131	163	86	77	741	464	277	
Region L	107	18	89	74	52	22	481	248	233	
Region M	84	16	68	60	26	34	325	164	161	
Region N	251	50	201	232	176	56	1,278	844	434	

Cap – Capacity Use – In Use Avail – Availability



Published May 11, 2020 2:48 pm

Changes are in RED

Situation Report #057

Most Impacted Counties

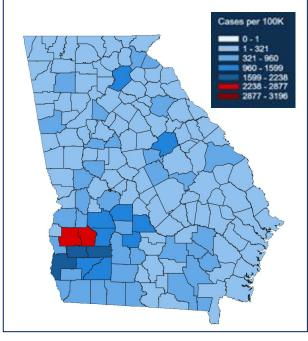
Counties	Cases	*Change	Fatalities
Fulton	3516	50	145
DeKalb	2544	31	71
Gwinnett	2457	17	92
Cobb	2176	25	118
Hall	2026	17	29
Dougherty	1597	8	128
Clayton	933	10	34
Cherokee	609	12	18
Henry	605	2	14
Richmond	446	1	16
Douglas	417	15	11
Sumter	400	0	33
Carroll	395	2	18
Forsyth	391	5	10
Habersham	386	0	16
Muscogee	374	8	14
Bibb	367	0	15
Bartow	363	(1)	33
Mitchell	352	2	32
Lee	340	1	22
Chatham	304	3	12
Houston	285	0	15
Coweta	278	4	4
Baldwin	272	0	13
Unknown	978		2

Based on patient county of residence when known

Cumulative Cases

	Positives	Fatalities
Georgia	33,927	1,441
U.S.	1,337,541	79,825
World	4,148,034	284,124

COVID-19 Confirmed Case Rate per 100,000 persons by County



^{*}Current Confirmed COVID-19 Hospitalizations: 1,133

Hot Topic

Gov. Kemp, DPH, GEMA/HS and Georgia Guard to Update Georgians on COVID-19

Governor Brian P. Kemp, Georgia Department of Public Health Commissioner Dr. Kathleen Toomey, Georgia Emergency Management and Homeland Security Agency Director Homer Bryson and Georgia National Guard Adjutant General Tom Carden will give a briefing on COVID-19 on Tuesday, May 12, at 11:00 a.m. Watch online on Governor Kemp's Facebook page or at the link below.

https://www.gpb.org/coronavirus

Fatality Statistics					
Median Age 75 years old					
Age Range	22 to 106 years old				
Male	758				
Female	681				
Unknown	2				

References

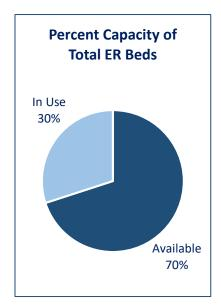
www.DolNeedaCOVID19Test.com
www.dph.georgia.gov
www.gema.ga.gov
www.cdc.gov
www.coronavirus.gov

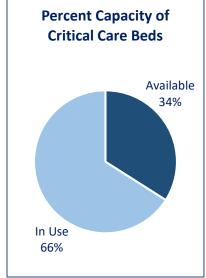
COVID-19 Hotline (844) 442-2681

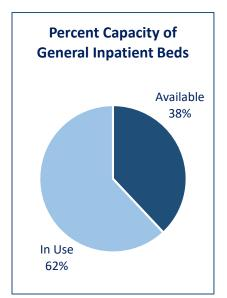
^{*} Change within the past 24 hours Number in red indicates increase in cases

^{***}Does not include persons under investigation for COVID-19

*** Pulled from DPH's 1:00 p.m. Status Report







Adult Ventilator Statistics						
Capacity	2,840					
In Use	871 (31%)					
Availability	1,969 (69%)					

	ER Beds			Critic	al Care I	Beds	General Inpatient Beds		
	Сар	Use	Avail	Сар	Use	Avail	Сар	Use	Avail
Region A	133	30	103	47	26	21	467	175	292
Region B	185	27	158	156	101	55	744	468	276
Region C	210	52	158	191	93	98	797	561	236
Region D	1,007	404	603	1,229	795	434	4,789	2,956	1,833
Region E	142	34	108	70	51	19	633	437	196
Region F	304	73	231	230	204	26	1,496	1,072	424
Region G	231	68	163	182	111	71	1,291	811	480
Region H	90	20	70	40	32	8	272	130	142
Region I	142	38	104	105	76	29	777	382	395
Region J	301	74	227	202	157	45	986	658	328
Region K	161	51	110	163	86	77	741	477	264
Region L	107	26	81	74	52	22	481	263	218
Region M	84	29	55	60	27	33	325	169	156
Region N	251	79	172	232	169	63	1,286	844	442
TOTALS	3,348	1,005	2,343	2,981	1,980	1,001	15,085	9,403	5,682





Published May 12, 2020 1:50 pm

Changes are in RED

Situation Report #057

Most Impacted Counties

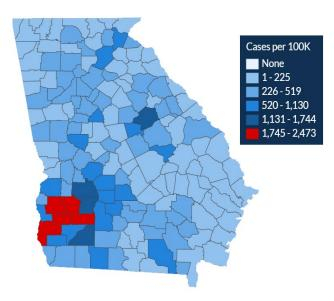
Counties	Cases	*Change	Fatalities
Fulton	3,530	+14	147
DeKalb	2,569	+25	72
Gwinnett	2,492	+35	96
Cobb	2,233	+57	122
Hall	2,051	+25	29
Dougherty	1,610	+13	128
Clayton	947	+14	35
Cherokee	626	+17	18
Henry	614	+9	15
Richmond	456	+10	16
Douglas	417	0	12
Sumter	402	+2	33
Forsyth	398	+7	10
Carroll	397	+2	19
Habersham	387	+1	16
Muscogee	385	+11	15
Bibb	375	+8	15
Bartow	366	+3	33
Mitchell	353	+1	32
Lee	341	+1	22
Chatham	319	+15	13
Houston	287	+2	15
Coweta	280	+2	4
Baldwin	275	+3	12
‡Unknown	1,221		2

[‡]Based on patient county of residence when known

Cumulative Cases

	Positives	Fatalities
Georgia	34,635	1,461
U.S.	1,354,504	81,076
World	4,222,968	288,368

COVID-19 Confirmed Case Rate per 100,000 persons by County



^{*}Current Confirmed COVID-19 Hospitalizations: 1,125

Hot Topic

Gov. Kemp, DPH, GEMA/HS and Georgia Guard to Update Georgians on COVID-19

Governor Brian P. Kemp, Georgia Department of Public Health Commissioner Dr. Kathleen Toomey, Georgia Emergency Management and Homeland Security Agency Director Homer Bryson and Georgia National Guard Adjutant General Tom Carden will give a briefing on COVID-19 today, May 12, at 4:00 p.m. Watch online on Governor Kemp's Facebook page or at the link below.

https://www.gpb.org/coronavirus

Fatality Statistics				
Average Age	73.6 years old			
Age Range	22 to 90+ years old			
Male	771			
Female	690			
Unknown 0				

References

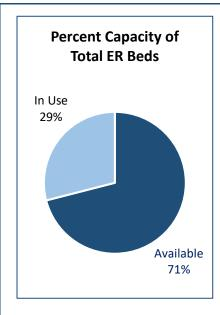
www.DoINeedaCOVID19Test.com
www.dph.georgia.gov
www.gema.ga.gov
www.cdc.gov
www.coronavirus.gov

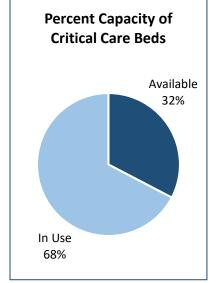
COVID-19 Hotline

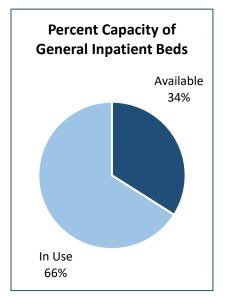
^{*} Change in cases within the past 24 hours Number in red indicates increase in cases

^{***}Does not include persons under investigation for COVID-19

*** Pulled from DPH's 1:00 p.m. Status Report







Adult Ventilator Statistics				
Capacity	2,840			
In Use	884 (31%)			
Availability	1,950 (69%)			

	ı	ER Beds		Critic	al Care E	Beds	Genera	ıl Inpatien	t Beds
	Сар	Use	Avail	Сар	Use	Avail	Сар	Use	Avail
Region A	133	24	109	47	27	20	467	191	276
Region B	185	24	161	156	98	58	744	499	245
Region C	210	57	153	191	107	84	797	605	192
Region D	1,007	456	551	1,227	817	410	4,791	3,171	1,620
Region E	142	21	121	70	52	18	633	443	190
Region F	304	79	225	230	192	38	1,498	1,137	361
Region G	231	48	183	182	115	67	1,291	857	434
Region H	90	20	70	40	30	10	284	153	131
Region I	142	44	98	102	73	29	777	416	361
Region J	301	50	251	204	162	42	1,014	697	317
Region K	161	40	121	163	86	77	758	486	272
Region L	107	19	88	74	49	25	481	293	188
Region M	84	19	65	60	35	25	325	195	130
Region N	251	86	165	220	170	50	1,273	873	400
TOTALS	3,348	987	2,361	2,966	2,013	953	15,133	10,016	5,117





Published May 13, 2020 3:07 pm

Changes are in RED

Situation Report #058

Most Impacted Counties

	· impac		
Counties	Cases	*Change	Fatalities
Fulton	3606	+76	151
DeKalb	2619	+50	73
Gwinnett	2505	+13	101
Cobb	2266	+33	125
Hall	2068	+17	37
Dougherty	1643	+33	129
Clayton	954	+7	35
Cherokee	651	+25	21
Henry	615	+1	15
Richmond	470	+14	17
Douglas	419	+2	14
Sumter	407	+5	35
Carroll	397	0	19
Habersham	395	+8	15
Muscogee	394	+9	15
Forsyth	391	-7	11
Mitchell	379	+26	32
Bibb	377	+2	14
Bartow	374	+8	34
Lee	343	+2	22
Chatham	333	+14	14
Houston	290	+3	15
Coweta	279	-1	4
Baldwin	278	+3	12
Unknown	1369		0

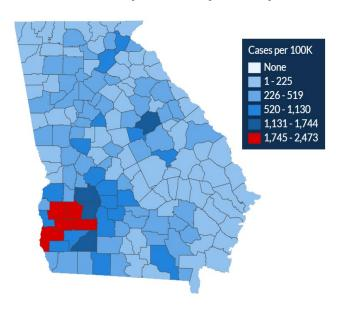
[‡]Based on patient county of residence when known

Number in red indicates increase in cases

Cumulative Cases

	Positives	Fatalities
Georgia	35,332	1,505
U.S.	1,375,949	82,806
World	4,308,055	294,155

COVID-19 Confirmed Case Rate per 100,000 persons by County



^{*}Current Confirmed COVID-19 Hospitalizations: 1,091

Hot Topic

Governor Kemp Announces COVID-19 Policies for Daycare Centers, Summer Camps and More

On May 12, Gov. Brian P. Kemp announced additional steps to be taken in the reopening of Georgia. While social distancing measures and many of the mitigation strategies previously implemented by businesses remain in effect, additional guidance was issued regarding daycare centers, public pools, summer camps and other activities. A full explanation is available in the Governor's Executive Order here:

https://gov.georgia.gov/document/2020-executiveorder/05122001/download

Fatality Statistics				
Average Age 73.3 years old				
Age Range	22 to 90+ years old			
Male	793			
Female	712			

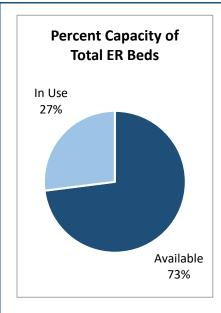
References

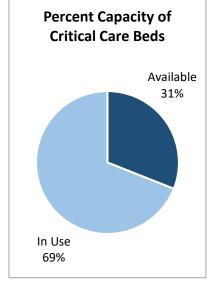
www.DoINeedaCOVID19Test.com www.dph.georgia.gov www.gema.ga.gov www.cdc.gov www.coronavirus.gov

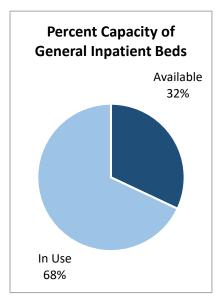
COVID-19 Hotline

^{*}Change in cases within the past 24 hours

^{**}Does not include persons under investigation for COVID-19 *** Pulled from DPH's 1:25 p.m. Status Report







Adult Ventilator Statistics				
Capacity	2,834			
In Use	875 (31%)			
Availability	1,959 (69%)			

	1	ER Beds		Critic	al Care E	Beds	Genera	l Inpatien	t Beds
	Сар	Use	Avail	Сар	Use	Avail	Сар	Use	Avail
Region A	133	22	111	47	24	23	464	199	265
Region B	185	23	162	156	108	48	744	516	228
Region C	210	57	153	191	115	76	797	661	136
Region D	1,007	397	610	1,227	831	396	4,793	3,247	1,546
Region E	142	31	111	70	57	13	633	456	177
Region F	304	66	238	230	198	32	1,500	1,164	336
Region G	231	42	189	182	108	74	1,291	927	364
Region H	90	14	76	40	29	11	282	166	116
Region I	142	35	107	105	78	27	777	444	333
Region J	301	62	239	204	163	41	1,014	722	292
Region K	161	44	117	163	86	77	756	503	253
Region L	107	26	81	74	54	20	481	305	176
Region M	84	13	71	60	29	31	325	206	119
Region N	251	67	184	220	173	47	1,272	823	449
TOTALS	3,348	899	2,449	2,969	2,053	916	15,129	10,339	4,790





Published May 14, 2020 2:00 pm

Changes are in RED

Situation Report #059

Most Impacted Counties

ge Fatalities
158
74
101
128
37
131
34
21
16
17
14
35
15
15
19
11
32
35
14
14
22
16
4
12
0

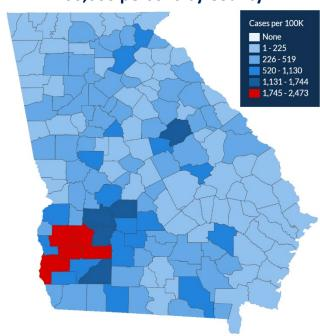
Based on patient county of residence when known *Change in cases within the past 24 hours

Number in red indicates increase in cases

Cumulative Cases

	Positives	Fatalities
Georgia	35,858	1,527
U.S.	1,398,393	84,575
World	4,399,550	299,333

COVID-19 Confirmed Case Rate per 100,000 persons by County



^{*}Current Confirmed COVID-19 Hospitalizations: 1,060

Hot Topic

Exxon Mobil Donates More Than 12,000
Gallons of Hand Sanitizer

GEMA/HS received a donation of 7,260 gallons of hand sanitizer from Exxon Mobil, with another 5,940 expected soon.

The first shipment will be distributed to counties across the state, and the second will assist with the re-opening of state agencies. Thank you to Exxon Mobil and other organizations who have donated resources to help us respond to COVID-19.

Fatality Statistics				
Average Age 73.3 years old				
Age Range	22 to 90+ years old			
Male	807			
Female	720			

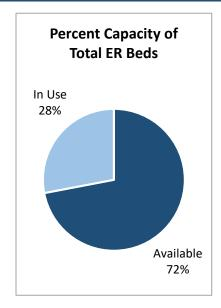
References

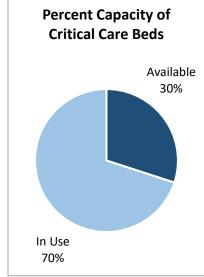
www.DoINeedaCOVID19Test.com
www.dph.georgia.gov
www.gema.ga.gov
www.cdc.gov
www.coronavirus.gov

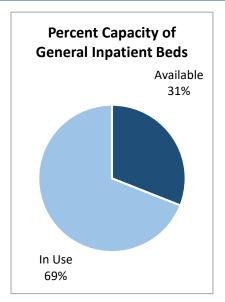
COVID-19 Hotline

^{**}Does not include persons under investigation for COVID-19

*** Pulled from DPH's 1:15 p.m. Status Report







Adult Ventilator Statistics						
Capacity	2,834					
In Use	873 (31%)					
Availability	1,964 (69%)					

	ER Beds			Critic	Critical Care Beds		General Inpatient Beds		
	Сар	Use	Avail	Сар	Use	Avail	Сар	Use	Avail
Region A	133	21	112	47	24	23	464	198	266
Region B	185	54	131	156	106	50	744	575	169
Region C	210	50	160	191	126	65	797	641	156
Region D	1,007	399	608	1,225	844	381	4,795	3,295	1,500
Region E	142	30	112	70	60	10	633	441	192
Region F	304	86	218	230	202	28	1,503	1,185	318
Region G	231	38	193	182	111	71	1,291	905	386
Region H	90	22	68	40	28	12	282	152	130
Region I	142	45	97	105	83	22	777	495	282
Region J	301	62	239	204	166	38	1,014	660	354
Region K	160	39	121	163	83	80	756	513	243
Region L	107	16	91	74	50	24	481	298	183
Region M	84	12	72	60	34	26	325	211	114
Region N	251	72	179	225	165	60	1,267	913	354
TOTALS	3,347	946	2,401	2,972	2,082	819	15,129	10,482	4,647





Published May 15, 2020 2:10 pm

Changes are in RED

Situation Report #060

Most Impacted Counties

Counties	Cases	*Change	Fatalities
Fulton	3,641	+20	159
DeKalb	2,717	+73	75
Gwinnett	2,572	+40	101
Cobb	2,371	+37	131
Hall	2,134	+15	40
Dougherty	1,645	+1	132
Clayton	996	+23	36
Cherokee	693	+26	22
Henry	625	+7	18
Richmond	481	+5	17
Douglas	430	+5	15
Muscogee	418	+13	15
Sumter	412	+1	38
Habersham	408	+8	16
Carroll	403	+4	20
Forsyth	396	+1	11
Mitchell	387	+3	32
Bibb	384	+5	16
Bartow	383	+4	35
Chatham	351	+7	14
Lee	344	+2	23
Houston	311	+18	16
Baldwin	282	+4	12
Coweta	281	+1	4
Unknown	1,806		0

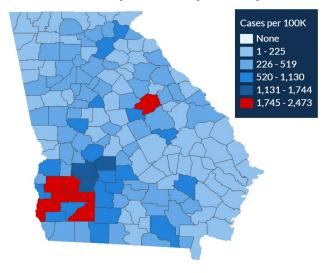
Based on patient county of residence when known *Change in cases within the past 24 hours

Number in red indicates increase in cases

Cumulative Cases

	Positives	Fatalities
Georgia	36,681	1,557
U.S.	1,427,867	86,228
World	4,500,476	304,835

COVID-19 Confirmed Case Rate per 100,000 persons by County



^{*}Current Confirmed COVID-19 Hospitalizations: 1,029

Hot Topic

DPH Implements Contact Tracing to Stop the Spread of COVID-19

Contact tracing is a tool used by Public Health to quickly identify people who have been exposed to an infectious disease (COVID-19, measles, Ebola, TB, STDs) and alert their contacts of their exposure.

The goal of contact tracing is to help prevent the further spread of infection, to identify hotspots of infection, and to protect friends, families and communities from potential infection.

For more information about contact tracing, contact: **dph.georgia.gov** or call **1-866-782-4584**.

Fatality Statistics						
Average Age 73.3 years old						
Age Range	22 to 90+ years old					
Male	826					
Female	731					

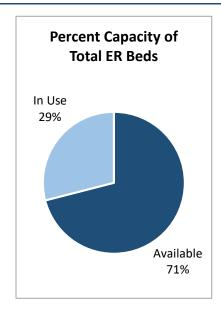
References

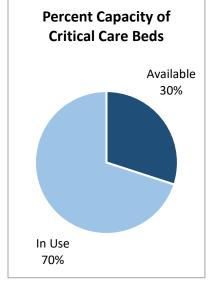
www.DolNeedaCOVID19Test.com
www.dph.georgia.gov
www.gema.ga.gov
www.cdc.gov
www.coronavirus.gov


COVID-19 Hotline

^{**}Does not include persons under investigation for COVID-19

*** Pulled from DPH's 1:15 p.m. Status Report







Adult Ventilator Statistics						
Capacity	2,836					
In Use	872 (31%)					
Availability	1,970 (69%)					

	ER Beds			Critical Care Beds		Beds	General Inpatient Beds		
	Сар	Use	Avail	Сар	Use	Avail	Сар	Use	Avail
Region A	133	27	106	47	25	22	464	193	271
Region B	185	47	138	156	99	57	744	546	198
Region C	210	53	157	191	118	73	797	616	181
Region D	1,007	400	607	1,225	845	380	4,795	3,331	1,464
Region E	142	27	115	70	54	16	633	434	199
Region F	304	85	219	230	196	34	1,501	1,193	308
Region G	231	56	175	182	119	63	1,291	886	405
Region H	90	21	69	38	32	6	267	147	120
Region I	142	36	106	105	86	19	777	472	305
Region J	301	64	237	204	181	23	1,014	716	298
Region K	161	25	136	152	77	75	770	519	251
Region L	107	17	90	76	54	22	481	277	204
Region M	84	27	57	60	34	26	325	208	117
Region N	251	81	170	227	162	65	1,287	954	333
TOTALS	3,348	966	2,382	2,963	2,082	881	15,146	10,492	4,654





Published May 16, 2020 2:10 pm

Changes are in RED

Situation Report #061

Most Impacted Counties

•		
Cases	*Change	Fatalities
3,723	+82	164
2,775	+58	80
2,592	+20	101
2,397	+26	132
2,147	+13	40
1,662	+17	134
1,002	+6	38
699	+6	24
629	+4	18
490	+9	17
436	+6	15
424	+6	15
415	+7	16
415	+3	38
409	+6	20
398	+2	11
392	+8	15
388	+1	32
384	+1	35
356	+5	14
344	0	23
314	+3	16
285	+3	12
284	+3	4
1,826		0
	3,723 2,775 2,592 2,397 2,147 1,662 1,002 699 629 490 436 424 415 415 409 398 392 388 392 388 344 356 344 314 285 284	3,723 +82 2,775 +58 2,592 +20 2,397 +26 2,147 +13 1,662 +17 1,002 +6 699 +6 629 +4 490 +9 436 +6 424 +6 415 +7 415 +3 409 +6 398 +2 392 +8 388 +1 384 +1 356 +5 344 0 314 +3 285 +3 284 +3

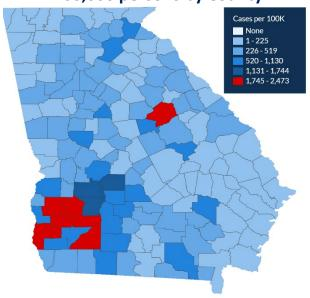
Based on patient county of residence when known *Change in cases within the past 24 hours

Number in red indicates increase in cases

Cumulative Cases

	Positives	Fatalities
Georgia	37,147	1,592
U.S.	1,450,269	87,841
World	4,586,915	309,685

COVID-19 Confirmed Case Rate per 100,000 persons by County



^{*}Current Confirmed COVID-19 Hospitalizations: 1,005

Hot Topic

Over 300,000 COVID-19 Tests Reported to Georgia Department of Public Health

Governor Brian P. Kemp announced that 301,874 COVID-19 tests have been completed and reported to the Georgia Department of Public Health (DPH), as of 5/15/2020. As the state continues to ramp up testing, the number of positive cases will continue to rise; however, with more than 300,000 tests reported to the state, the percent of positive cases in Georgia continues to decrease.

Georgia has tested 2.85 percent of its total population. The state will continue to increase testing to remain on track in the months ahead.

Fatality Statistics						
Average Age	73.3 years old					
Age Range	22 to 90+ years old					
Male	841					
Female	751					

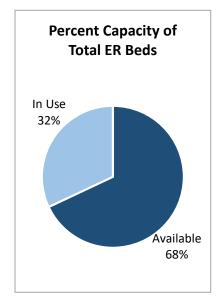
References

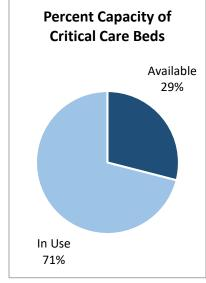
www.DoINeedaCOVID19Test.com www.dph.georgia.gov www.gema.ga.gov www.cdc.gov www.coronavirus.gov

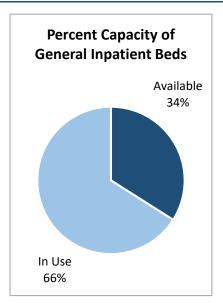
COVID-19 Hotline

^{***}Does not include persons under investigation for COVID-19

*** Pulled from DPH's 1:00 p.m. Status Report







Adult Ventilator Statistics						
Capacity	2,840					
In Use	852 (30%)					
Availability	1,988 (70%)					

	ER Beds			Critic	Critical Care Beds		General Inpatient Beds		
	Сар	Use	Avail	Сар	Use	Avail	Сар	Use	Avail
Region A	133	40	93	47	27	20	464	186	278
Region B	185	69	116	156	100	56	740	477	263
Region C	210	60	150	191	114	77	798	573	225
Region D	1,007	422	585	1,227	873	354	4,789	3,241	1,548
Region E	142	35	107	70	51	19	633	434	199
Region F	304	83	221	230	187	43	1,503	1,085	418
Region G	231	61	170	182	132	50	1,291	863	428
Region H	90	18	72	38	35	3	278	157	121
Region I	142	33	109	105	83	22	777	426	351
Region J	301	74	227	204	166	38	1,014	664	350
Region K	161	40	121	152	78	74	736	493	243
Region L	107	16	91	76	50	26	481	271	210
Region M	84	13	71	60	33	27	325	201	124
Region N	251	93	158	222	174	48	1,266	929	337
TOTALS	3,348	1,057	2,291	2,960	2,103	857	15,095	10,000	5,095





Published May 17, 2020 1:35 pm

Changes are in RED

Situation Report #062

Most Impacted Counties

	•		
Counties	Cases	*Change	Fatalities
Fulton	3761	+38	165
DeKalb	2799	+24	82
Gwinnett	2594	+2	102
Cobb	2406	+9	132
Hall	2152	+5	40
Dougherty	1661	-1	134
Clayton	1008	+6	38
Cherokee	710	+11	24
Henry	630	+1	18
Richmond	490	0	17
Douglas	437	+1	15
Muscogee	424	0	15
Habersham	415	0	16
Sumter	415	0	39
Carroll	408	-1	20
Forsyth	398	0	11
Bibb	396	+4	15
Mitchell	388	0	32
Bartow	385	+1	35
Chatham	355	-1	14
Lee	342	-2	23
Houston	314	0	16
Baldwin	285	0	14
Coweta	284	0	4
Unknown	2,130		0

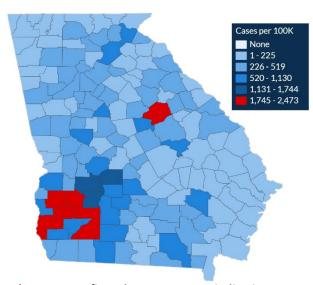
Based on patient county of residence when known *Change in cases within the past 24 hours

Number in red indicates increase in cases

Cumulative Cases

	Positives	Fatalities
Georgia	37,642	1,606
U.S.	1,474,127	88,898
World	4,673,809	312,646

COVID-19 Confirmed Case Rate per 100,000 persons by County



^{*}Current Confirmed COVID-19 Hospitalizations: 1,010

Hot Topic

Over 300,000 COVID-19 Tests Reported to Georgia Department of Public Health

Governor Brian P. Kemp announced that 301,874 COVID-19 tests have been completed and reported to the Georgia Department of Public Health (DPH), as of 5/15/2020. As the state continues to ramp up testing, the number of positive cases will continue to rise; however, with more than 300,000 tests reported to the state, the percent of positive cases in Georgia continues to decrease.

Georgia has tested 2.85 percent of its total population. The state will continue to increase testing to remain on track in the months ahead.

Fatality Statistics						
Average Age	73.2 years old					
Age Range	22 to 90+ years old					
Male	849					
Female	757					

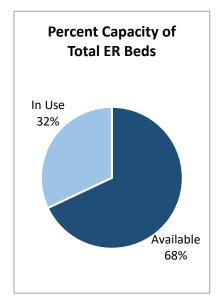
References

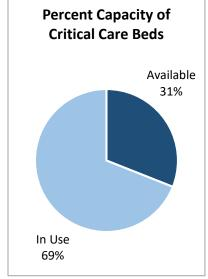
www.DolNeedaCOVID19Test.com
www.dph.georgia.gov
www.gema.ga.gov
www.cdc.gov
www.coronavirus.gov

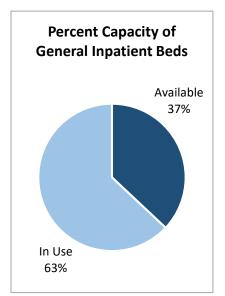
COVID-19 Hotline

^{***}Does not include persons under investigation for COVID-19

*** Pulled from DPH's 1:00 p.m. Status Report

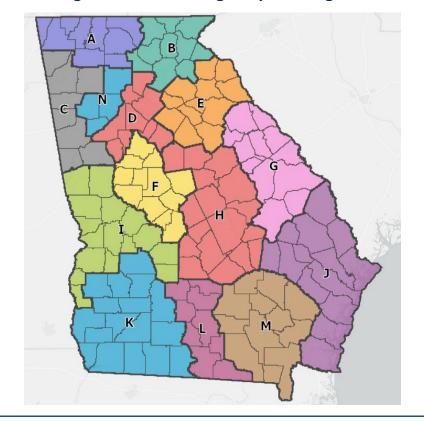






Adult Ventilator Statistics						
Capacity	2,840					
In Use	864 (30%)					
Availability	1,976 (70%)					

	ا	ER Beds		Critic	al Care E	Beds	Genera	l Inpatien	t Beds
	Сар	Use	Avail	Сар	Use	Avail	Сар	Use	Avail
Region A	133	18	115	47	25	22	464	173	291
Region B	185	79	106	156	88	68	740	425	315
Region C	210	64	146	174	102	72	815	571	244
Region D	1,007	445	562	1,223	851	372	4,808	3,074	1,734
Region E	142	38	104	70	55	15	633	433	200
Region F	304	88	216	230	186	44	1,503	1,047	456
Region G	231	64	167	182	120	62	1,291	842	449
Region H	90	28	62	40	22	18	275	164	111
Region I	142	35	107	105	84	21	777	420	357
Region J	301	60	241	204	164	40	1,014	653	361
Region K	161	20	141	152	75	77	770	499	271
Region L	107	21	86	76	45	31	481	254	227
Region M	84	21	63	60	29	31	325	194	131
Region N	251	99	152	222	177	45	1,297	869	428
TOTALS	3,348	1,080	2,268	2,941	2,023	918	15,193	9,618	5,575





Published May 18, 2020 8:27 pm

Changes are in RED

Situation Report #063

Most Impacted Counties

	•		
Counties	Cases	*Change	Fatalities
Fulton	3751	-10	171
DeKalb	2856	+57	85
Gwinnett	2680	+86	104
Cobb	2429	+23	133
Hall	2164	+7	42
Dougherty	1664	+3	135
Clayton	1009	+1	38
Cherokee	723	+12	26
Henry	627	-3	18
Richmond	491	+1	17
Habersham	455	+40	18
Muscogee	440	+16	16
Douglas	434	+3	16
Sumter	419	+4	39
Carroll	408	0	22
Forsyth	405	+7	11
Bibb	397	+1	17
Bartow	396	+11	32
Mitchell	389	+1	35
Chatham	363	+8	14
Lee	341	-1	23
Houston	318	+4	16
Baldwin	290	+5	14
Thomas	288	+5	30
Unknown	2,216		0

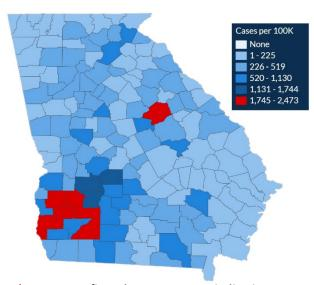
Based on patient county of residence when known *Change in cases within the past 24 hours

Number in red indicates increase in cases

Cumulative Cases

	Positives	Fatalities
Georgia	38,283	1649
U.S.	1,506.840	90,309
World	4,795,941	318,213

COVID-19 Confirmed Case Rate per 100,000 persons by County



^{*}Current Confirmed COVID-19 Hospitalizations: 1,025

Hot Topic

All Georgians Eligible for Free COVID-19 Testing

All Georgians are eligible for free COVID-19 testing, regardless of whether or not symptoms are present.

Individuals seeking to be tested must make an appointment by contacting their local Health Department or healthcare provider. A list of Direct Patient Lines for local Health Departments can be found on the Georgia Department of Public Health homepage, and a list of testing site locations can be found at the link below.

https://dph.georgia.gov/locations/covid-19-testingsite

Fatality Statistics						
Average Age	73.3 years old					
Age Range	22 to 90+ years old					
Male	871					
Female	778					

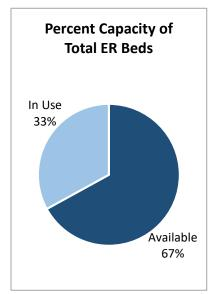
References

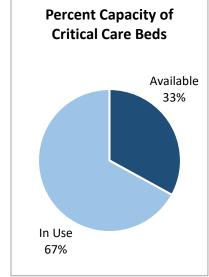
www.DoINeedaCOVID19Test.com www.dph.georgia.gov www.gema.ga.gov www.cdc.gov www.coronavirus.gov

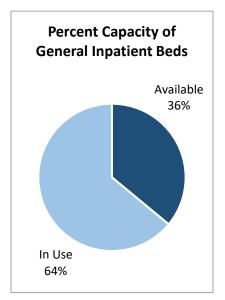
COVID-19 Hotline

^{**}Does not include persons under investigation for COVID-19

*** Pulled from DPH's 7:00 p.m. Status Report







Adult Ventilator Statistics					
Capacity	2,826				
In Use	848 (30%)				
Availability	1,978 (70%)				

	ا	ER Beds		Critic	al Care E	Beds	Genera	l Inpatien	t Beds
	Сар	Use	Avail	Сар	Use	Avail	Сар	Use	Avail
Region A	133	38	95	47	26	21	464	172	292
Region B	185	30	155	156	95	61	742	491	251
Region C	210	68	142	174	96	78	815	591	224
Region D	1,007	458	549	1,223	813	410	4,816	3,078	1,738
Region E	142	32	110	70	49	21	633	418	215
Region F	304	80	224	230	184	46	1,503	1,048	455
Region G	231	64	167	182	121	61	1,291	825	466
Region H	90	23	67	40	18	22	272	156	116
Region I	142	47	95	105	90	15	777	449	328
Region J	301	81	220	204	155	49	1,014	681	333
Region K	161	36	125	152	78	74	770	512	258
Region L	107	30	77	76	45	31	481	241	240
Region M	84	26	58	60	33	27	325	195	130
Region N	251	105	146	222	177	45	1,297	892	405
TOTALS	3,348	1,118	2,230	2,941	1,980	961	15,200	9,749	5,451





Published May 19, 2020 2:15 pm

Changes are in RED

Situation Report #064

Most Impacted Counties

Counties	Cases	*Change	Fatalities
Fulton	3,763	+12	172
DeKalb	2,880	+24	87
Gwinnett	2,758	+78	113
Cobb	2,467	+38	132
Hall	2,187	+23	42
Dougherty	1,667	+3	139
Clayton	1,010	+1	38
Cherokee	739	+16	26
Henry	629	+2	19
Richmond	494	+3	17
Habersham	457	+2	14
Muscogee	444	+4	16
Douglas	439	0	18
Sumter	420	+1	39
Carroll	417	+9	22
Bibb	408	+11	17
Bartow	405	+9	35
Forsyth	405	0	11
Mitchell	391	+2	32
Chatham	370	+7	14
Lee	343	+2	23
Houston	323	+5	16
Baldwin	291	+1	14
Thomas	288	0	30
Unknown	2,250		0

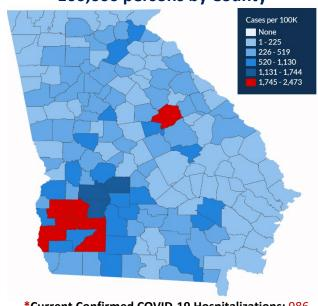
Based on patient county of residence when known

Number in red indicates increase in cases

Cumulative Cases

	Positives	Fatalities
Georgia	38,721	1,664
U.S.	1,518,842	90,994
World	4,629,503	297,380

COVID-19 Confirmed Case Rate per 100,000 persons by County



*Current Confirmed COVID-19 Hospitalizations: 986

Hot Topic

Georgia Sees Improvement in COVID-19 Testing

Governor Brian Kemp announced that Georgia ranks twenty-first out of fifty-four states and territories on the current percentage of total population tested, up from forty-sixth one month ago. Among states with more than five million residents, Georgia ranks eighth out of twenty-three states.

For more information on testing sites and scheduling an appointment, visit the Georgia Department of Public Health's website at:

https://dph.georgia.gov/locations/covid-19-testing-site.

Fatality Statistics			
Average Age 73.3 years old			
Age Range	22 to 90+ years old		
Male	878		
Female	786		

References

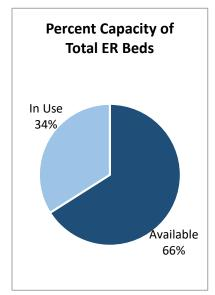
www.DoINeedaCOVID19Test.com www.dph.georgia.gov www.gema.ga.gov www.cdc.gov www.coronavirus.gov

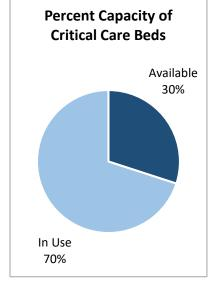
COVID-19 Hotline

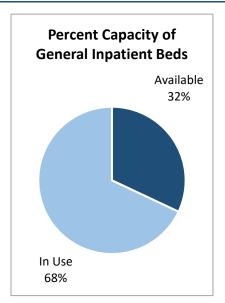
^{*}Change in cases from last report

^{***}Does not include persons under investigation for COVID-19

*** Pulled from DPH's 1:00 p.m. Status Report







Adult Ventilator Statistics			
Capacity	2,829		
In Use	862 (30%)		
Availability	1,967 (70%)		

	ER Beds		ER Beds Critical Care Beds		Beds	General Inpatient Beds			
	Сар	Use	Avail	Сар	Use	Avail	Сар	Use	Avail
Region A	133	36	97	47	27	20	464	178	286
Region B	185	35	150	156	91	65	784	517	267
Region C	210	70	140	174	88	86	815	654	161
Region D	1,007	459	548	1,222	845	377	4,816	3,285	1,531
Region E	142	42	100	70	59	11	633	452	181
Region F	304	84	220	230	200	30	1,503	1,054	449
Region G	231	89	142	182	123	59	1,291	889	402
Region H	90	16	74	40	35	5	282	178	104
Region I	142	48	94	105	88	17	777	475	302
Region J	301	104	197	204	164	40	1,014	774	240
Region K	161	34	127	152	90	62	770	482	288
Region L	107	22	85	76	50	26	481	288	193
Region M	84	25	59	60	28	32	325	211	114
Region N	251	88	163	224	175	49	1,249	949	300
TOTALS	3,348	1,152	2,196	2,942	2,063	879	15,204	10,386	4,818





Published May 20, 2020 2:00 pm

Changes are in RED

Situation Report #065

Most Impacted Counties

Counties	Cases	*Change	Fatalities
Fulton	3,801	+38	174
DeKalb	2,940	+60	87
Gwinnett	2,787	+29	115
Cobb	2,565	+98	135
Hall	2,216	+29	40
Dougherty	1,670	+3	139
Clayton	1,032	+22	38
Cherokee	753	+14	26
Henry	613	(16)	19
Richmond	497	+3	17
Habersham	464	+7	14
Muscogee	455	+11	16
Douglas	447	+8	19
Forsyth	430	+25	11
Sumter	421	+1	39
Carroll	420	+3	21
Bartow	417	+12	35
Bibb	404	(4)	18
Mitchell	393	+2	32
Chatham	386	+16	16
Lee	344	+1	23
Houston	324	+1	16
Baldwin	297	+6	14
Thomas	292	+4	30
Unknown	2,550		0

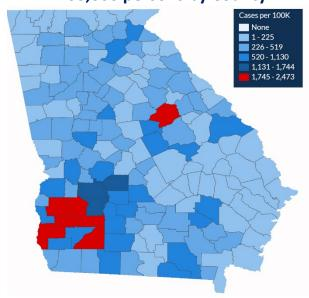
Based on patient county of residence when known

Number in red indicates increase in cases

Cumulative Cases

	Positives	Fatalities
Georgia	39,647	1,687
U.S.	1,532,974	92,149
World	4,947,929	324,776

COVID-19 Confirmed Case Rate per 100,000 persons by County



*Current Confirmed COVID-19 Hospitalizations: 959

Hot Topic

Live COVID-19 Update on 5/21 at 4:30 p.m.

Governor Brian P. Kemp, Georgia Department of Public Health Commissioner Dr. Kathleen Toomey, GEMA/HS Director Homer Bryson, Adj. Gen. of the Georgia National Guard Tom Carden, Georgia Department of Public Safety Commissioner Col. Gary Vowell, Georgia Department of Natural Resources Commissioner Mark Williams, and Georgia Department of Agriculture Commissioner Gary Black will give a briefing on COVID-19 on Thursday, May 21, at 4:30 p.m. Watch online on Governor Kemp's Facebook page or at the link below.

https://www.gpb.org/coronavirus

Fatality Statistics			
Average Age	73.3 years old		
Age Range	22 to 90+ years old		
Male	891		
Female	796		

References

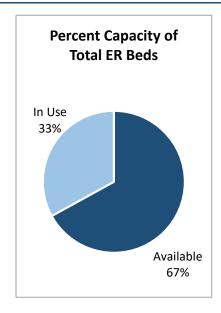
www.DolNeedaCOVID19Test.com www.dph.georgia.gov www.gema.ga.gov www.cdc.gov www.coronavirus.gov

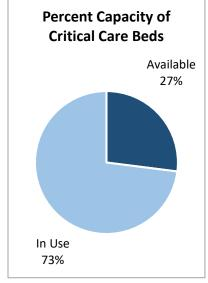
COVID-19 Hotline

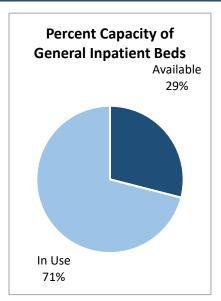
^{*}Change in cases from last report

^{***}Does not include persons under investigation for COVID-19

*** Pulled from DPH's 1:00 p.m. Status Report







Adult Ventilator Statistics			
Capacity	2,828		
In Use	874 (31%)		
Availability	1,959 (69%)		

	ER Beds		Critic	al Care E	Beds	Genera	ıl Inpatien	t Beds	
	Сар	Use	Avail	Сар	Use	Avail	Сар	Use	Avail
Region A	133	29	104	47	21	26	464	190	274
Region B	185	28	157	156	98	58	784	496	288
Region C	210	61	149	174	91	83	815	671	144
Region D	1,007	453	554	1,221	862	359	4,816	3,433	1,383
Region E	142	31	111	70	58	12	633	482	151
Region F	304	105	199	230	205	25	1,501	1,093	408
Region G	231	85	146	182	135	47	1,291	928	363
Region H	90	14	76	40	34	6	282	155	127
Region I	142	57	85	105	83	22	777	485	292
Region J	301	103	198	204	174	30	1,014	769	245
Region K	161	41	120	150	96	54	774	555	219
Region L	107	18	89	76	58	18	497	311	186
Region M	84	17	67	60	35	25	325	182	143
Region N	251	74	177	214	186	28	1,238	976	262
TOTALS	3,348	1,116	2,232	2,929	2,136	793	15,211	10,726	4,485





Published May 21, 2020 2:00 pm

Changes are in RED

Situation Report #066

Most Impacted Counties

Counties	Cases	*Change	Fatalities
Fulton	3,810	+9	182
DeKalb	3,008	+68	92
Gwinnett	2,869	+82	121
Cobb	2,601	+36	135
Hall	2,232	+16	40
Dougherty	1,719	+49	141
Clayton	1,038	+6	42
Cherokee	767	+14	28
Henry	621	+8	20
Richmond	503	+6	17
Habersham	472	+8	16
Muscogee	465	+10	17
Douglas	455	+8	20
Forsyth	440	+10	12
Carroll	432	+12	24
Sumter	427	+6	40
Bartow	419	+2	36
Bibb	413	+9	19
Chatham	401	+15	18
Mitchell	400	+7	32
Lee	344	0	23
Houston	327	+3	16
Thomas	302	+10	30
Baldwin	298	+1	14
Unknown	2,598		0

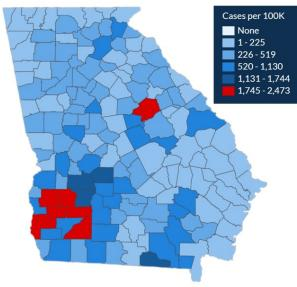
Based on patient county of residence when known *Change in cases from last report

Number in red indicates increase in cases

Cumulative Cases

	Positives	Fatalities
Georgia	40,405	1,754
U.S.	1,562,714	93,863
World	5,047,377	329,816

COVID-19 Confirmed Case Rate per 100,000 persons by County



*Current Confirmed COVID-19 Hospitalizations: 919

Hot Topic

CVS Health Opens 23 New Drive-Thru
Test Sites in Georgia as Part of Nationwide
COVID-19 Response

Governor Kemp joined CVS Health to announce the launch of new COVID-19 testing sites in Georgia. On Friday, May 22 CVS Health will open 23 new COVID-19 test sites at select CVS Pharmacy drive-thru locations across the state. The opening of additional test sites across the state and country will be announced by the end of the month. Testing will **not** take place inside any retail locations. Appointments for testing can be made by contacting your local Health Department. Read the full press release here:

https://bit.ly/2ZpynXC

Fatality Statistics			
Average Age 73.3 years old			
Age Range	22 to 90+ years old		
Male	919		
Female	835		

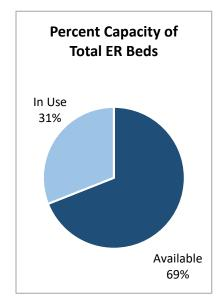
References

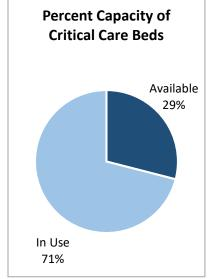
www.DoINeedaCOVID19Test.com www.dph.georgia.gov www.gema.ga.gov www.cdc.gov www.coronavirus.gov

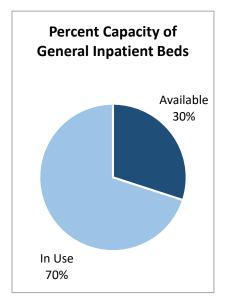
COVID-19 Hotline

^{**}Does not include persons under investigation for COVID-19

*** Pulled from DPH's 1:00 p.m. Status Report







Adult Ventilator Statistics			
Capacity	2,822		
In Use	835 (30%)		
Availability	1,981 (70%)		

		ER Beds Critical Care Beds General Inpatient Be			Critical Care Beds			t Beds	
	Сар	Use	Avail	Сар	Use	Avail	Сар	Use	Avail
Region A	133	25	108	47	27	20	464	190	274
Region B	185	15	170	156	106	50	747	446	301
Region C	210	57	153	174	94	80	815	646	169
Region D	1,007	430	577	1,211	871	340	4,826	3,393	1,433
Region E	142	31	111	70	54	16	633	484	149
Region F	304	107	197	230	185	45	1,501	1,070	431
Region G	231	62	169	182	123	59	1,291	956	335
Region H	90	15	75	40	31	9	275	134	141
Region I	142	57	85	105	90	15	777	485	292
Region J	301	86	215	204	152	52	1,014	763	251
Region K	161	28	133	150	89	61	774	543	231
Region L	107	21	86	76	53	23	497	293	204
Region M	84	20	64	60	32	28	325	208	117
Region N	251	77	174	214	173	41	1,238	958	280
TOTALS	3,348	1,031	2,317	2,919	2,080	839	15,177	10,569	4,608





Published May 22, 2020 2:40 pm

Changes are in RED

Situation Report #067

Most Impacted Counties

	•		
Counties	Cases	*Change	Fatalities
Fulton	3,899	+89	194
DeKalb	3,064	+56	98
Gwinnett	2,920	+51	120
Cobb	2,626	+25	139
Hall	2,265	+33	41
Dougherty	1,717	(2)	138
Clayton	1,052	+14	42
Cherokee	775	+8	29
Henry	625	+4	20
Richmond	524	+21	17
Muscogee	499	+34	17
Habersham	479	+7	18
Douglas	466	+11	22
Forsyth	443	+3	12
Carroll	439	+7	24
Sumter	434	+7	40
Bartow	425	+6	36
Bibb	420	+7	20
Chatham	409	+8	19
Mitchell	397	(3)	32
Lee	339	(5)	22
Houston	337	+10	16
Baldwin	312	+14	19
Thomas	307	+5	30
Unknown	2,649		2

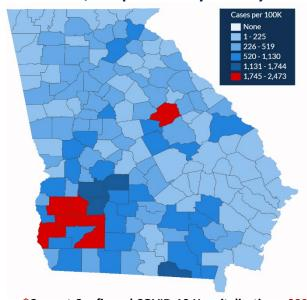
Based on patient county of residence when known *Change in cases from last report

Number in red indicates increase in cases

Cumulative Cases

	Positives	Fatalities
Georgia	41,218	1,785
U.S.	1,588,322	95,276
World	5,159,674	335,418

COVID-19 Confirmed Case Rate per 100,000 persons by County



*Current Confirmed COVID-19 Hospitalizations: 889

Hot Topic

Georgia Announces Record Low
COVID-19 Hospitalizations, Ramps Up
Nursing Home Testing

Governor Brian P. Kemp today announced Georgia has tested 59.7% of all nursing home residents, in addition to reporting a new low in COVID-19 positive patients currently hospitalized.

There are 889 Georgians currently hospitalized with COVID-19. Georgia has seen a 40% drop in this statistic since May 1, 2020.

Fatality Statistics						
Median Age 76 years old						
Age Range	17 to 90+ years old					
Male	935					
Female	850					

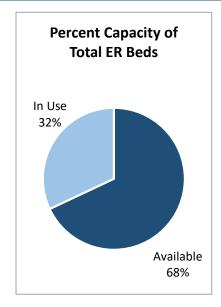
References

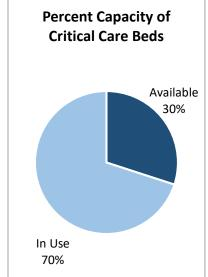
www.DolNeedaCOVID19Test.com www.dph.georgia.gov www.gema.ga.gov www.cdc.gov www.coronavirus.gov

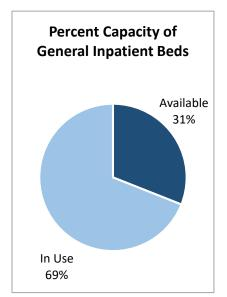
COVID-19 Hotline

^{***}Does not include persons under investigation for COVID-19

*** Pulled from DPH's 1:00 p.m. Status Report

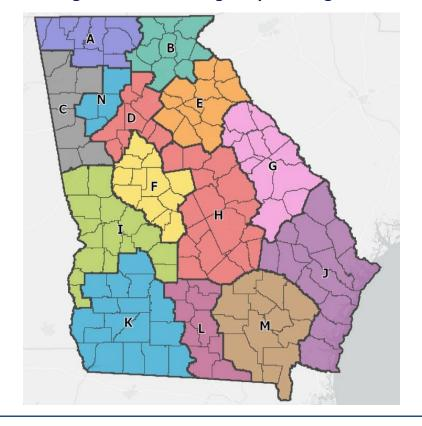






Adult Ventilator Statistics						
Capacity	2,832					
In Use	847 (30%)					
Availability	1,985 (70%)					

		ER Beds		Critical Care Beds		General Inpatient Be		t Beds	
	Сар	Use	Avail	Сар	Use	Avail	Сар	Use	Avail
Region A	133	35	98	47	25	22	464	198	266
Region B	185	49	136	156	95	61	745	452	293
Region C	210	59	151	174	97	77	815	638	177
Region D	1,007	411	596	1,216	864	352	4,806	3,318	1,488
Region E	142	47	95	70	51	19	632	460	172
Region F	304	85	219	230	189	41	1,501	1,118	383
Region G	231	57	174	182	128	54	1,291	920	371
Region H	90	18	72	40	34	6	259	135	124
Region I	142	52	90	105	84	21	777	467	310
Region J	301	81	220	204	158	46	1,014	737	277
Region K	161	38	123	150	87	63	772	514	258
Region L	107	27	80	76	50	26	497	319	178
Region M	84	23	61	60	28	32	325	209	116
Region N	251	92	159	209	166	43	1,225	935	290
TOTALS	3,348	1,074	2,274	2,919	2,056	863	15,123	10,420	4,703





Published May 23, 2020 2:00 pm

Changes are in RED

Situation Report #068

Most Impacted Counties

Counties	Cases	*Change	Fatalities
Fulton	3,972	+73	196
DeKalb	3,106	+42	102
Gwinnett	2,975	+55	121
Cobb	2,652	+26	141
Hall	2,296	+31	41
Dougherty	1,725	+8	139
Clayton	1,083	+31	43
Cherokee	798	+23	29
Henry	626	+1	19
Richmond	525	+1	18
Muscogee	521	+22	17
Habersham	486	+7	19
Douglas	480	+14	22
Forsyth	445	+2	12
Carroll	439	0	24
Sumter	439	+5	40
Bartow	435	+10	36
Chatham	433	+24	21
Bibb	432	+12	21
Mitchell	397	0	32
Lee	342	+3	22
Houston	341	+4	16
Baldwin	329	+17	19
Coweta	314	+9	7
Unknown	2,798		0

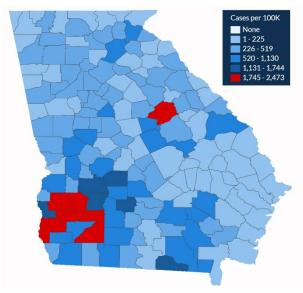
Based on patient county of residence when known *Change in cases from last report

Number in red indicates increase in cases

Cumulative Cases

	Positives	Fatalities
Georgia	42,132	1,811
U.S.	1,608,298	96,479
World	5,267,452	339,949

COVID-19 Confirmed Case Rate per 100,000 persons by County



*Current Confirmed COVID-19 Hospitalizations: 848

Hot Topic

Georgia Film, TV COVID-19 Best Practices
Available to Industry as Production
Planning Continues

Governor Kemp announced a filming "best practices" guide for Georgia that offers guidance for Georgia's thriving film and television industries to help reduce the spread of COVID-19 when productions resume in Georgia. The recommendations were developed in close cooperation with officials from studio and production companies who maintain a presence in Georgia, and they can be found online at the Georgia Film Office's website.

To view the guide, visit:

https://www.georgia.org/covid19filmguide.

Fatality Statistics						
Median Age	76 years old					
Age Range	22 to 90+ years old					
Male	943					
Female	865					
Unknown	3					

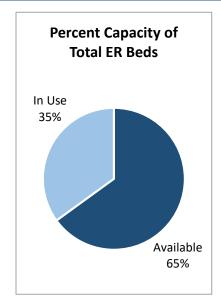
References

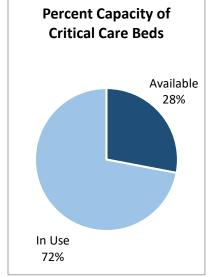
www.DoINeedaCOVID19Test.com www.dph.georgia.gov www.gema.ga.gov www.cdc.gov www.coronavirus.gov

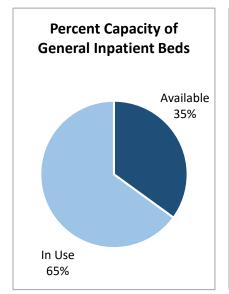
COVID-19 Hotline

^{***}Does not include persons under investigation for COVID-19

*** Pulled from DPH's 1:00 p.m. Status Report







Adult Ventilator Statistics						
Capacity	2,836					
In Use	829 (29%)					
Availability	2,007 (71%)					

		ER Beds Critical Care Beds General Inpatient Be			Critical Care Beds			t Beds	
	Сар	Use	Avail	Сар	Use	Avail	Сар	Use	Avail
Region A	133	26	107	47	29	18	464	172	292
Region B	185	112	73	147	90	57	734	413	321
Region C	210	69	141	174	102	72	815	585	230
Region D	1,007	466	541	1,207	865	342	4,815	3,179	1,636
Region E	142	38	104	70	46	24	632	415	217
Region F	304	86	218	230	204	26	1,500	1,066	434
Region G	231	50	181	182	141	41	1,291	889	402
Region H	90	16	74	40	35	5	259	142	117
Region I	142	51	91	105	84	21	777	462	315
Region J	301	71	230	204	162	42	1,014	686	328
Region K	161	34	127	150	90	60	772	469	303
Region L	107	20	87	76	48	28	497	304	193
Region M	84	21	63	60	27	33	325	174	151
Region N	251	99	152	213	178	35	1,201	902	299
TOTALS	3,348	1,159	2,189	2,905	2,101	804	15,096	9,858	5,238





Published May 24, 2020 1:51 pm

Changes are in RED

Situation Report #069

Most Impacted Counties

Counties	Cases	*Change	Fatalities
Fulton	4,004	+32	196
DeKalb	3,165	+59	102
Gwinnett	3,039	+64	122
Cobb	2,696	+44	142
Hall	2,322	+26	41
Dougherty	1,727	+2	139
Clayton	1,119	+36	43
Cherokee	808	+10	29
Henry	632	+6	19
Muscogee	549	+28	17
Richmond	526	+1	18
Douglas	490	+10	22
Habersham	489	+3	19
Forsyth	447	+2	12
Bartow	445	+10	36
Chatham	445	+12	21
Carroll	444	+5	24
Sumter	444	+5	40
Bibb	433	+1	24
Mitchell	399	+2	32
Lee	343	+1	22
Houston	342	+1	16
Baldwin	331	+2	24
Coweta	325	+11	8
Unknown	2,844		0

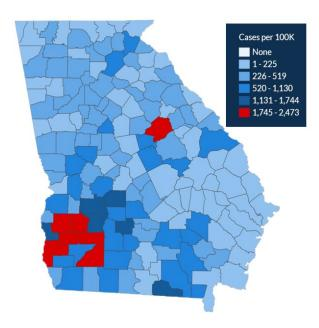
Based on patient county of residence when known *Change in cases from last report

Number in red indicates increase in cases

Cumulative Cases

	Positives	Fatalities
Georgia	42,838	1,824
U.S.	1,626,270	97,150
World	5,354,539	342,695

COVID-19 Confirmed Case Rate per 100,000 persons by County



^{*}Current Confirmed COVID-19 Hospitalizations: 848

Hot Topic

Georgia Film, TV COVID-19 Best Practices Available to Industry as Production Planning Continues

Governor Kemp announced a filming "best practices" guide for Georgia that offers guidance for Georgia's thriving film and television industries to help reduce the spread of COVID-19 when productions resume in Georgia. The recommendations were developed in close cooperation with officials from studio and production companies who maintain a presence in Georgia, and they can be found online at the Georgia Film Office's website.

To view the guide, visit:

https://www.georgia.org/covid19filmguide.

Fatality Statistics				
Average Age	73.6 years old			
Age Range	17 to 90+ years old			
Male	956			
Female	865			
Unknown	3			

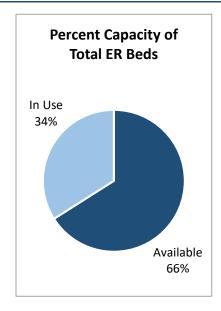
References

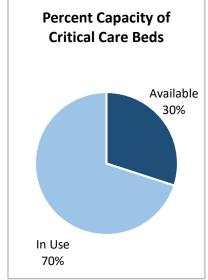
www.DolNeedaCOVID19Test.com www.dph.georgia.gov www.gema.ga.gov www.cdc.gov www.coronavirus.gov

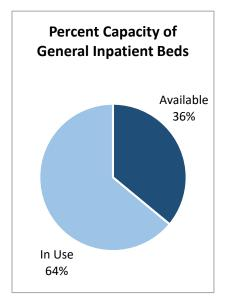
COVID-19 Hotline

^{**}Does not include persons under investigation for COVID-19

*** Pulled from DPH's 1:00 p.m. Status Report








Adult Ventilator Statistics				
Capacity	2,829			
In Use	867 (31%)			
Availability	1,962 (69%)			

	ER Beds		Critic	al Care E	Beds	Genera	l Inpatien	t Beds	
	Сар	Use	Avail	Сар	Use	Avail	Сар	Use	Avail
Region A	133	29	104	47	29	18	464	183	281
Region B	185	114	71	147	92	55	734	415	319
Region C	210	54	156	174	86	88	815	590	225
Region D	1,007	392	615	1,207	839	368	4,814	3,058	1,756
Region E	142	58	84	70	49	21	632	415	217
Region F	304	82	222	230	201	29	1,500	1,050	450
Region G	231	83	148	182	108	74	1,291	924	367
Region H	90	19	71	40	32	8	264	129	135
Region I	142	56	86	105	81	24	777	457	320
Region J	301	89	212	204	166	38	1,014	689	325
Region K	161	31	130	150	88	62	772	467	305
Region L	107	18	89	76	47	29	497	288	209
Region M	84	15	69	60	32	28	325	179	146
Region N	251	93	158	213	171	42	1,238	841	397
TOTALS	3,348	1,133	2,215	2,905	2,021	884	15,137	9,685	5,452





Published May 25, 2020 1:47 pm

Changes are in RED

Situation Report #070

Most Impacted Counties

Counties	Cases	*Change	Fatalities
Fulton	4,065	+61	196
DeKalb	3,275	+110	102
Gwinnett	3,116	+77	121
Cobb	2,739	+43	142
Hall	2,319	-3	41
Dougherty	1,727	0	139
Clayton	1,131	+12	43
Cherokee	827	+19	29
Henry	640	+8	19
Muscogee	561	+12	17
Richmond	529	+3	18
Douglas	502	+12	22
Habersham	500	+11	19
Forsyth	476	+29	12
Carroll	455	+11	24
Sumter	449	+5	40
Chatham	448	+3	21
Bartow	443	-2	36
Bibb	435	+2	24
Mitchell	399	0	32
Lee	352	+9	22
Houston	351	+9	16
Coweta	348	+23	8
Baldwin	330	-1	25
Unknown	2,607		0

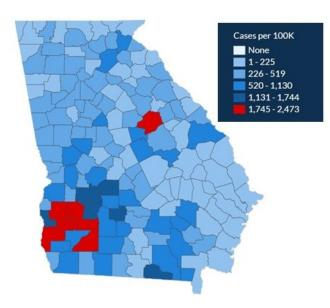
Based on patient county of residence when known *Change in cases from last report

Number in red indicates increase in cases

Cumulative Cases

	Positives	Fatalities
Georgia	43,344	1,830
U.S.	1,647,741	97,811
World	5,449,135	345,721

COVID-19 Confirmed Case Rate per 100,000 persons by County



*Current Confirmed COVID-19 Hospitalizations: 892

***Does not include persons under investigation for COVID-19

*** Pulled from DPH's 1:00 p.m. Status Report

Hot Topic

Georgia Film, TV COVID-19 Best Practices
Available to Industry as Production
Planning Continues

Governor Kemp announced a filming "best practices" guide for Georgia that offers guidance for Georgia's thriving film and television industries to help reduce the spread of COVID-19 when productions resume in Georgia. The recommendations were developed in close cooperation with officials from studio and production companies who maintain a presence in Georgia, and they can be found online at the Georgia Film Office's website.

To view the guide, visit:

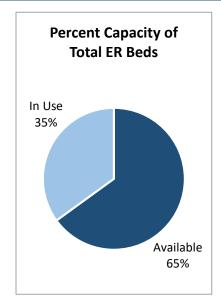
https://www.georgia.org/covid19filmguide.

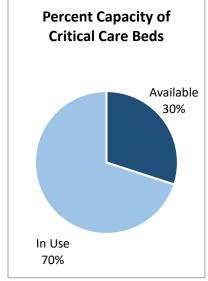
Fatality Statistics				
Average Age	73.6 years old			
Age Range	17 to 90+ years old			
Male	958			
Female	867			
Unknown 5				

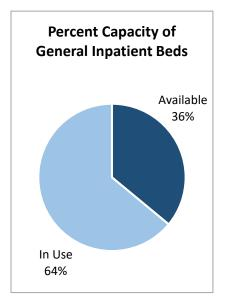
References

www.DoINeedaCOVID19Test.com www.dph.georgia.gov www.gema.ga.gov www.cdc.gov www.coronavirus.gov

COVID-19 Hotline








Adult Ventilator Statistics				
Capacity	2,827			
In Use	870 (31%)			
Availability	1,957 (69%)			

	ER Beds		Critic	al Care E	Beds	Genera	l Inpatien	t Beds	
	Сар	Use	Avail	Сар	Use	Avail	Сар	Use	Avail
Region A	133	34	99	47	26	21	464	169	295
Region B	185	25	160	155	97	58	744	446	298
Region C	210	65	145	174	83	91	815	589	226
Region D	1,007	451	556	1,206	828	378	4,817	3,014	1,803
Region E	142	57	85	70	58	12	632	433	199
Region F	304	84	220	230	203	27	1,500	1,083	417
Region G	231	87	144	182	124	58	1,291	917	374
Region H	90	24	66	40	30	10	272	139	133
Region I	142	55	87	105	82	23	777	445	332
Region J	301	89	212	204	165	39	1,014	692	322
Region K	161	33	128	150	94	56	772	479	293
Region L	107	16	91	76	52	24	497	299	198
Region M	84	21	63	60	33	27	325	193	132
Region N	251	122	129	213	167	46	1,238	868	368
TOTALS	3,348	1,163	2,185	2,912	2,042	870	15,156	9,766	5,390





Published May 26, 2020 2:00 pm

Changes are in RED

Situation Report #071

Most Impacted Counties

	•		
Counties	Cases	*Change	Fatalities
Fulton	4,116	+51	202
DeKalb	3,329	+54	106
Gwinnett	3,226	+110	124
Cobb	2,835	+96	148
Hall	2,344	+25	41
Dougherty	1,732	+5	142
Clayton	1,168	+37	43
Cherokee	837	+10	29
Henry	653	+13	20
Muscogee	568	+7	17
Richmond	543	+14	19
Douglas	507	+5	23
Habersham	504	+4	19
Carroll	480	+25	24
Forsyth	480	+4	12
Chatham	464	+16	22
Sumter	450	+1	41
Bartow	444	+1	38
Bibb	435	0	24
Mitchell	402	+3	32
Coweta	380	+32	8
Colquitt	362	+60	14
Lee	357	+5	22
Houston	354	+3	16
Unknown	2,190		1

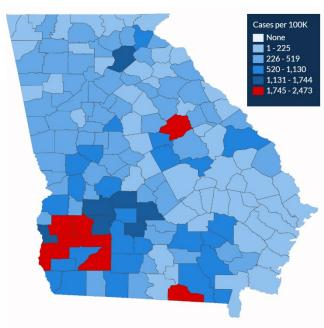
Based on patient county of residence when known *Change in cases from last report

Number in red indicates increase in cases

Cumulative Cases

	Positives	Fatalities
Georgia	43,730	1,871
U.S.	1,669,040	98,426
World	5,543,439	347,836

COVID-19 Confirmed Case Rate per 100,000 persons by County



*Current Confirmed COVID-19 Hospitalizations: 854

Hot Topic

Governor Kemp Joins Navicent Health for Remarks Prior to Virtual Tour

Governor Brian P. Kemp will give remarks at 9:45 a.m., Wednesday, May 27, 2020 at the Navicent Health Medical Center in Macon. A virtual tour of the Temporary Medical Unit at the facility will take place immediately afterward. You can watch live on Navicent Health's Facebook page at the link below.

https://www.facebook.com/navicenthealth/

Fatality Statistics				
Average Age	73.6 years old			
Age Range	17 to 90+ years old			
Male	979			
Female	890			
Unknown	2			

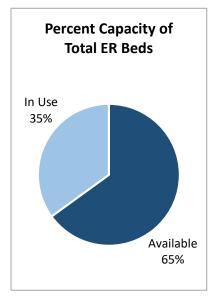
References

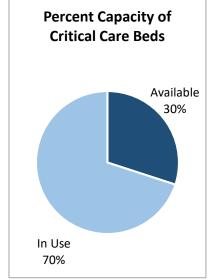
www.DoINeedaCOVID19Test.com www.dph.georgia.gov www.gema.ga.gov www.cdc.gov www.coronavirus.gov

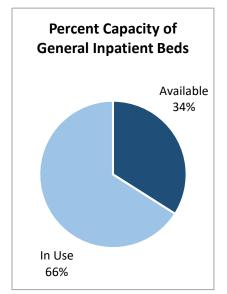
COVID-19 Hotline (844) 442-2681

^{***}Does not include persons under investigation for COVID-19

*** Pulled from DPH's 1:00 p.m. Status Report







Adult Ventilator Statistics						
Capacity	2,830					
In Use	837 (30%)					
Availability	1,993 (70%)					

	ER Beds			Critic	Critical Care Beds			General Inpatient Beds		
	Сар	Use	Avail	Сар	Use	Avail	Сар	Use	Avail	
Region A	133	25	108	47	31	16	464	206	258	
Region B	185	26	159	156	96	60	746	479	267	
Region C	210	63	147	174	97	77	815	626	189	
Region D	1,007	455	552	1,197	808	389	4,819	3,048	1,771	
Region E	142	55	87	70	55	15	632	450	182	
Region F	304	92	212	230	199	31	1,500	1,095	405	
Region G	231	80	151	182	123	59	1,291	870	421	
Region H	90	17	73	40	31	9	272	142	130	
Region I	142	53	89	105	75	30	777	458	319	
Region J	301	99	202	204	165	39	1,014	702	312	
Region K	161	49	112	162	100	62	776	491	285	
Region L	107	23	84	76	48	28	497	302	195	
Region M	84	30	54	60	32	28	325	205	120	
Region N	251	92	159	208	172	36	1,242	882	360	
TOTALS	3,348	1,159	2,189	2,911	2,032	879	15,170	9,956	5,214	





Published May 27, 2020 1:58 pm

Changes are in RED

Situation Report #072

Most Impacted Counties

	•		
Counties	Cases	*Change	Fatalities
Fulton	4,275	+159	210
DeKalb	3,512	+183	110
Gwinnett	3,416	+190	125
Cobb	2,875	+40	151
Hall	2,401	+57	42
Dougherty	1,778	+46	143
Clayton	1,185	+17	44
Cherokee	858	+21	31
Henry	659	+6	21
Muscogee	577	+9	17
Richmond	561	+18	19
Douglas	518	+11	24
Carroll	510	+30	24
Habersham	509	+5	19
Forsyth	495	+15	13
Chatham	473	+9	23
Sumter	459	+9	41
Bartow	455	+11	38
Bibb	439	+4	24
Colquitt	421	+59	14
Mitchell	406	+4	32
Coweta	391	+11	8
Lee	363	+6	23
Houston	358	+4	16
Unknown	1,591		0

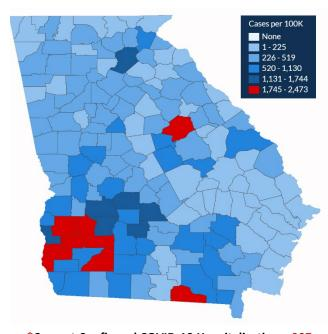
Based on patient county of residence when known *Change in cases from last report

Number in red indicates increase in cases

Cumulative Cases

	Positives	Fatalities
Georgia	44,421	1,907
U.S.	1,689,145	99,264
World	5,635,943	352,674

COVID-19 Confirmed Case Rate per 100,000 persons by County



*Current Confirmed COVID-19 Hospitalizations: 907

***Does not include persons under investigation for COVID-19

*** Pulled from DPH's 1:00 p.m. Status Report

Hot Topic

Fulton County Expands Covid-19 Testing Through "Test & Vote" At Three Early Voting Sites

As part of ongoing efforts to make COVID-19 testing more convenient for residents, Fulton County is launching "Test & Vote" with FREE walk-up COVID-19 testing.

The "Test & Vote" sites will be open daily through Friday, May 29, from 10 a.m. to 4 p.m. No appointment is needed. COVID-19 testing is now available to any resident, regardless of symptoms or risk factors

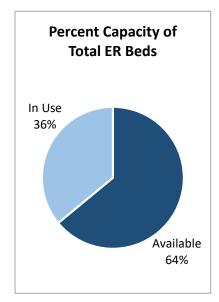
All free testing sites within Fulton County can be found at www.fultoncountyga.gov/covid19testing.

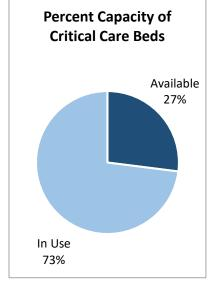
Fatality Statistics					
Average Age 73.6 years old					
Age Range	17 to 90+ years old				
Male	997				
Female	908				
Unknown	2				

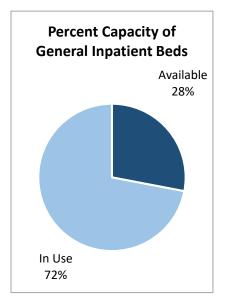
References

www.DolNeedaCOVID19Test.com www.dph.georgia.gov www.gema.ga.gov www.cdc.gov www.coronavirus.gov

COVID-19 Hotline







Adult Ventilator Statistics						
Capacity	2,832					
In Use	866 (31%)					
Availability	1,966 (69%)					

	ER Beds			Critic	Critical Care Beds			General Inpatient Beds		
	Сар	Use	Avail	Сар	Use	Avail	Сар	Use	Avail	
Region A	133	35	98	47	33	14	464	222	242	
Region B	185	24	161	156	94	62	750	533	217	
Region C	210	64	146	174	101	73	815	692	123	
Region D	1,007	504	503	1,195	863	332	4,815	3,359	1,456	
Region E	142	31	111	70	60	10	631	459	172	
Region F	304	99	205	230	191	39	1,497	1,153	344	
Region G	231	97	134	182	131	51	1,291	930	361	
Region H	90	17	73	40	28	12	272	163	109	
Region I	142	49	93	105	81	24	777	501	276	
Region J	301	94	207	204	176	28	1,014	759	255	
Region K	161	41	120	162	97	65	776	522	254	
Region L	107	26	81	76	50	26	497	350	147	
Region M	84	25	59	60	34	26	325	213	112	
Region N	251	83	168	208	175	33	1,226	986	240	
TOTALS	3,348	1,189	2,159	2,909	2,114	795	15,150	10,842	4,308	





Published May 28, 2020 2:05 pm

Changes are in RED

Situation Report #073

Most Impacted Counties

Counties Cases *Change Fatalities Fulton 4,325 50 219 DeKalb 3,604 92 113 Gwinnett 3,549 133 126 Cobb 2,924 49 164 Hall 2,441 40 45 Dougherty 1,778 0 143 Clayton 1,199 14 46 Cherokee 860 2 32 Henry 668 9 22 Muscogee 588 11 17 Richmond 574 13 23 Douglas 522 4 24 Habersham 513 4 20 Carroll 511 1 24 Forsyth 502 7 13 Chatham 476 3 24 Sumter 460 1 41 Bartow 459 4 38 Colqui				
DeKalb 3,604 92 113 Gwinnett 3,549 133 126 Cobb 2,924 49 164 Hall 2,441 40 45 Dougherty 1,778 0 143 Clayton 1,199 14 46 Cherokee 860 2 32 Henry 668 9 22 Muscogee 588 11 17 Richmond 574 13 23 Douglas 522 4 24 Habersham 513 4 20 Carroll 511 1 24 Forsyth 502 7 13 Chatham 476 3 24 Sumter 460 1 41 Bartow 459 4 38 Colquitt 448 27 14 Bibb 444 5 25	Counties	Cases	*Change	Fatalities
Gwinnett 3,549 133 126 Cobb 2,924 49 164 Hall 2,441 40 45 Dougherty 1,778 0 143 Clayton 1,199 14 46 Cherokee 860 2 32 Henry 668 9 22 Muscogee 588 11 17 Richmond 574 13 23 Douglas 522 4 24 Habersham 513 4 20 Carroll 511 1 24 Forsyth 502 7 13 Chatham 476 3 24 Sumter 460 1 41 Bartow 459 4 38 Colquitt 448 27 14 Bibb 444 5 25	Fulton	4,325	50	219
Cobb 2,924 49 164 Hall 2,441 40 45 Dougherty 1,778 0 143 Clayton 1,199 14 46 Cherokee 860 2 32 Henry 668 9 22 Muscogee 588 11 17 Richmond 574 13 23 Douglas 522 4 24 Habersham 513 4 20 Carroll 511 1 24 Forsyth 502 7 13 Chatham 476 3 24 Sumter 460 1 41 Bartow 459 4 38 Colquitt 448 27 14 Bibb 444 5 25	DeKalb	3,604	92	113
Hall 2,441 40 45 Dougherty 1,778 0 143 Clayton 1,199 14 46 Cherokee 860 2 32 Henry 668 9 22 Muscogee 588 11 17 Richmond 574 13 23 Douglas 522 4 24 Habersham 513 4 20 Carroll 511 1 24 Forsyth 502 7 13 Chatham 476 3 24 Sumter 460 1 41 Bartow 459 4 38 Colquitt 448 27 14 Bibb 444 5 25	Gwinnett	3,549	133	126
Dougherty 1,778 0 143 Clayton 1,199 14 46 Cherokee 860 2 32 Henry 668 9 22 Muscogee 588 11 17 Richmond 574 13 23 Douglas 522 4 24 Habersham 513 4 20 Carroll 511 1 24 Forsyth 502 7 13 Chatham 476 3 24 Sumter 460 1 41 Bartow 459 4 38 Colquitt 448 27 14 Bibb 444 5 25	Cobb	2,924	49	164
Clayton 1,199 14 46 Cherokee 860 2 32 Henry 668 9 22 Muscogee 588 11 17 Richmond 574 13 23 Douglas 522 4 24 Habersham 513 4 20 Carroll 511 1 24 Forsyth 502 7 13 Chatham 476 3 24 Sumter 460 1 41 Bartow 459 4 38 Colquitt 448 27 14 Bibb 444 5 25	Hall	2,441	40	45
Cherokee 860 2 32 Henry 668 9 22 Muscogee 588 11 17 Richmond 574 13 23 Douglas 522 4 24 Habersham 513 4 20 Carroll 511 1 24 Forsyth 502 7 13 Chatham 476 3 24 Sumter 460 1 41 Bartow 459 4 38 Colquitt 448 27 14 Bibb 444 5 25	Dougherty	1,778	0	143
Henry 668 9 22 Muscogee 588 11 17 Richmond 574 13 23 Douglas 522 4 24 Habersham 513 4 20 Carroll 511 1 24 Forsyth 502 7 13 Chatham 476 3 24 Sumter 460 1 41 Bartow 459 4 38 Colquitt 448 27 14 Bibb 444 5 25	Clayton	1,199	14	46
Muscogee 588 11 17 Richmond 574 13 23 Douglas 522 4 24 Habersham 513 4 20 Carroll 511 1 24 Forsyth 502 7 13 Chatham 476 3 24 Sumter 460 1 41 Bartow 459 4 38 Colquitt 448 27 14 Bibb 444 5 25	Cherokee	860	2	32
Richmond 574 13 23 Douglas 522 4 24 Habersham 513 4 20 Carroll 511 1 24 Forsyth 502 7 13 Chatham 476 3 24 Sumter 460 1 41 Bartow 459 4 38 Colquitt 448 27 14 Bibb 444 5 25	Henry	668	9	22
Douglas 522 4 24 Habersham 513 4 20 Carroll 511 1 24 Forsyth 502 7 13 Chatham 476 3 24 Sumter 460 1 41 Bartow 459 4 38 Colquitt 448 27 14 Bibb 444 5 25	Muscogee	588	11	17
Habersham 513 4 20 Carroll 511 1 24 Forsyth 502 7 13 Chatham 476 3 24 Sumter 460 1 41 Bartow 459 4 38 Colquitt 448 27 14 Bibb 444 5 25	Richmond	574	13	23
Carroll 511 1 24 Forsyth 502 7 13 Chatham 476 3 24 Sumter 460 1 41 Bartow 459 4 38 Colquitt 448 27 14 Bibb 444 5 25	Douglas	522	4	24
Forsyth 502 7 13 Chatham 476 3 24 Sumter 460 1 41 Bartow 459 4 38 Colquitt 448 27 14 Bibb 444 5 25	Habersham	513	4	20
Chatham 476 3 24 Sumter 460 1 41 Bartow 459 4 38 Colquitt 448 27 14 Bibb 444 5 25	Carroll	511	1	24
Sumter 460 1 41 Bartow 459 4 38 Colquitt 448 27 14 Bibb 444 5 25	Forsyth	502	7	13
Bartow 459 4 38 Colquitt 448 27 14 Bibb 444 5 25	Chatham	476	3	24
Colquitt 448 27 14 Bibb 444 5 25	Sumter	460	1	41
Bibb 444 5 25	Bartow	459	4	38
	Colquitt	448	27	14
Mitchell 410 4 32	Bibb	444	5	25
	Mitchell	410	4	32
Coweta 398 7 8	Coweta	398	7	8
Lee 363 0 23	Lee	363	0	23
Houston 362 4 16	Houston	362	4	16
Unknown 1,497 0	Unknown	1,497		0

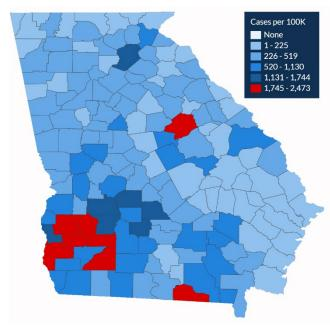
Based on patient county of residence when known *Change in cases from last report

Number in red indicates increase in cases

Cumulative Cases

	Positives	Fatalities
Georgia	45,070	1,962
U.S.	1,708,726	100,871
World	5,925,063	357,533

COVID-19 Confirmed Case Rate per 100,000 persons by County



*Current Confirmed COVID-19 Hospitalizations: 902

Hot Topic

Gov. Kemp, DPH, GEMA/HS, and Georgia Guard to Give Update on COVID-19

Governor Brian P. Kemp, Georgia Department of Public Health Commissioner Dr. Kathleen Toomey, Georgia Emergency Management and Homeland Security Agency Director Homer Bryson and Georgia National Guard Adjutant General Tom Carden will give a briefing on COVID-19 on Thursday, May 28, at 4 p.m. Watch online on Governor Kemp's Facebook page or at the link below.

https://www.gpb.org/coronavirus

Fatality Statistics						
Average Age	73.6 years old					
Age Range	17 to 90+ years old					
Male	1020					
Female	940					
Unknown	2					

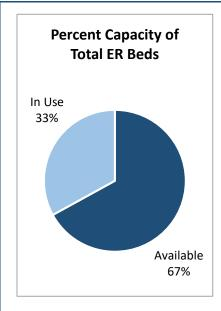
References

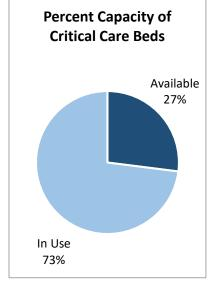
www.DoINeedaCOVID19Test.com www.dph.georgia.gov www.gema.ga.gov www.cdc.gov www.coronavirus.gov

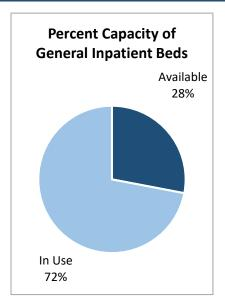
COVID-19 Hotline

^{***}Does not include persons under investigation for COVID-19

*** Pulled from DPH's 1:00 p.m. Status Report







Adult Ventilator Statistics						
Capacity	2,833					
In Use	894 (32%)					
Availability	1,939 (68%)					

	ER Beds			Critic	Critical Care Beds			General Inpatient Beds		
	Сар	Use	Avail	Сар	Use	Avail	Сар	Use	Avail	
Region A	133	30	103	47	30	17	464	220	244	
Region B	185	34	151	156	89	67	721	574	147	
Region C	210	54	156	174	104	70	815	698	117	
Region D	1,007	458	549	1,196	873	323	4,833	3,404	1,429	
Region E	142	40	102	70	58	12	614	441	173	
Region F	304	87	217	230	186	44	1,496	1,164	332	
Region G	231	92	139	182	144	38	1,291	973	318	
Region H	90	12	78	40	28	12	270	147	123	
Region I	142	51	91	105	83	22	777	504	273	
Region J	301	103	198	204	178	26	1,014	758	256	
Region K	161	26	135	162	91	71	158	496	262	
Region L	107	26	81	76	56	20	497	329	168	
Region M	84	26	58	60	30	30	325	239	86	
Region N	251	71	180	214	168	46	1,236	1,002	234	
TOTALS	3,348	1,110	2,238	2,916	2,118	798	15,111	10,949	4,162	





Published May 29, 2020 2:07 pm

Changes are in RED

Situation Report #074

Most Impacted Counties

	•			
Counties	Cases	*Change	Fatalities	
Fulton	4,425	100	224	
Gwinnett	3,681	132	126	
DeKalb	3,662	58	112	
Cobb	2,971	47	168	
Hall	2,459	18	46	
Dougherty	1,762	-16	144	
Clayton	1,208	9	45	
Cherokee	880	20	32	
Henry	681	13	22	
Muscogee	594	6	17	
Richmond	579	5	22	
Douglas	537	15	24	
Carroll	519	8	25	
Habersham	518	5	20	
Forsyth	510	8	12	
Chatham	476	0	24	
Bartow	470	11	38	
Sumter	469	9	42	
Colquitt	450	2	14	
Bibb	449	5	25	
Coweta	410	12	8	
Mitchell	407	-3	32	
Houston	364	2	16	
Lee	361	-2	22	
Unknown	1,274		0	

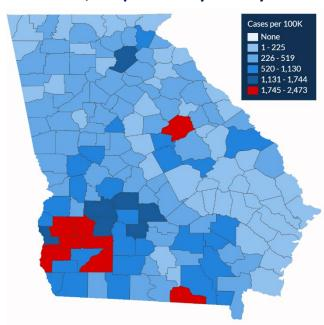
Based on patient county of residence when known *Change in cases from last report

Number in red indicates increase in cases

Cumulative Cases

	Positives	Fatalities			
Georgia	45,670	1,974			
U.S.	1,731,035	102,201			
World	5,871,347	362,238			

COVID-19 Confirmed Case Rate per 100,000 persons by County



*Current Confirmed COVID-19 Hospitalizations: 891

Hot Topic

Vaccines for Your Children

As communities reopen, it's essential for parents and doctors to work together to make sure children continue to be protected from deadly vaccine-preventable diseases.

On-time vaccination throughout childhood is vital because it helps provide immunity before children are exposed to potentially life-threatening diseases. Vaccines are tested to ensure that they are safe and effective for children to receive at the recommended ages.

Learn more at: https://bit.ly/2h9y4M7

Fatality Statistics				
Average Age 73.6 years old				
Age Range	17 to 90+ years old			
Male	1027			
Female	946			
Unknown	1			

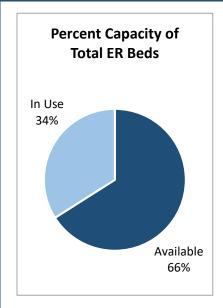
References

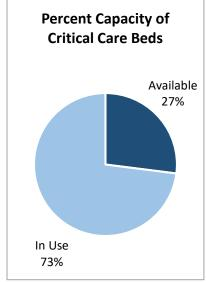
www.DoINeedaCOVID19Test.com www.dph.georgia.gov www.gema.ga.gov www.cdc.gov www.coronavirus.gov

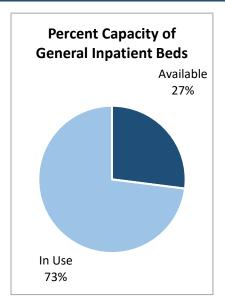
COVID-19 Hotline

^{***}Does not include persons under investigation for COVID-19

*** Pulled from DPH's 1:00 p.m. Status Report







Adult Ventilator Statistics				
Capacity 2,833				
In Use	886 (31%)			
Availability	1,947 (69%)			

	ER Beds		Critic	Critical Care Beds		General Inpatient Beds			
	Сар	Use	Avail	Сар	Use	Avail	Сар	Use	Avail
Region A	133	22	111	47	27	20	464	209	255
Region B	185	55	130	156	94	62	729	535	194
Region C	210	66	144	174	107	67	815	690	125
Region D	1,007	468	539	1,196	858	338	4,841	3,490	1,351
Region E	142	39	103	70	59	11	633	465	168
Region F	304	102	202	230	190	40	1,495	1,190	305
Region G	231	76	155	182	138	44	1,291	961	330
Region H	90	17	73	40	33	7	269	148	121
Region I	142	49	93	105	85	20	777	504	273
Region J	301	94	207	204	180	24	1,014	750	264
Region K	161	36	125	162	90	72	776	499	277
Region L	107	31	76	76	54	22	497	363	134
Region M	84	24	60	60	32	28	325	232	93
Region N	251	70	181	211	174	37	1,218	1,000	218
TOTALS	3,348	1,149	2,199	2,913	2,121	792	15,144	11,036	4,108

